
Valdosta State University®



2003 Book

Institutional Research & Policy Analysis

VALDOSTA STATE UNIVERSITY

2003 FACT BOOK

Office of Institutional Research and Policy Analysis Ruth Salter, Interim Director Linda Gooden, Research Associate Verna Harvey, Research Associate Angela Henderson, Research Assistant/Administrative Coordinator

> Valdosta State University Valdosta, Georgia 31698 November 2003

A Unit of the University System of Georgia

MISSION STATEMENT

Since 1913, Valdosta State University has been a major provider of educational services for South Georgia. The beauty and consistency of its Spanish Mission style of architecture are indicative of its dedication to serving the region's heritage while developing programs and services to enhance its future.

Within the context of the University System's mission and vision, Valdosta State University possesses the core characteristics of a regional university.

The core characteristics include:

* a commitment to excellence and responsiveness within a scope of influence defined by the needs of a specific region of the state and by particularly outstanding programs or distinctive characteristics that have a magnet effect even beyond the region;

* a campus-wide commitment to a technologically enhanced learning community that promotes student success, sustains instructional excellence, serves a diverse and well-prepared student body, offers academic assistance, and provides learning enrichment for all students;

* a range of disciplinary and interdisciplinary academic programming at the baccalaureate and master's levels, as well as a range of professional programs at the baccalaureate and post-baccalaureate levels, including a limited number of professionally oriented doctoral-level programs;

* a commitment to public service, continuing education, technical assistance, and economic development activities that addresses the needs, improves the quality of life, and raises the educational level within the university's scope of influence;

* a commitment to scholarly and creative work to enhance instructional effectiveness and to encourage faculty scholarly pursuits and a commitment to research in selected areas of institutional strength and focused on regional need.

As a regional university in South Georgia, Valdosta State cooperates with other University System institutions to ensure that the region receives the services it needs. To expand its programmatic outreach, it develops and offers programs by distance learning and at off-campus locations throughout the region. It will continue to exercise a leadership role in meeting the needs of the region, particularly in providing access to professionally oriented doctoral programs, primarily in education, and to applied research.

VSU prides itself on offering nationally accredited programs in Art, Business, Music, Nursing, Sports Medicine, Speech-Language Pathology, School Psychology, Theatre, Public Administration, Social Work, and Teacher Education which have a magnet effect beyond the institution's primary setting. In its academic credit programming, VSU will place a priority on developing existing programs that aid the educational, economic, cultural, and social advancement of its region and new programs in health-related professions and public administration. The programs will continue to be supported by strong preparatory courses and majors in the humanities, sciences, and social studies. VSU also remains committed to pre-professional programs preparing its undergraduate students for medical, legal, technical, and other professional study.

In its service to students, VSU concentrates on those from the region including a large number of older, non-traditional students who live and work off campus and many who transfer from other institutions. To serve its region and to attain maximum educational benefits, the university promotes an atmosphere which attracts a diversified student body, of which a representative proportion will be minority students.

VSU promotes a successful learning experience by maintaining services for minority, disabled, veteran, international, and other students with special needs. To aid in developing the whole student, it provides counseling, health services, academic advising, special assistance, honors programs, international programs, career planning, and many co-curricular activities.


VSU is committed to providing life-long learning and to the economic and cultural development of its region. It offers various non-credit programs and services through the South Georgia Institute, ArtSouth, the Valdosta Symphony Orchestra, the Music Society, and other organizations. Community relations are enhanced through alumni services and VSU-TV and Radio. Community service and technical assistance are offered by faculty and staff in a variety of forms.

Research, scholarship, and creative endeavors exist primarily to meet the regional needs of schools, businesses, and other organizations and to promote faculty development and instructional improvement.

VSU aspires to improve continuously the quality and effectiveness of its programs, scholarship, and student services. Assessment of programs, the raising of standards, and the refinement of learning technologies will improve the university. To aid in obtaining this objective, institutional research and planning, external funding, and collaborative relationships with other institutions will be promoted. To a great extent, VSU will continue to develop as a regional university serving its South Georgia constituency by implementing programs that meet student needs and providing the maximum opportunity for faculty development.

Source: Valdosta State University Web Page; Approved by the Institutional Planning Committee-November 18, 1999; Approved by the Faculty Senate-February 17, 2000; The revision was approved February 2002.

Office of the President



Presidents at Valdosta State University

1913 - 1933 Richard Holmes Powell

1933 - 1935 Jere Madison Pound

1935 - 1948 Frank Robertson Reade

1948 - 1966 James Ralph Thaxton

1966 - 1978 Sidney Walter Martin

1978 - 2001 Hugh Coleman Bailey

2002 - Present Ronald Michael Zaccari

Ronald M. Zaccari is the president of Valdosta State University, in Valdosta, Georgia. Zaccari became Valdosta State University's seventh president on January 7, 2002, following five years as president of West Liberty State College, in West Liberty, West Virginia.

Since his arrival, Zaccari has worked to establish a strategic plan for Valdosta State University, one that provides clear direction and defined goals for future growth. This year he is working with campus and community leaders to develop a new physical master plan for the campus. This master plan will reflect the University's overall strategic goals, address the changing profiles of the campus, and design new buildings, use of space, landscape, walkways, traffic patterns, and parking.

President Zaccari is actively involved in productive partnerships with the city and county, public school systems, medical community, Chamber of Commerce, and many other local and regional organizations that are committed to enhancing the educational, cultural, and economic development of this region. He is an active participant in the newly formed Partnership for Metropolitan Development. This group will serve as the catalyst for creative thinking to promote a strategic vision for our geographic region and build partnerships to enhance economic development.

Prior to his first presidential appointment at West Liberty State College, Zaccari was provost and vice president for academic affairs at Southeastern Louisiana University in Hammond, Louisiana, an institution of approximately 13,000 students. Zaccari has held art professorships at Edinboro State College and the University of Colorado. He holds a bachelor's degree from the State University at Slippery Rock, a master's degree in education from the University of Pittsburgh, and a doctorate from Pennsylvania State University.

President Zaccari and his wife, Nancy, have two sons, Rahn and Rick.

Source: VSU Office of the President web page

Preface and Acknowledgments

This Valdosta State University Fact Book for 2003 provides a diversity of reliable data and information about the university, its students, faculty, programs, and other aspects of operation. The information is not only interesting from a historical perspective, but the real value is the extent to which it is **used** to improve university programs and services.

This is the sixteenth edition of the Valdosta State University Fact Book, and each year we have made changes and improvements. The information has been structured so that it can be used by faculty and administrators for assessment and planning. The amount of information in the Fact Book has increased each year and different approaches have been used to display the changes in the institutional characteristics. An on-line version of the Fact Book is accessible via the VSU World Wide Web page.

To increase the usefulness and the content of future issues of the VSU Fact Book, an evaluation form is located at the back of the book. Additionally, if you have any thoughts or suggestions for the on-line fact book, please write them in the comments section. Faculty and administrators are strongly encouraged to complete and return the form to the Office of Institutional Research and Policy Analysis.

Our appreciation is extended to the University Offices which assisted us with the development and collection of information. We are especially indebted to the Deans, Directors, and Department Heads who provided information for inclusion in this sixteenth edition of the Fact Book. Mrs. Verna Harvey, Mrs. Angela Henderson, Mrs. Natasha Walker, and Ms. Lori Negron contributed to the Fact Book through diligent proof reading and checking the accuracy of information. The report was prepared by Linda Gooden, under the guidance of Dr. Ruth Salter, Interim Director.

Special appreciation is extended to Mr. David Surrency and the staff of Printing Services who printed this report.

Ruth Salter Interim Director, Office of Institutional Research and Policy Analysis

VALDOSTA STATE UNIVERSITY

Table of Contents

Topic General Information

Page

| History of Valdosta State University | 2 |
|--|----|
| Accreditations and Memberships | |
| Campus Description | 2 |
| Campus Map | 4 |
| University System Institutions | 5 |
| Board of Regents | 5 |
| Organization Chart for Office of President | 6 |
| Organization Chart for Office of Vice President for Academic Affairs | 7 |
| Organization Chart for Office of Vice President for Student Affairs | 8 |
| Organization Chart for Office of Vice President for Business & Finance | 9 |
| List of Centers and Institutes at Valdosta State University | 10 |
| Valdosta State University Facilities | 11 |
| | |

Student Information


| Profile of Student Body - Fall Semester 1999 through Fall Semester 2002 | 14 |
|---|----|
| Distribution of Students - Fall Semester 2002 | 15 |
| College Enrollment By Semester - FY 1999/2000 through FY 2002/2003 | 16 |
| 2002-2003 Full-Time & Part-Time Enrollment by College | 18 |
| 2002-2003 Full-Time & Part-Time Enrollment by Class | 19 |
| Scholastic Aptitude Test Scores - Fall Semester 2002 | 20 |
| Grade Point Averages - Fall Semester 2000 through Fall Semester 2002 | 20 |
| Headcount & Equivalent Full-Time Enrollment - Fall Semester 1998 through Fall Semester 2002 | 21 |
| Transfer Students - FY 2002 | 22 |
| Enrollment by State of Residence - Fall Semester 2002 | |
| Enrollment by Georgia Counties - Fall Semester 2002 | 23 |
| One Year Retention Rates, Full-Time First-Time Entering Students | |
| Fall Quarter to Fall Semester, 1995/96 to 2001/02 | |
| Graduation Rates by Class, 1994, 1995, and 1996 | |
| Student Financial Aid - FY 2000 through FY 2003 | 26 |
| Admissions Application Statistics - Fall Semester 1998 through Fall Semester 2002 | 27 |
| Continuing Education Programs - FY 2001 through FY 2003 | |
| Off-Campus Programs - Fall Semester 2002 | 28 |
| Degrees Conferred by Semester for External Programs - FY 2002 and FY 2003 | 28 |

Academic Information

| • | ige |
|---|-----|
| Faculty Information | |
| Faculty Profile by Rank - FY 2000/2001 through FY 2002/200342 | |
| Faculty Profile by Gender and Race - FY 2000/2001 through FY 2002/2003 | |
| Faculty Profile by Tenure Status - FY 2000/2001 through FY 2002/2003 | |
| Full-time Employees by Occupational Class - FY 2000/2001 through FY 2002/200343 | |
| Financial Information | |
| Distribution of Educational & General Revenue By Source - FY 2001 through FY 2003 | |
| Educational & General Budget Expenditures - FY 2001 through FY 200347 | |
| Distribution of Educational and General Expenditures | |
| By Function, FY 2001 through FY 2003 | |
| Total Educational & General Expenditures Per EFT - FY 2001 through FY 2003 | |
| Student Activities Revenue By Source - FY 2001 through FY 200350 | |
| Student Activities Expenditures by Function - FY 2001 through FY 2003 | |
| Research | |
| Summary of Grants, Contracts, and Gifts - FY 2003 | |
| Alumni Affairs | |
| VSU Alumni By Georgia Counties - 200356 | |
| VSU Alumni By States - 2003 | |
| Student Services | |
| Description of Services | |
| General Student Interest Organizations | |
| National Honorary Fraternities and Societies60 | |
| Residence Hall Occupancy Rates - Fall Semester 2000 through Fall Semester 200260 | |
| Career Services | |
| | |
| Fact Book Evaluation Form 63 | |

GENERAL INFORMATION

- □ History of Valdosta State University
- Accreditations and Memberships
- Campus Description
- Campus Map
- University System Institutions
- Board of Regents
- Organizational Charts
- □ Valdosta State University Facilities
- The five colleges within the University are: Arts and Sciences, Business Administration, Education, Arts, and Nursing. VSU also has a Graduate School.
- VSU was founded in 1906 and named South Georgia State Normal College. In 1922, the school became known as Georgia State Woman's College. The school became co-educational in 1950 and changed its name to Valdosta State College.
- Valdosta State College became a Regional University within the University System of Georgia on July 1, 1993 and changed its name to Valdosta State University.



History

The idea of establishing a state college in the Valdosta area originated with local citizenry. State representative C. R. Ashley and State Senator William S. West presented bills proposing the establishment of a college in Valdosta to the House of Representatives and the Senate, respectively, in 1906. By an act of the Georgia State Legislature in 1906, the establishment of an agricultural, industrial, and normal college in South Georgia, as a branch of the University of Georgia, was approved.

The institution was named the South Georgia State Normal College for young ladies in 1913. All functions of the college were located in one building, Converse Hall. The state approved operating budget for the first year was \$50,000. In the initial quarter of operation, the college had two chief administrators (Dr. R. H. Powell, President, and J. M. Guilliam, Superintendent of the Training School), ten faculty members, a matron, a secretary and bookkeeper.

An act of legislature in 1922 changed the name to Georgia State Woman's College and authorized a four-year program leading to a bachelor's degree. The Board of Regents made the College coeducational in 1950 and changed the name to Valdosta State College. Valdosta State College became a Regional University within the University System of Georgia on July 1, 1993. In 1998 Valdosta State University began operating on the semester system.

Valdosta State University offers undergraduate degree work leading to the Associate of Applied Science, the Associate of Arts, the Bachelor of Arts in 14 major programs including the Bachelor of Arts in Criminal Justice, the Bachelor of Applied Science, the Bachelor of Science in 11 major programs, the Bachelor of General Studies, the Bachelor of Science in Nursing, the Bachelor of Science in Exercise Science, the Bachelor of Science in Education in 14 major programs, the Bachelor of Business Administration in 5 major programs, the Bachelor of Fine Arts in 6 major programs, and the Bachelor of Music in 2 major programs. Graduate degrees offered are the Master of Education in 14 major programs, the Master of Arts with majors in 2 major programs, the Master of Science in 5 major programs, the Master of Public Administration, the Master of Business Administration, the Master of Art Education, the Master of Science in Nursing, the Master of Music Education, the Master of Social Work, the Master of Library and Information Science, the Educational Specialist in 10 major programs, and the Doctor of Education (Ed.D.) which is offered in 3 major programs.

Accreditations and Memberships

Valdosta State University is accredited by the Commission on Colleges of the Southern Association of Colleges and Schools, the National Council for Accreditation of Teacher Education, the Georgia Professional Standards Commission (for the Teacher Education Program), AACSB International- The Association to Advance Collegiate Schools of Business, the National League for Nursing Accrediting Commission, the Commission on Collegiate Nursing Education, the Commission on Accreditation of Allied Health Education Programs and the National Athletic Trainers Association (for the Sports Medicine Program), the Council on Academic Accreditation of the American Speech-Language-Hearing Association (for the Master's degree in Communication Disorders Program), the National Association of School Psychologists (graduate), the National Association of Schools of Music (graduate and undergraduate), the National Association of Schools of Art and Design, the Committee on Professional Training of the American Chemical Society, the National Association of Schools of Public Affairs and Administration, the Council on Social Work Education, and the National Association of Schools of Theater.

The Campus

WEST HALL, long known as the symbol of Valdosta State University, was restored and expanded in 1992 in accordance with the original design for the building. It houses faculty and the administrative offices of the President, Vice President for Academic Affairs, the Chief Planning Officer, and classrooms/ offices for the Departments of English, Political Science, and Modern and Classical Languages. This building also houses the Master's of Public Administration Program, the Foreign Language/International Culture Center, the language laboratory, an electronic classroom, and the Campus Writing Center.

The **BIOLOGY/CHEMISTRY BUILDING**, completed in 2001, provides offices, classrooms, and laboratories for the Departments of Biology and Chemistry as well as offices for the Dean of the College of Arts and Sciences. The new retirement walkway is located between West Hall and the Biology/Chemistry Building.

NEVINS HALL houses the offices of the Vice President for Student Affairs, the Department of Physics, Astronomy, and Geosciences, the math faculty, the computer science faculty, the African American Studies Program, and computer facilities. Dedicated in 1966, this building is named in honor of the late Dr. Beatrice I. Nevins, head of the Biology Department for many years.

POWELL HALL, named for Richard H. Powell, the first president of the University, houses the offices of Career Services, Co-op Education, Testing, Housing, the Counseling Center, Alcohol and Other Drug Education, and Powell Lecture Hall.

The **ADMISSIONS OFFICE** is located across the street from Nevins Hall in the former Panhellenic House, renovated in 1997. Behind the Admissions Office is the **HONORS HOUSE**.

The **FINE ARTS BUILDING**, opened in 1969, houses the College of the Arts which is composed of art, music, and communication arts. In addition to classrooms, laboratories, offices, and many specialized areas, the building contains an art gallery, TV studios, and two auditoriums. The Whitehead Auditorium contains a fine concert pipe organ, another gift to the University by the late Mr. and Mrs. R. B. Whitehead. In appreciation of this generosity, the auditorium is named in memory of his parents, the late Mr. and Mrs. W. Q. Whitehead. Sawyer Theatre is named after Louise Sawyer, former head of the Communication Arts Department.

The **ODUM LIBRARY**, completed in 1972, is the center of academic life for the campus. In August of 1990, the library was renamed the Gertrude Gilmer Odum Library after Gertrude Gilmer Odum who was a major benefactor of the University and Professor Emerita of English. Housing approximately 453,757 bound volumes, the library is staffed with trained librarians to lend every assistance to students and faculty. The library also contains nearly 3,000 current periodicals and newspapers and a microform collection of over a million units. The library is a Selective Depository

of U.S. Government publications and maps. In addition, the library has a special collection in the field of Southern History and houses the Archives of Contemporary South Georgia History. Expansion of Odum library, to be dedicated in 2003, will more than double the current size of the library.

The **EDUCATION CENTER**, which houses the College of Education, was dedicated in 1973. It includes several computer labs, provides the most modern facilities for training teachers, school administrators, and other specialists in education. It is located adjacent to the main parking lot.

PINE HALL, renovated in 1999, is located behind Odum Library and houses the offices of Social Work and Public Safety.

S. WALTER MARTIN HALL, acquired in 1985, is located on Patterson Street across from University Center. This modern facility houses the College of Nursing.

The SPECIAL EDUCATION AND COMMUNICATION DISORDERS building, completed in 1999, is located on the corner of Brookwood Drive and Patterson Street. This building houses the classrooms and offices for the departments of the name and also the Speech and Hearing Clinic.

VSU's **BOOKSTORE** is now located between Martin Hall and the new Special Education and Communication Disorders building on Patterson Street.

UNIVERSITY CENTER, completed in 1995, contains the spacious University Center and its study rooms, computer lab, and dining area. It houses the Office of Academic Student Instructional Support, Department of Sociology, Anthropology, and Criminal Justice, and facilities for the Art Department and the Dance Program. Since 2002, the University Center also provides facilities for the Offices of the Vice President of Business and Finance, the Registrar, Financial Aid, and Human Resources.

THE REGIONAL CENTER FOR CONTINUING EDUCATION, located at 901 North Patterson Street, houses the Office of Public Services, which includes Continuing Education, Distance Education, the Off-Campus Credit Program, and the Evening Program. The Office of the Graduate School and the Office of Grants and Contracts are also located in the Center. The Psychology Department and the Psychology classrooms are located in buildings nearby.

ASHLEY HALL, named in honor of C. R. Ashley, houses the faculty for the Department of History, the Department of Philosophy, and the Division of Information Technology. The WOMEN'S STUDIES CENTER is in Carswell Hall, 1526 North Oak Street. The CENTER FOR INTERNATIONAL PROGRAMS is located at 204 Georgia Avenue.

University residence halls include **CONVERSEHALL**, named in honor of W. L. Converse; **READE HALL**, remodeled in 1987 and named in honor of Frank R. Reade, third president of the University; **HOPPER HALL**, named in honor of Anne Powe Hopper, the University's first Dean of Women; **BROWN HALL**, named in honor of Joseph M. Brown, governor of Georgia when the University opened its doors in 1913; **LOWNDES HALL**, named in appreciation Source: 2003-2004 VSU Undergraduate Bulletin, pages 6-11; Internal Facilities information; Odum Library; The Student Recreation Center pamphlet; VSU TrailBlazer, September 2002

of the county in which the University is located and in honor of William Jones Lowndes, southern educator and statesman; **GEORGIA HALL**, named for the State and for the avenue on which the building is located; **LANGDALE HALL**, named for John W. Langdale, one of South Georgia's pioneer developers and leading citizens; and **PATTERSON HALL**, named after the street on which the building is located.

The **UNIVERSITY UNION**, dedicated in 1966 and expanded in 1976, houses The Loop Pizza Grill, radio station WVVS, a gameroom, and mail services. The facility is built around a swimming pool used for physical education aquatic classes and recreation. Also housed are the offices of the University Union Board, Student Government Association, and other student organizations, such as the yearbook and newspaper editorial offices.

The **PALMS DINING CENTER**, renovated in 1969, seats 1,000 diners at a time. Featuring cafeteria-style serving, this food service facility is under direct supervision of a trained dietician.

The **PHYSICAL EDUCATION COMPLEX** was completed in 1982, at a cost of approximately \$6,000,000. This modern facility, one of the finest in the South, seats 5,500 people for basketball and 6,000 for graduations and concerts. The 100,000 square foot building contains Physical Education faculty offices and all Athletic offices except football and baseball. Classrooms, a Health Fitness Center, athletic training room, varsity and physical education dressing rooms for men and women and a Human Performance Laboratory are also included.

The **OLD GYMNASIUM** has undergone extensive renovation. The first floor contains all the offices of the football staff, varsity football locker rooms, a weight room and a training room. The second floor holds the dance studio and auxiliary gymnasium.

The former **PRESIDENT'S HOME**, acquired for the University in 1948, is the scene of numerous receptions and other functions throughout the year. Located at the Northwest corner of Main campus on Georgia Avenue, the residence was first occupied by the Institution's fourth president, J. Ralph Thaxton.

The new 64,000 sq. ft. **STUDENT RECREATION CENTER**, opened in 2002 and located on Sustella Avenue, houses an indoor swimming pool, climbing wall, aerobics rooms, 3 raquetball courts, 3 basketball courts, an indoor track, and 9,000 sq. ft. for free weights, a cardio-theater and cardiovascular equipment.

REA AND LILLIAN STEELE NORTH CAMPUS

BARROW HALL was remodeled in 1971, to house the Division of Aerospace Studies. The other two buildings on the Rea and Lillian Steele North Campus, formerly North Campus and renamed in 2002, are **POUND HALL**, named after the second president of the University, Dr. Jere M. Pound, and **THAXTON HALL**. Pound Hall, completely renovated in 1991-1992, and Thaxton Hall, remodeled in 1982, provide facilities for the Harley Langdale Jr. College of Business Administration. **BILLY GRANT FIELD** and other recreational facilities as well as the VSU Warehouse and **PLANT OPERATIONS** are also found on the North Campus. The **OFFICE OF INSTITUTIONAL RESEARCH** is located in "The Little House" north of Billy Grant Field. The university's bus service connects the two campuses.



UNIVERSITY SYSTEM INSTITUTIONS DEGREES OFFERED

THE BOARD OF REGENTS

Comprehensive and Special

Purpose Universities Georgia Institute of Technology; Atlanta - C,B,M,D Georgia State University; Atlanta - C,B,M,S,D,P Medical College of Georgia; Augusta - C,B,M,D,P University of Georgia; Athens - C,A,B,M,S,D,P

Regional Universities Georgia Southern University; Statesboro - B,M,S,D Valdosta State University; Valdosta - A,B,M,S,D

Independent Research Unit Skidaway Institute of Oceanography

Degrees Awarded: C = Certificate A = Associate B = Bachelor M = Master's S = Ed. Specialist D = Doctorate P = Professional

Board of Regents

HUGH A. CARTER JR., Atlanta CONNIE CATER, Macon WILLIAM H. CLEVELAND, Atlanta MICHAEL J. COLES, Kennesaw JOE F. HARRIS, Cartersville HILTON H. HOWELL, JR., Atlanta JULIE E. HUNT, Tifton W. MANSFIELD JENNINGS, JR., Hawkinsville DONALD M. LEEBERN JR., Atlanta ALLENE H. MAGILL, Atlanta ELRIDGE W. MCMILLAN, Atlanta MARTIN W. NESMITH, Claxton PATRICK S. PITTARD, Atlanta WANDA Y. RODWELL, Stone Mountain J. TIMOTHY SHELNUT, Augusta ALLAN VIGIL, Morrow GLENN S. WHITE, Lawrenceville JOEL O. WOOTEN, JR., Columbus

SOURCE: University System of Georgia Web Page; Degrees Offered, February 2003, Board of Regents, September 2003, Officers and Staff Members, August 2003

State Universities and **Senior Colleges** Albany State University; Albany - A,B,M,S Armstrong Atlantic State University; Savannah - C,A,B,M Augusta State University; Augusta - C,A,B,M,S Clayton College and State University; Morrow - C.A.B Columbus State University; Columbus - C,A,B,M,S Fort Valley State University; Fort Valley - A,B,M,S Georgia College and State University; Milledgeville - A,B,M,S Georgia Southwestern State University; Americus - A,B,M,S Kennesaw State University; Marietta - B,M North Georgia College and State University; Dahlonega - A,B,M,S Savannah State University; Savannah - A,B,M Southern Polytechnic State University; Marietta - C,A,B,M State University of West Georgia; Carrollton - A,B,M,S,D

State Colleges Dalton State College; Dalton - C,A,B Macon State College; Macon - C,A,B

Two-Year Colleges

Abraham Baldwin Agricultural College; Tifton - C.A Atlanta Metropolitan College; Atlanta - C.A Bainbridge College; Bainbridge - C,A Coastal Georgia Community College; Brunswick - C,A Darton College; Albany - C,A East Georgia College; Swainsboro - A Floyd College; Rome - C,A Gainesville College; Gainesville - C,A Georgia Perimeter College; Decatur - C.A Gordon College; Barnesville - C,A Middle Georgia College; Cochran - C,A South Georgia College; Douglas - C,A Waycross College; Waycross - C,A

Officers and Staff Members

Thomas C. Meredith, Chancellor Gail S. Weber, Secretary to the Board Thomas E. Daniel, Senior Vice Chancellor, External Activities & Facilities Lamar Veatch, Assistant Vice Chancellor, Georgia Public Library Service Joy Hymel, Executive Director, Economic Development Terry Durden, Director of ICAPP Operations Arlethia Perry-Johnson, Assistant Vice Chancellor, Media and Publications John Millsaps, Director of Communications/Marketing Diane Payne, Director of Publications William Wallace, Associate Vice Chancellor, Human Resources Sherea Frazer, Director of Human Resources Elizabeth E. Neely, Associate Vice Chancellor, Legal Affairs Robyn A. Crittenden, Assistant Vice Chancellor, Legal Affairs (Contracts) J. Burns Newsome, Assistant Vice Chancellor, Legal Affairs (Prevention) Rob Watts, Senior Policy Advisor Linda M. Daniels, Vice Chancellor, Facilities Peter J. Hickey, Assistant Vice Chancellor, Real Properties Hal Gibson, Assistant Vice Chancellor, Design & Constructions Alan Travis, Director of Planning Mark Demyanek, Director of Environmental Safety William Bowes, Vice Chancellor, Fiscal Affairs Ronald B. Stark, Associate Vice Chancellor, Internal Audit Usha Ramachandran, Budget Director Gerald Vaughan, Assistant Budget Director Debra Lasher, Executive Director, Business & Financial Affairs

Robert Elmore, Assistant Director, Business Services

Michael Cole, Assistant Director, Financial Services & Systems Daniel S. Papp, Senior Vice Chancellor, Academics and Fiscal Affairs Frank A. Butler, Vice Chancellor, Academics, Faculty

and Student Affairs Tonya Lam, Interim Associate Vice Chancellor, Student Ser-

vices Richard C. Sutton, Senior Advisor, Academic Affairs and Director - International Programs

Corlis Cummings, Senior Vice Chancellor, Support Services Randall Thursby, Vice Chancellor, Information & Instructional Technology/CIO

Jim Flowers, Special Assistant to the CIO

Merryll Penson, Executive Director, Library Services Tom Maier, Executive Director, Strategic Planning & Policy Development

John Graham, Executive Director, Enterprise Applications Systems

John Scoville, Executive Director, Enterprise Infrastructure Services

Kris Biesinger, Assistant Vice Chancellor,

Advanced Learning Technologies

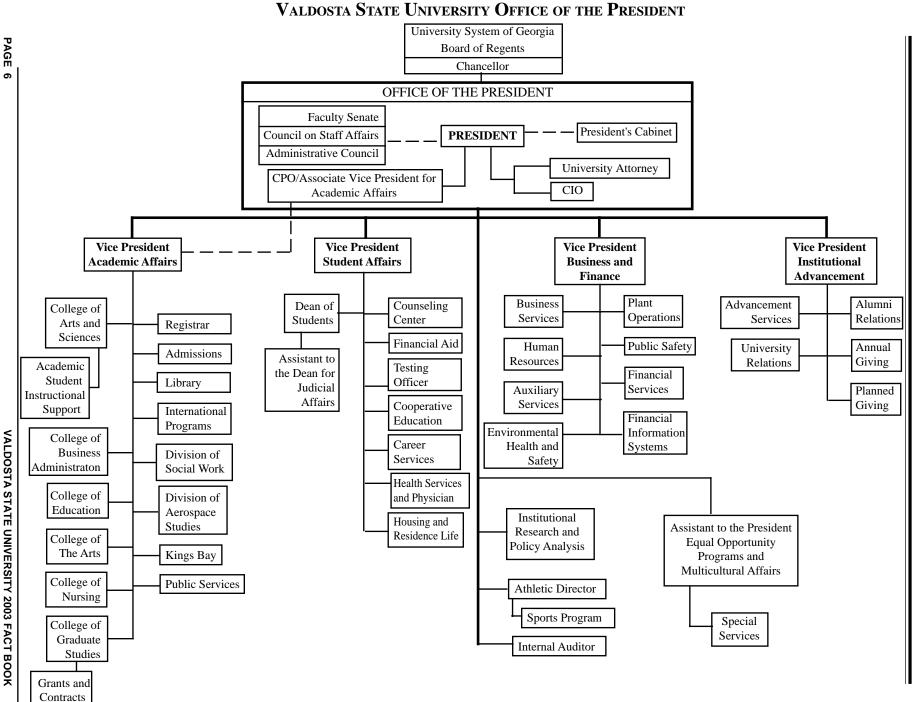
Cathie M. Hudson, *Associate Vice Chancellor*, *Strategic Research & Analysis*

John T. Wolfe, Jr., Associate Vice Chancellor, Faculty Affairs Joseph J. Szutz, Assistant Vice Chancellor, Planning

Jan Kettlewell, Associate Vice Chancellor, P-16 Initiatives-Executive Director USG Foundation

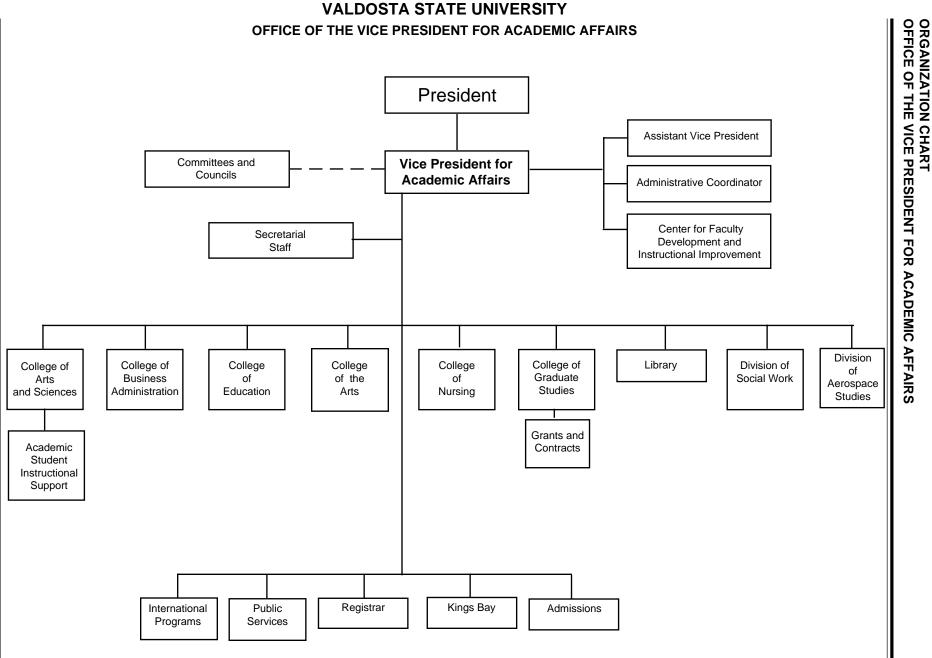
Kathleen Burk, Assistant Vice Chancellor, Academic Affairs/Director of Regents' Testing

 $Susan Leisure, {\it Assistant Director, International Education}$

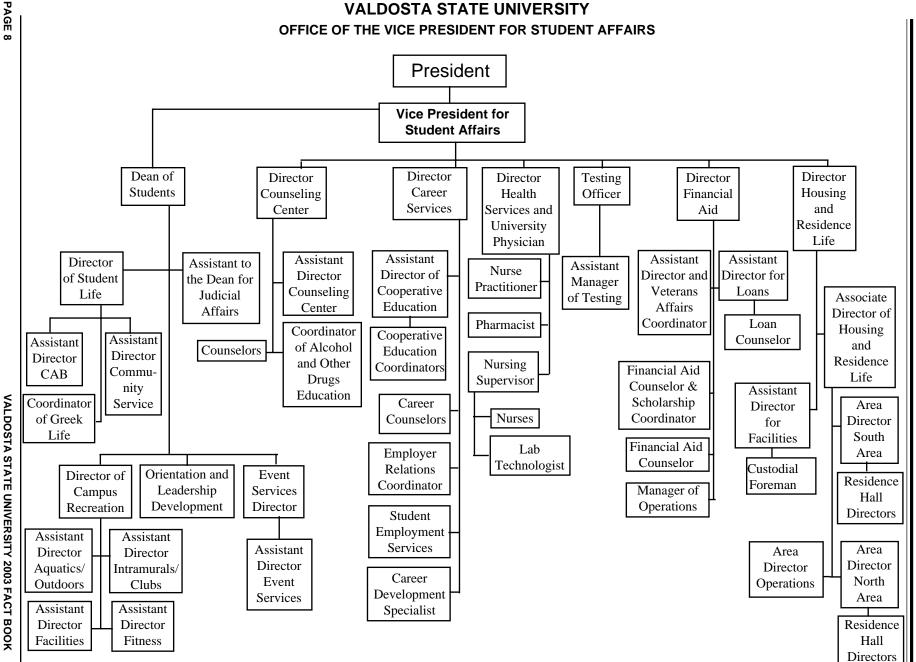


ORGANIZATION CHART OFFICE OF THE PRESIDENT

VALDOSTA STATE UNIVERSITY 2003 FACT BOOK

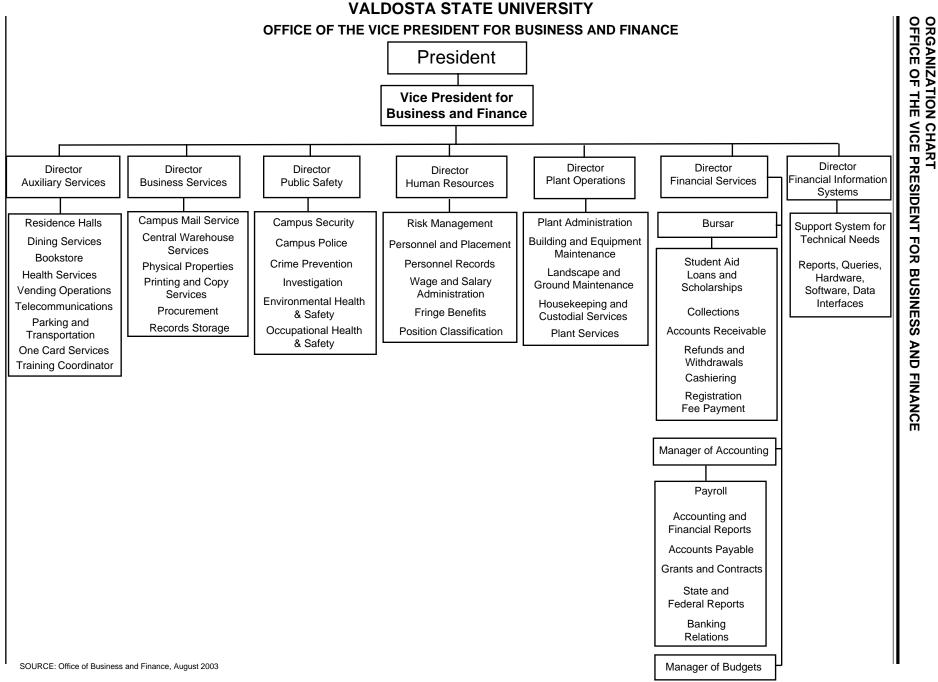


SOURCE: Office of Academic Affairs, April 2001



ORGANIZATION CHART OFFICE OF THE VICE PRESIDENT FOR STUDENT AFFAIRS

SOURCE: Office of the Vice President for Student Affairs, July 2003



PAGE 9

LIST OF CENTERS AND INSTITUTES AT VALDOSTA STATE UNIVERSITY

ACADEMIC AFFAIRS

Center for Faculty Development and Instructional Improvement

Center for Professional and Applied Ethics

COLLEGE OF BUSINESS ADMINISTRATION

Small Business Development Center

South Georgia Institute

COLLEGE OF EDUCATION

Center for Economic Education Center for Research in Rural Education Educational Technology Training Center Georgia and Alabama Center for Critical Thinking South Georgia Leadership Academy

Source: Office of Academic Affairs, College of Business Administration, and College of Education, 2003

| BUILDING | | | | | AREA CA | TEGORIES | | |
|----------|----------------------------|------------------|------------|-------------|------------|--------------|-----------|------------|
| NUMBER | VSU FACILITIES | | | | (In Squa | are Feet) | | |
| NUMBER | | (Square Footage) | Assignable | Circulation | Mechanical | Construction | Custodial | Net Usable |
| 0001 | West Hall | 60,923 | 34,131 | 13,765 | 3,001 | 8,552 | 1,474 | 38,606 |
| 0002 | 2 Brookwood Circle | 2,200 | 1,599 | 376 | 143 | 70 | 12 | 1,754 |
| 0003 | Brown Residence Hall | 36,368 | 21,200 | 4,733 | 2,173 | 8,088 | 174 | 23,547 |
| 0004 | Patterson Residence Hall | 59,264 | 36,872 | 13,696 | 1,037 | 6,641 | 1,018 | 38,927 |
| 0005 | Lowndes Residence Hall | 35,145 | 23,667 | 6,201 | 293 | 4,856 | 128 | 24,088 |
| 0006 | Odum Library | 84,551 | 64,705 | 13,436 | 1,551 | 4,743 | 116 | 66,372 |
| 0007 | Converse Apartments | 42,440 | 33,876 | 6,510 | 540 | 1,408 | 106 | 34,522 |
| 0008 | Ashley Offices | 25,985 | 16,956 | 5,729 | 1,326 | 1,954 | 20 | 18,302 |
| 0009 | Reade Residence Hall | 21,363 | 13,761 | 4,898 | 362 | 2,140 | 202 | 14,325 |
| 0011 | Georgia Residence Hall | 43,259 | 26,296 | 9,659 | 3,265 | 3,758 | 281 | 29,842 |
| 0012 | Langdale Residence Hall | 105,999 | 65,299 | 21,376 | 402 | 18,391 | 531 | 66,232 |
| 0013 | Infirmary | 6,900 | 4,112 | 1,666 | 475 | 625 | 22 | 4,609 |
| 0015 | Hopper Residence Hall | 38,651 | 22,777 | 6,570 | 571 | 8,367 | 366 | 23,714 |
| 0016 | University Union | 34,377 | 21,772 | 7,327 | 1,179 | 3,972 | 127 | 23,078 |
| 0017 | Gymnasium | 35,724 | 21,001 | 4,670 | 1,270 | 8,565 | 218 | 22,489 |
| 0018 | Pine Hall | 22,940 | 15,542 | 4,196 | 906 | 2,280 | 16 | 16,464 |
| 0019 | Boiler House | 4,219 | 535 | 94 | 3,175 | 415 | - | 3,710 |
| 0020 | Fine Arts Building | 90,354 | 66,584 | 15,812 | 2,880 | 4,962 | 116 | 69,580 |
| 0021 | FA/AS Mechanical Building | 1,281 | 80 | - | 1,012 | 189 | - | 1,092 |
| 0029 | Biology/Chemistry Building | 148,165 | 78,216 | 36,358 | 14,479 | 18,771 | 341 | 93,036 |
| 002A | Nevins Hall | 104,300 | 83,077 | 14,454 | 1,419 | 5,222 | 128 | 84,624 |
| 0030 | Bus Transportation Office | 235 | 192 | 13 | - | 30 | - | 192 |
| 0031 | Education Center | 73,620 | 42,682 | 17,667 | 4,504 | 8,339 | 428 | 47,614 |
| 0032 | PE Complex | 105,945 | 65,363 | 17,008 | 2,256 | 21,168 | 150 | 67,769 |
| 0040 | 300 Baytree Office | 3,521 | 2,700 | 321 | 200 | 300 | - | 2,900 |
| 0041 | Carswell House | 2,172 | 1,556 | 231 | 29 | 349 | 7 | 1,592 |
| 0043 | President's Home | 5,373 | 3,965 | 588 | 40 | 780 | - | 4,005 |
| 0045 | 204 Georgia Avenue | 4,691 | 3,679 | - | 97 | 915 | - | 3,776 |
| 0051 | Alumni House | 3,686 | 2,450 | 780 | 86 | 358 | 12 | 2,548 |
| 0053 | Auxiliary Services | 2,677 | 2,198 | 295 | 25 | 159 | - | 2,223 |
| 0054 | Admissions | 5,382 | 3,776 | 363 | 22 | 1,221 | - | 3,798 |
| 006A | Odum Library Addition | 96,794 | 61,449 | 16,089 | 8,310 | 10,813 | 133 | 69,892 |
| 0060 | Brookwood Radio | 1,876 | 1,548 | 163 | - | 165 | - | 1,548 |
| 0061 | 201 W. Brookwood | 1,817 | 1,636 | - | - | 181 | - | 1,636 |
| 0062 | Martin Hall | 18,373 | 13,623 | 3,542 | 634 | 485 | 89 | 14,346 |
| 0063 | Vehicle Maintenance | 8,926 | 7,581 | - | 38 | 1,256 | 51 | 7,670 |
| 0100 | Pound Hall | 30,930 | 17,642 | 7,401 | 2,063 | 3,580 | 244 | 19,949 |
| 0101 | Barrow Hall/ROTC | 12,201 | 6,689 | 2,945 | 1,685 | 882 | - | 8,374 |
| 0102 | Thaxton Hall | 12,075 | 7,024 | 1,544 | 1,874 | 1,593 | 40 | 8,938 |
| 0103 | Warehouse N C 1 | 5,121 | 4,919 | 102 | - | 100 | - | 4,919 |
| 0104 | Warehouse N C 2 | 5,449 | 4,992 | 176 | 26 | 255 | - | 5,018 |
| 0105 | Greenhouse | 2,997 | 2,880 | - | - | 117 | - | 2,880 |
| 0106 | Noco Concessions | 702 | 444 | - | 234 | 24 | - | 678 |
| 0107 | 107 W. Jane Street | 3,011 | 910 | 1,908 | 22 | 166 | 5 | 937 |
| 0109 | 109 W. Moore Street | 2,214 | 1,756 | 240 | - | 200 | 18 | 1,774 |
| 010A | Powell Hall | 25,421 | 17,341 | 3,088 | 675 | 4,223 | 94 | 18,110 |
| 0111 | 111 W. Moore Street | 2,691 | 1,950 | 269 | 51 | 421 | - | 2,001 |
| 014A | Palms Dining Center | 31,211 | 23,799 | 2,762 | 3,381 | 1,210 | 59 | 27,239 |
| 0198 | Psychology Classroom Bldg. | 3,201 | 1,635 | 400 | 259 | 880 | 27 | 1,921 |
| 0199 | Psychology Office Building | 12,006 | 7,555 | 2,273 | 1,027 | 935 | 216 | 8,798 |
| 0200 | Regional Education | 27,138 | 14,150 | 6,682 | 1,807 | 4,101 | 398 | 16,355 |
| 0201 | Housing & Residence Life | 2,669 | 2,189 | 156 | - | 324 | - | 2,189 |

VALDOSTA STATE UNIVERSITY FACILITIES: BY GROSS AREA AND AREA CATEGORIES

VALDOSTA STATE UNIVERSITY 2003 FACT BOOK

| 1 | | | | | | | |
|-------------------------------|--|---|--|--|---|--|--|
| | GROSS AREA | | | | | | |
| VSU FACILITIES | | | o:: | · · | , | | |
| | | 0 | | | | Custodial | Net Usable |
| | · · | | | | | - | 2,705 |
| | · · | | | | | - | 1,912 |
| Ũ | · · · | | | 287 | | - | 4,148 |
| , , | · · · | | 300 | - | | - | 3,230 |
| | , | 1,125 | - | - | 60 | - | 1,125 |
| - | 150,862 | | | | | | |
| | 21,600 | 10,758 | 1,334 | 849 | | 80 | 11,687 |
| U C #2 | 29,953 | 18,280 | 3,820 | 1,220 | | 67 | 19,567 |
| U C #1 | 53,614 | 33,143 | 10,831 | 1,888 | | 194 | 35,225 |
| U C #4 | 45,695 | 27,843 | 11,754 | 2,534 | 3,460 | 104 | 30,481 |
| Chemical Management | 1,239 | 1,101 | 48 | - | 90 | - | 1,101 |
| Ticket Booth - Ladies Complex | 110 | 90 | | | 20 | | 90 |
| Ladies Softball Complex | 2,308 | 1,380 | - | 509 | 419 | - | 1,889 |
| IRPA | 2,569 | 1,848 | 361 | 20 | 340 | - | 1,868 |
| Intramurals Storage | 108 | 92 | - | - | 16 | - | 92 |
| University Bookstore | 15,057 | 11,908 | 1,871 | 727 | 521 | 30 | 12,665 |
| Billy Grant Baseball Complex | 2,447 | 1,698 | 65 | 245 | 439 | - | 1,943 |
| Cleveland Football Complex | 9,164 | 6,671 | 436 | 2,057 | - | - | 8,728 |
| Intramurals Shed | 223 | 194 | - | - | 29 | - | 194 |
| Parking Services | 1,780 | 1,507 | - | 28 | 245 | - | 1,535 |
| U Park 1 (South) | 2,169 | 1,737 | 131 | 41 | 260 | - | 1,778 |
| U Park 2 (North) | 2,345 | 1,804 | 52 | 14 | 475 | - | 1,818 |
| Masonic Lodge | 5,812 | 4,071 | 1,682 | 59 | - | - | 4,130 |
| Old Heilig-Meyers Building | 30,137 | 3,700 | 24,294 | | 2,143 | | 3,700 |
| Old L/VAC Building | 3,949 | 3,436 | | | 513 | | 3,436 |
| Student Recreation Center | 76.372 | 55.631 | 5.242 | 1.815 | 13.544 | 140 | 57,586 |
| Spec. Ed/Comm. Disorders | 25,350 | 13.805 | 6.611 | 1.986 | | 36 | 15,827 |
| 1408 Sustella Ave (Grounds) | 2,738 | 2,519 | - | - | 219 | - | 2,519 |
| , , | · · | | 43 | 14 | | - | 1,429 |
| Baseball Fieldhouse | 10.161 | | 685 | 490 | | - | 8,401 |
| | ., . | | | | · · | 335 | 38,795 |
| | · · · | , | - | _, | 76 | - | 10,495 |
| | , | -,0 | | | | | , |
| | | | | | | | |
| University Totals | 1,943,106 | 1,254,050 | 356,819 | 88,198 | 235,686 | 8,353 | 1,350,601 |
| | U C #4 Chemical Management Ticket Booth - Ladies Complex Ladies Softball Complex IRPA Intramurals Storage University Bookstore Billy Grant Baseball Complex Cleveland Football Complex Intramurals Shed Parking Services U Park 1 (South) U Park 2 (North) Masonic Lodge Old Heilig-Meyers Building Old L/VAC Building Student Recreation Center Spec. Ed/Comm. Disorders 1408 Sustella Ave (Grounds) 210 W. Moore (MFT) Baseball Fieldhouse Plant Operations Plant Operations Storage | Brown House 3,472 Williams House 2,588 Seago House 5,541 University Bursary 3,651 Bursary Drive-up 1,185 University Center - Total 150,862 U C #3 21,600 U C #2 29,953 U C #1 53,614 U C #4 45,695 Chemical Management 1,239 Ticket Booth - Ladies Complex 110 Ladies Softball Complex 2,308 IRPA 2,569 Intramurals Storage 108 University Bookstore 15,057 Billy Grant Baseball Complex 2,447 Cleveland Football Complex 9,164 Intramurals Shed 223 Parking Services 1,780 U Park 1 (South) 2,169 U Park 2 (North) 2,345 Masonic Lodge 5,812 Old Heilig-Meyers Building 30,137 Old L/VAC Building 3,949 Student Recreation Center 76,372 Spec. Ed/Comm. Disorders <td>VSU FACILITIES (Square Footage) Assignable Brown House 3,472 2,639 Williams House 2,588 1,865 Seago House 5,541 3,661 University Bursary 3,651 3,230 Bursary Drive-up 1,185 1,125 University Center - Total 150,862 10,758 U C #3 21,600 10,758 U C #1 53,614 33,143 U C #1 53,614 33,143 U C #4 45,695 27,843 Chemical Management 1,239 1,101 Ticket Booth - Ladies Complex 110 90 Ladies Softball Complex 2,308 1,380 IRPA 2,569 1,848 Intramurals Storage 108 92 University Bookstore 15,057 11,908 Billy Grant Baseball Complex 2,447 1,698 Cleveland Football Complex 9,164 6,671 Intramurals Shed 223 194 Parking Services <</td> <td>VSU FACILITIES GROSS AREA (Square Footage) Assignable Circulation Brown House 3,472 2,639 537 Williams House 2,588 1,865 380 Seago House 5,541 3,861 933 University Bursary 3,651 3,230 300 Bursary Drive-up 1,185 1,125 - University Center - Total 150,862 - U C #3 21,600 10,758 1,334 U C #2 29,953 18,280 3,820 U C #1 53,614 33,143 10,831 U C #4 45,695 27,843 11,754 Chemical Management 1,239 1,101 48 Ticket Booth - Ladies Complex 2,308 1,380 - IRPA 2,569 1,848 361 Intramurals Storage 108 92 - University Bookstore 15,057 1,908 1,871 Billy Grant Baseball Complex 2,447 1,698 65<!--</td--><td>VSU FACILITIES GROSS AREA (Square Footage) Image: Circulation Mechanical Assignable Circulation Mechanical Mechanical Brown House 3,472 2,639 537 66 Williams House 2,588 1,865 380 47 Seago House 5,541 3,861 933 287 University Bursary 3,651 3,230 300 - Bursary Drive-up 1,185 1,125 - - U C #3 21,600 10,758 1,334 849 U C #2 29,953 18,280 3,820 1,220 U C #4 45,695 27,843 11,754 2,534 Chemical Management 1,239 1,101 48 - Ticket Both - Ladies Complex 2,308 1,380 - 509 IRPA 2,569 1,848 361 20 - Intramurals Storage 100 90 - - - University Bookstore 15,057 11,908 1,871 727 <t< td=""><td>VSO FACILITIES (Square Footage) Assignable Assignable Circulation Circulation Mechanical Mechanical Construction Brown House 3,472 2,639 537 66 230 Williams House 2,588 1,865 380 47 296 Seago House 5,541 3,861 933 287 460 University Bursary 3,651 3,230 300 - 121 Bursary Drive-up 1,185 1,125 - - 60 U C #3 21,600 10,758 1,334 849 8,579 U C #3 22,9,953 18,280 3,820 1,220 6,566 U C #1 53,614 33,143 10,831 1,888 7,558 U C #4 45,695 27,843 11,754 2,534 3,460 Chemical Management 1,239 1,101 48 - 90 Icket Booth - Ladies Complex 2,308 1,380 - 509 419 Irreak Storage 108</td><td>VSU FACILITIES GROSS AREA (Square Footage) Circulation Mechanical Mechanical Construction Custodial Brown House 3,472 2,639 537 66 230 - Williams House 2,588 1,865 380 47 296 - Seage House 5,541 3,861 933 287 460 - University Bursary Drive-up 1,185 1,125 - - 60 - U C #3 21,600 10,758 3,820 1,220 6,566 67 U C #1 53,614 33,143 10,831 1,888 7,558 194 U C #4 45,695 27,843 11,754 2,534 3,460 104 Chemical Management 1,239 1,010 48 - 90 - Icket Booth - Ladies Complex 110 90 - 20 - 16 University Bookstore 15,057 11,908 1,871 727 521 30 B</td></t<></td></td> | VSU FACILITIES (Square Footage) Assignable Brown House 3,472 2,639 Williams House 2,588 1,865 Seago House 5,541 3,661 University Bursary 3,651 3,230 Bursary Drive-up 1,185 1,125 University Center - Total 150,862 10,758 U C #3 21,600 10,758 U C #1 53,614 33,143 U C #1 53,614 33,143 U C #4 45,695 27,843 Chemical Management 1,239 1,101 Ticket Booth - Ladies Complex 110 90 Ladies Softball Complex 2,308 1,380 IRPA 2,569 1,848 Intramurals Storage 108 92 University Bookstore 15,057 11,908 Billy Grant Baseball Complex 2,447 1,698 Cleveland Football Complex 9,164 6,671 Intramurals Shed 223 194 Parking Services < | VSU FACILITIES GROSS AREA (Square Footage) Assignable Circulation Brown House 3,472 2,639 537 Williams House 2,588 1,865 380 Seago House 5,541 3,861 933 University Bursary 3,651 3,230 300 Bursary Drive-up 1,185 1,125 - University Center - Total 150,862 - U C #3 21,600 10,758 1,334 U C #2 29,953 18,280 3,820 U C #1 53,614 33,143 10,831 U C #4 45,695 27,843 11,754 Chemical Management 1,239 1,101 48 Ticket Booth - Ladies Complex 2,308 1,380 - IRPA 2,569 1,848 361 Intramurals Storage 108 92 - University Bookstore 15,057 1,908 1,871 Billy Grant Baseball Complex 2,447 1,698 65 </td <td>VSU FACILITIES GROSS AREA (Square Footage) Image: Circulation Mechanical Assignable Circulation Mechanical Mechanical Brown House 3,472 2,639 537 66 Williams House 2,588 1,865 380 47 Seago House 5,541 3,861 933 287 University Bursary 3,651 3,230 300 - Bursary Drive-up 1,185 1,125 - - U C #3 21,600 10,758 1,334 849 U C #2 29,953 18,280 3,820 1,220 U C #4 45,695 27,843 11,754 2,534 Chemical Management 1,239 1,101 48 - Ticket Both - Ladies Complex 2,308 1,380 - 509 IRPA 2,569 1,848 361 20 - Intramurals Storage 100 90 - - - University Bookstore 15,057 11,908 1,871 727 <t< td=""><td>VSO FACILITIES (Square Footage) Assignable Assignable Circulation Circulation Mechanical Mechanical Construction Brown House 3,472 2,639 537 66 230 Williams House 2,588 1,865 380 47 296 Seago House 5,541 3,861 933 287 460 University Bursary 3,651 3,230 300 - 121 Bursary Drive-up 1,185 1,125 - - 60 U C #3 21,600 10,758 1,334 849 8,579 U C #3 22,9,953 18,280 3,820 1,220 6,566 U C #1 53,614 33,143 10,831 1,888 7,558 U C #4 45,695 27,843 11,754 2,534 3,460 Chemical Management 1,239 1,101 48 - 90 Icket Booth - Ladies Complex 2,308 1,380 - 509 419 Irreak Storage 108</td><td>VSU FACILITIES GROSS AREA (Square Footage) Circulation Mechanical Mechanical Construction Custodial Brown House 3,472 2,639 537 66 230 - Williams House 2,588 1,865 380 47 296 - Seage House 5,541 3,861 933 287 460 - University Bursary Drive-up 1,185 1,125 - - 60 - U C #3 21,600 10,758 3,820 1,220 6,566 67 U C #1 53,614 33,143 10,831 1,888 7,558 194 U C #4 45,695 27,843 11,754 2,534 3,460 104 Chemical Management 1,239 1,010 48 - 90 - Icket Booth - Ladies Complex 110 90 - 20 - 16 University Bookstore 15,057 11,908 1,871 727 521 30 B</td></t<></td> | VSU FACILITIES GROSS AREA (Square Footage) Image: Circulation Mechanical Assignable Circulation Mechanical Mechanical Brown House 3,472 2,639 537 66 Williams House 2,588 1,865 380 47 Seago House 5,541 3,861 933 287 University Bursary 3,651 3,230 300 - Bursary Drive-up 1,185 1,125 - - U C #3 21,600 10,758 1,334 849 U C #2 29,953 18,280 3,820 1,220 U C #4 45,695 27,843 11,754 2,534 Chemical Management 1,239 1,101 48 - Ticket Both - Ladies Complex 2,308 1,380 - 509 IRPA 2,569 1,848 361 20 - Intramurals Storage 100 90 - - - University Bookstore 15,057 11,908 1,871 727 <t< td=""><td>VSO FACILITIES (Square Footage) Assignable Assignable Circulation Circulation Mechanical Mechanical Construction Brown House 3,472 2,639 537 66 230 Williams House 2,588 1,865 380 47 296 Seago House 5,541 3,861 933 287 460 University Bursary 3,651 3,230 300 - 121 Bursary Drive-up 1,185 1,125 - - 60 U C #3 21,600 10,758 1,334 849 8,579 U C #3 22,9,953 18,280 3,820 1,220 6,566 U C #1 53,614 33,143 10,831 1,888 7,558 U C #4 45,695 27,843 11,754 2,534 3,460 Chemical Management 1,239 1,101 48 - 90 Icket Booth - Ladies Complex 2,308 1,380 - 509 419 Irreak Storage 108</td><td>VSU FACILITIES GROSS AREA (Square Footage) Circulation Mechanical Mechanical Construction Custodial Brown House 3,472 2,639 537 66 230 - Williams House 2,588 1,865 380 47 296 - Seage House 5,541 3,861 933 287 460 - University Bursary Drive-up 1,185 1,125 - - 60 - U C #3 21,600 10,758 3,820 1,220 6,566 67 U C #1 53,614 33,143 10,831 1,888 7,558 194 U C #4 45,695 27,843 11,754 2,534 3,460 104 Chemical Management 1,239 1,010 48 - 90 - Icket Booth - Ladies Complex 110 90 - 20 - 16 University Bookstore 15,057 11,908 1,871 727 521 30 B</td></t<> | VSO FACILITIES (Square Footage) Assignable Assignable Circulation Circulation Mechanical Mechanical Construction Brown House 3,472 2,639 537 66 230 Williams House 2,588 1,865 380 47 296 Seago House 5,541 3,861 933 287 460 University Bursary 3,651 3,230 300 - 121 Bursary Drive-up 1,185 1,125 - - 60 U C #3 21,600 10,758 1,334 849 8,579 U C #3 22,9,953 18,280 3,820 1,220 6,566 U C #1 53,614 33,143 10,831 1,888 7,558 U C #4 45,695 27,843 11,754 2,534 3,460 Chemical Management 1,239 1,101 48 - 90 Icket Booth - Ladies Complex 2,308 1,380 - 509 419 Irreak Storage 108 | VSU FACILITIES GROSS AREA (Square Footage) Circulation Mechanical Mechanical Construction Custodial Brown House 3,472 2,639 537 66 230 - Williams House 2,588 1,865 380 47 296 - Seage House 5,541 3,861 933 287 460 - University Bursary Drive-up 1,185 1,125 - - 60 - U C #3 21,600 10,758 3,820 1,220 6,566 67 U C #1 53,614 33,143 10,831 1,888 7,558 194 U C #4 45,695 27,843 11,754 2,534 3,460 104 Chemical Management 1,239 1,010 48 - 90 - Icket Booth - Ladies Complex 110 90 - 20 - 16 University Bookstore 15,057 11,908 1,871 727 521 30 B |

VALDOSTA STATE UNIVERSITY FACILITIES: BY GROSS AREA AND AREA CATEGORIES

* Building added to BANNER on August 22, 2003 and since the 2002 Fact Book.

BANNER Info: Morning of July 31, 2003.

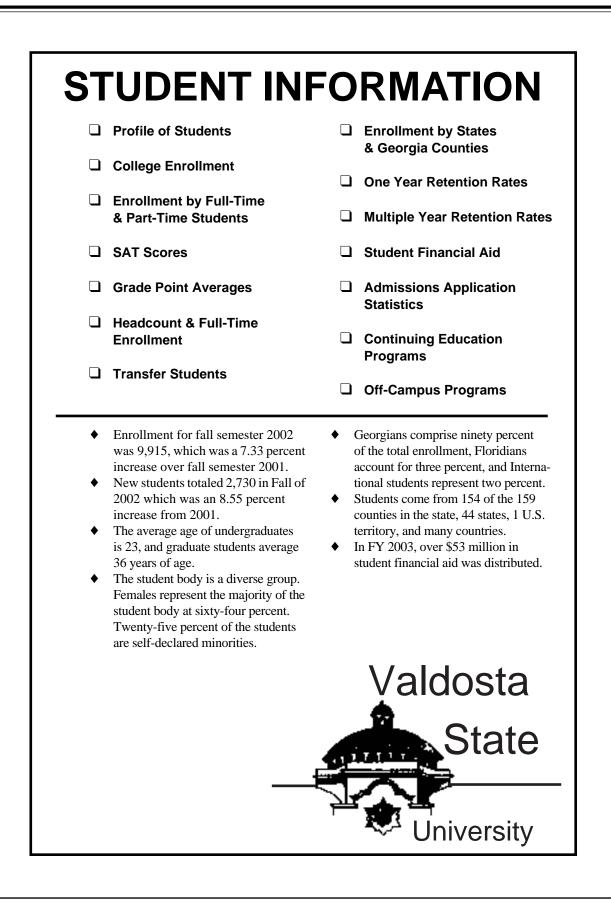
Building 1528 placed in historical status in BANNER on August 22, 2003.

Building 1708 removed from inventory due to pending sale of facility.

Note: Facilities information for some buildings is still in progress.

| Definitions: | |
|---------------------|---|
| Gross Area = | The sum of all areas on all floors of a building included within the outside faces of its exterior walls, including floor penetration areas, however insignificant, for circulation and shaft areas that connect one floor to another. (Note: Gross Area was further defined by the Board of Regents as being from one drip edge of a building to the other, because the roof must also be maintained.) |
| Assignable Area = | The sum of all areas on all floors of a building assigned to, or available for assignment to, an occupant or specific use. |
| Circulation Area = | The sum of all areas on all floors of a building required for physical access to some subdivision of space, whether physically bounded by partitions or not. |
| Mechanical Area = | The sum of all areas on all floors of a building used for public restrooms and designed to house mechanical equipment, utility services, and shaft areas. |
| Construction Area = | The sum of all areas on all floors of a building that cannot be occupied or put to use because of structural building features. |
| Custodial Area = | The sum of all areas on all floors of a building used for custodial supplies, sink rooms, and janitorial closets. |
| Net Usable Area = | The sum of all areas on all floors of a building either assigned to, or available for assignment to, an occupant or specific use, or necessary for the general operation of a building. |

Source of Definitions: National Center for Education Statistics, Postsecondary Education Facilities Inventory and Classification Manual, 1994 Table Prepared by Office of Institutional Research and Policy Analysis



PROFILE OF STUDENT BODY - FALL SEMESTER 1999 THROUGH FALL SEMESTER 2002

| | FALL Semester 1999 | FALL ¹ Semester 2000 | FALL ² Semester 2001 | FALL ³ Semester 2002 |
|----------------------------|--------------------------|---------------------------------------|---------------------------------------|---------------------------------------|
| TOTAL ENROLLMENT | 8755 | 8820 | 9238 | 9915 |
| | | | | |
| Classification | | 0044 | 0540 | |
| Freshman | 2191 1497 | 2244 1535 | 2518 1492 | 2689 |
| Sophomore Junior | 1497 | 1535 | 1625 | 1639 1583 |
| Senior | 2118 | 1970 | 2069 | 2240 |
| Graduate | 1049 | 1229 | 1230 | 1430 |
| Doctorate | 69 | 80 | 64 | 70 |
| Learning Support | 205 | 67 | 122 | 162 |
| Transient | 99 | 104 | 118 | 102 |
| | | | | |
| Geographic Location | | | | |
| Georgia Residents | 7720 | 7783 | 8238 | 8962 |
| Remainder of U.S. + | 851 | 832 | 784 | 740 |
| Territories and Trusts | 184 | 205 | 216 | 213 |
| Foreign | 184 | 203 | 210 | 213 |
| | | | | |
| Sex | | | | |
| Male | 3318 | 3297 | 3434 | 3575 |
| Female | 5437 | 5523 | 5804 | 6340 |
| | | | | |
| Racial Composition | | | | |
| White Male | 2583 | 2529 | 2669 | 2749 |
| White Female | 3976 | 4097 | 4255 | 4714 |
| Black Male | 606 | 613 | 600 1215 | 654 |
| Black Female Other Male | 1247 129 | 1218 155 | 1315 165 | 1375 172 |
| Other Female | 214 | 208 | 234 | 251 |
| | | | | |
| New Students | | | | |
| New Students Total | 2058 | 2233 | 2515 | 2730 |
| Freshman | 2058 1296 | 2233 1413 | 1652 | 1685 |
| Sophomore | 227 | 224 | 224 | 272 |
| Junior | 208 | 200 | 263 | 236 |
| Senior | 70 | 68 | 56 | 61 |
| Graduate | 154 | 218 | 192 | 355 |
| Doctorate | 2 | 21 | 0 | 0 |
| Learning Support | 41 | 24 | 61 | 56 |
| Transient | 60 | 65 | 67 | 65 |
| | | | | |
| Attendance Status⁴ | | | | |
| Full-Time | 6238 | 6130 | 6601 | 7038 |
| Part-Time | 2517 | 2690 | 2637 | 2877 |

¹Increase of 0.74% over Fall 1999

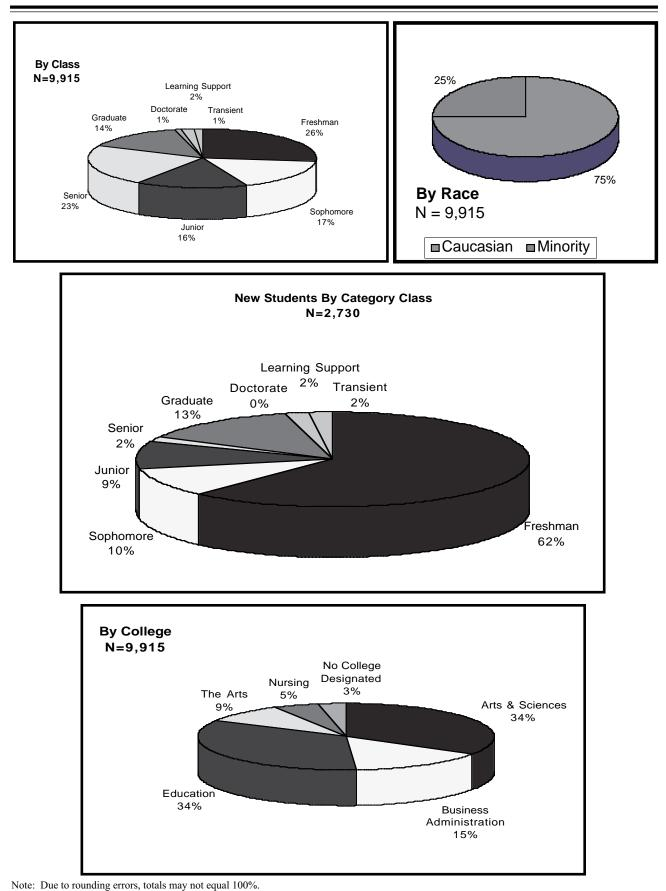
²Increase of 4.74% over Fall 2000

³Increase of 7.33% over Fall 2001

⁴Full-Time for semester system is defined as 12 credit hours for undergraduates and 9 credit hours for graduates. The total headcount is based on the VSU data that includes students enrolled for zero credit hours and enrolled in the official cooperative work study programs.

SOURCE: Semester Enrollment Analysis, prepared by Office of the Registrar and the MIS/Information Technology of VSU.

DISTRIBUTION OF STUDENTS - FALL SEMESTER 2002



| COLLEGE | FY 1999-00 Number Enrolled | FY 2000-01 Number Enrolled | FY 2001-02 Number Enrolled | FY 2002-03 Number Enrolled |
|-------------------------|----------------------------------|----------------------------------|----------------------------------|----------------------------------|
| | Enroned | Enroned | Enroned | Enrolled |
| | | | | |
| ARTS | | | | |
| Summer Total | 321 | 369 | 383 | 375 |
| Undergraduates | 306 | 352 | 365 | 359 |
| Graduates | 15 | 17 | 18 | 16 |
| Transient | 0 | 0 | 0 | 0 |
| Fall Total | 753 | 871 | 874 | 902 |
| Undergraduates | 743 | 856 | 861 | 891 |
| Graduates | 10 | 13 | 13 | 11 |
| Transient | 0 | 2 | 0 | 0 |
| Spring Total | 796 | 827 | 813 | 849 |
| Undergraduates | 780 | 814 | 799 | 838 |
| Graduates | 16 | 13 | 14 | 11 |
| Transient | 0 | 0 | 0 | 0 |
| | | | | |
| ARTS AND SCIENCES | | | | |
| Summer Total | 1,525 | 1,480 | 1,545 | 1,583 |
| Undergraduates | 1,230 | 1,196 | 1,239 | 1,286 |
| Graduates | 139 | 147 | 150 | 148 |
| Transient | 156 | 137 | 156 | 149 |
| Fall Total | 3,167 | 3,127 | 3,260 | 3,415 |
| Undergraduates | 2,883 | 2,844 | 2,961 | 3,136 |
| Graduates | 188 | 188 | 192 | 183 |
| Transient | 96 | 95 | 107 | 96 |
| Spring Total | 2,883 | 2,860 | 3,055 | 3,172 |
| Undergraduates | 2,594 | 2,547 | 2,778 | 2,882 |
| Graduates | 186 | 189 | 179 | 196 |
| Transient | 103 | 124 | 98 | 94 |
| | | | | |
| BUSINESS ADMINISTRATION | | | | |
| Summer Total | 708 | 754 | 738 | 766 |
| Undergraduates | 671 | 717 | 689 | 714 |
| Graduates | 35 | 37 | 45 | 47 |
| Transient | 2 | 0 | 4 | 5 |
| Fall Total | 1,384 | 1,387 | 1,477 | 1,440 |
| Undergraduates | 1,332 | 1,339 | 1,420 | 1,393 |
| Graduates | 51 | 45 | 52 | 43 |
| Transient | 1 | 3 | 5 | 4 |
| Spring Total | 1,332 | 1,356 | 1,392 | 1,359 |
| Undergraduates | 1,287 | 1,295 | 1,333 | 1,317 |
| Graduates | 45 | 56 | 57 | 40 |
| Transient | 0 | 5 | 2 | 2 |
| EDUQATION: | | | | |
| | 4 694 | 4 656 | 4 000 | 4 000 |
| Summer Total | 1,631 | 1,656 | 1,883 | 1,802 |
| Undergraduates | 1,000 | 959 | 1,031 | 1,095 |
| Graduates | 628 | 696 | 848 | 701 |
| Transient | 3 | 1 | 4 | 6 |
| Fall Total | 2,805 | 2,945 | 2,997 | 3,371 |
| Undergraduates | 2,048 | 1,983 | 2,054 | 2,237 |
| Graduates | 755 | 959 | 939 | 1,133 |
| Transient | 2 | 3 | 4 | 1 |

COLLEGE ENROLLMENT BY SEMESTER - FISCAL YEARS 1999/00 THROUGH 2002/03

| COLLEGE EDUCATION, CONTINUED | FY 1999-00 Number Enrolled | FY 2000-01 Number Enrolled | FY 2001-02 Number Enrolled | FY 2002-03 Number Enrolled |
|---------------------------------|----------------------------------|----------------------------------|----------------------------------|----------------------------------|
| Spring Total | 2,904 | 2,879 | 2,969 | 3,460 |
| Undergraduates | 1,965 | 1,894 | 2,014 | 2,198 |
| Graduates | 931 | 979 | 950 | 1,261 |
| Transient | 8 | 6 | 5 | 1 |
| NURSING | | | | |
| Summer Total | 129 | 142 | 156 | 183 |
| Undergraduates | 105 | 122 | 140 | 170 |
| Graduates | 21 | 17 | 12 | 11 |
| Transient | 3 | 3 | 4 | 2 |
| Fall Total | 366 | 341 | 433 | 520 |
| Undergraduates | 327 | 318 | 407 | 493 |
| Graduates | 39 | 22 | 24 | 26 |
| Transient | 0 | 1 | 2 | 1 |
| Spring Total | 335 | 355 | 428 | 532 |
| Undergraduates | 302 | 333 | 405 | 509 |
| Graduates | 30 | 20 | 22 | 21 |
| Transient | 3 | 2 | 1 | 2 |
| MISCELLANEOUS* | | | | |
| Summer Total | 154 | 164 | 100 | 127 |
| Undergraduates | 114 | 99 | 57 | 78 |
| Graduates | 40 | 65 | 43 | 49 |
| Transient | 0 | 0 | 0 | 0 |
| Fall Total | 280 | 149 | 197 | 267 |
| Undergraduates | 205 | 67 | 123 | 163 |
| Graduates | 75 | 82 | 74 | 104 |
| Transient | 0 | 0 | 0 | 0 |
| Spring Total | 229 | 159 | 219 | 280 |
| Undergraduates | 155 | 80 | 147 | 180 |
| Graduates | 74 | 79 | 72 | 100 |
| Transient | 0 | 0 | 0 | 0 |
| TOTAL UNIVERSITY ENROL | LMENT | | | |
| Summer Total | 4,468 | 4,565 | 4,805 | 4,836 |
| Undergraduates | 3,426 | 3,445 | 3,521 | 3,702 |
| Graduates | 878 | 979 | 1,116 | 972 |
| Transient | 164 | 141 | 168 | 162 |
| Fall Total | 8,755 | 8,820 | 9,238 | 9,915 |
| Undergraduates | 7,538 | 7,407 | 7,826 | 8,313 |
| Graduates | 1,118 | 1,309 | 1,294 | 1,500 |
| Transient | 99 | 104 | 118 | 102 |
| Spring Total | 8,479 | 8,436 | 8,876 | 9,652 |
| Undergraduates | 7,083 | 6,963 | 7,476 | 7,924 |
| Graduates | 1,282 | 1,336 | 1,294 | 1,629 |
| Transient | 114 | 137 | 106 | 99 |

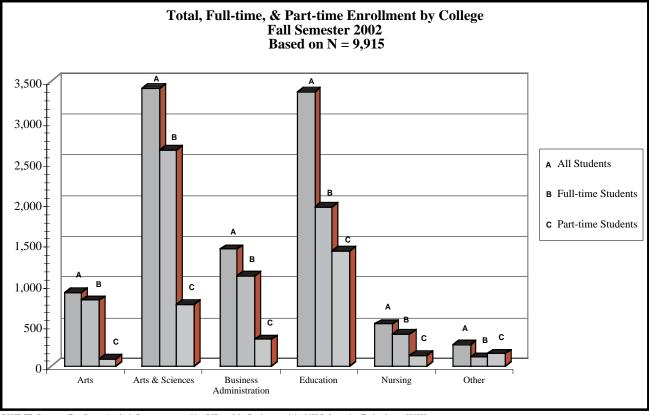
COLLEGE ENROLLMENT BY SEMESTER - FISCAL YEARS 1999/00 THROUGH 2002/03

*Includes Non-Degree, Learning Support, and Social Work Students
 Source: Semester Enrollment Analysis; prepared by the Office of the Registrar and the MIS/Information

2002-2003 FULL-TIME & PART-TIME ENROLLMENT BY COLLEGE

| Enrollment for All Students | | | | | | | |
|-----------------------------|-----------|---------|-----------|--|--|--|--|
| COLLEGE | Summer 02 | Fall 02 | Spring 03 | | | | |
| Arts | 375 | 902 | 849 | | | | |
| Arts & Sciences | 1,583 | 3,415 | 3,172 | | | | |
| Business Administration | 766 | 1,440 | 1,359 | | | | |
| Education | 1,802 | 3,371 | 3,460 | | | | |
| Nursing | 183 | 520 | 532 | | | | |
| Miscellaneous | 127 | 267 | 280 | | | | |
| Total | 4,836 | 9,915 | 9,652 | | | | |

| Full-t | ime Student Enro | Part-time S | llment | | | |
|--------------------------------|------------------|-------------|-----------|-----------|---------|-----------|
| COLLEGE | Summer 02 | Fall 02 | Spring 03 | Summer 02 | Fall 02 | Spring 03 |
| Arts | 16 | 810 | 723 | 359 | 92 | 126 |
| Arts & Sciences | 190 | 2,660 | 2,340 | 1,393 | 755 | 832 |
| Business Administration | 80 | 1,111 | 1,017 | 686 | 329 | 342 |
| Education | 282 | 1,953 | 1,886 | 1,520 | 1,418 | 1,574 |
| Nursing | 8 | 392 | 380 | 175 | 128 | 152 |
| Miscellaneous | 11 | 112 | 131 | 116 | 155 | 149 |
| Total | 587 | 7,038 | 6,477 | 4,249 | 2,877 | 3,175 |

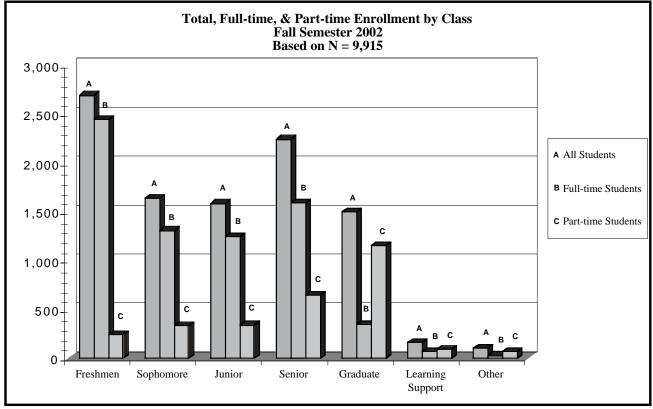


SOURCE: Semester Enrollment Analysis Reports, prepared by Office of the Registrar and the MIS/Information Technology of VSU. Information obtained from number of total students in each classification reported in the Majors Summary Report for All Students

2002-2003 FULL-TIME & PART-TIME ENROLLMENT BY CLASS

| Enrollment for All Students | | | | | | | |
|-----------------------------|-----------|---------|-----------|--|--|--|--|
| CLASS | Summer 02 | Fall 02 | Spring 03 | | | | |
| Freshmen | 469 | 2,689 | 1,923 | | | | |
| Sophomore | 705 | 1,639 | 1,836 | | | | |
| Junior | 875 | 1,583 | 1,665 | | | | |
| Senior | 1,575 | 2,240 | 2,320 | | | | |
| Graduate | 972 | 1,500 | 1,629 | | | | |
| Learning Support | 78 | 162 | 180 | | | | |
| Other (Transient) | 162 | 102 | 99 | | | | |
| Total | 4,836 | 9,915 | 9,652 | | | | |

| Fu | III-time Student En | rollment | | Part-time S | tudent Enrol | llment |
|-------------------|---------------------|----------|-----------|-------------|--------------|-----------|
| CLASS | Summer 02 | Fall 02 | Spring 03 | Summer 02 | Fall 02 | Spring 03 |
| Freshmen | 24 | 2,444 | 1,634 | 445 | 245 | 289 |
| Sophomore | 62 | 1,308 | 1,462 | 643 | 331 | 374 |
| Junior | 71 | 1,244 | 1,284 | 804 | 339 | 381 |
| Senior | 177 | 1,591 | 1,618 | 1,398 | 649 | 702 |
| Graduate | 243 | 348 | 353 | 729 | 1,152 | 1,276 |
| Learning Support | 8 | 73 | 97 | 70 | 89 | 83 |
| Other (Transient) | 2 | 30 | 29 | 160 | 72 | 70 |
| Total | 587 | 7,038 | 6,477 | 4,249 | 2,877 | 3,175 |



SOURCE: Semester Enrollment Analysis Reports, prepared by Office of the Registrar and the MIS/Information Technology of VSU. Information obtained from number of full-time and part-time students reported in the Majors Summary Report for All Students.

| | AVERAGE SCHOLASTIC APTITUDE TEST (SAT) SCORES | | | | | | | | | | | | | |
|------------------------------------|--|--------|------|-------|------|--------|------|-------|--|--|--|--|--|--|
| CLASSIFICATION FALL 2001 FALL 2002 | | | | | | | | | | | | | | |
| New VSU | N | Verbal | Math | Total | Ν | Verbal | Math | Total | | | | | | |
| Undergraduates | 1471 | 563 | 530 | 1093 | 1588 | 512 | 505 | 1017 | | | | | | |
| New Freshmen | 1404 | 510 | 506 | 1018 | 1444 | 514 | 507 | 1021 | | | | | | |
| New Sophomores | 48 | 539 | 520 | 1059 | 106 | 492 | 480 | 973 | | | | | | |
| New Juniors | 17 | 546 | 512 | 1058 | 33 | 510 | 506 | 1015 | | | | | | |
| New Seniors | 2 | 640 | 565 | 1205 | 5 | 472 | 508 | 980 | | | | | | |

| | | GRADE POINT AVERAGES (GPA) | | | | | | | | | | | |
|-------------------|------------------------|----------------------------|-------------------|------|---------------|---------------|------------|-------------|---------------|---------------|------------|-------------|--|
| CLASSIFICATION | F | FALL 20 | 000 | | 1 | FALL 2 | 001 | | F | FALL 2002 | | | |
| | Undergraduate N GPA | | Graduate N GPA | | Undergra N | aduate GPA | Gradu N | uate GPA | Undergra N | aduate GPA | Gradu N | uate GPA | |
| All VSU Students* | 7510 | 2.77 | 1310 | 3.75 | 7939 | 2.80 | 1299 | 3.76 | 8414 | 2.83 | 1501 | 3.74 | |
| COLLEGES** | | | | | | | | | | | | | |
| Arts | 856 | 2.76 | 13 | 3.82 | 407 | 2.82 | 24 | 3.83 | 891 | 2.83 | 11 | 3.71 | |
| Arts & Sciences | 2844 | 2.66 | 188 | 3.62 | 2961 | 2.69 | 192 | 3.63 | 3136 | 2.73 | 183 | 3.63 | |
| Business Admin. | 1339 | 2.70 | 45 | 3.51 | 1420 | 2.73 | 52 | 3.53 | 1393 | 2.79 | 43 | 3.54 | |
| Education | 1983 | 2.89 | 959 | 3.78 | 2054 | 2.95 | 939 | 3.79 | 2237 | 2.94 | 1133 | 3.77 | |
| Nursing | 318 | 2.99 | 22 | 3.69 | 407 | 3.00 | 24 | 3.68 | 493 | 2.99 | 26 | 3.66 | |
| Miscellaneous | 67 | 2.51 | 82 | 3.60 | 123 | 2.51 | 74 | 3.57 | 163 | 2.52 | 104 | 3.65 | |
| GENDER* | | | | | | | | | | | | | |
| Males | 3012 | 2.66 | 285 | 3.73 | 3171 | 2.70 | 263 | 3.73 | 3317 | 2.73 | 258 | 3.69 | |
| Females | 4498 | 2.84 | 1025 | 3.75 | 4768 | 2.87 | 1036 | 3.77 | 5097 | 2.90 | 1243 | 3.75 | |

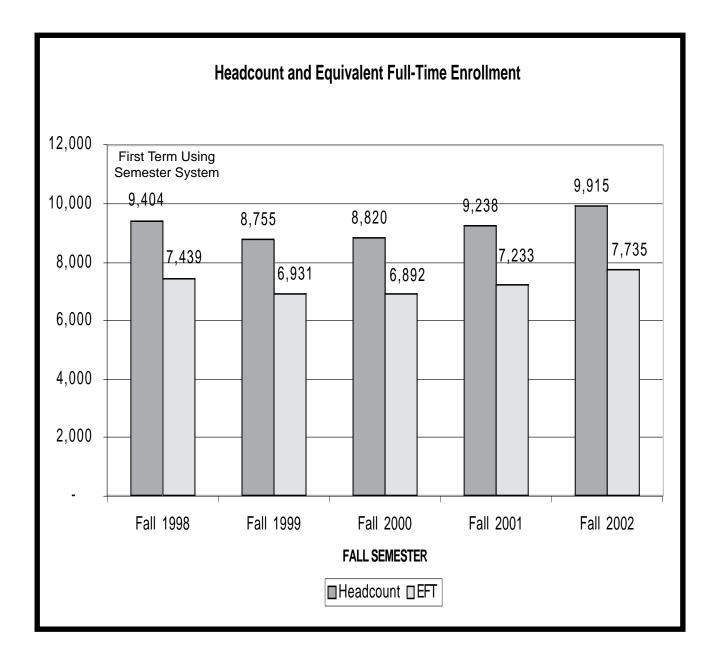
*Totals are based on Gender - Transients Included

**Totals are based on Major Summary Current Students - Transients Not Included

NOTE: These SAT scores are from an internal database and therefore can not be compared to SAT scores from previous years.

SOURCE: SAT scores - Internal data base. GPA - Semester Enrollment Analysis, prepared by Office of the Registrar and the MIS/Information Technology of VSU.

HEADCOUNT AND EQUIVALENT FULL-TIME ENROLLMENT FALL SEMESTER 1998 THROUGH FALL SEMESTER 2002

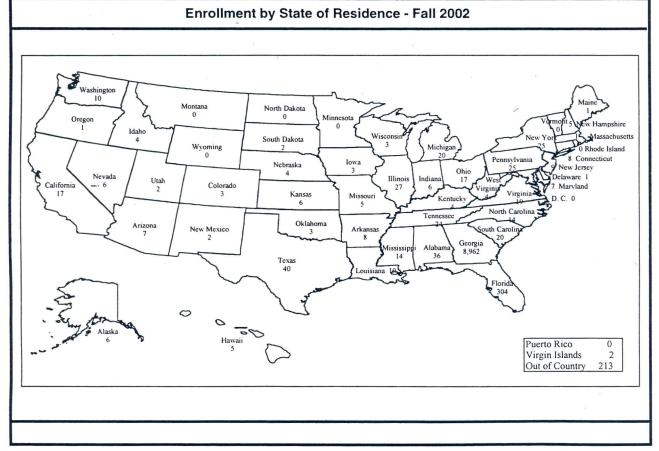


SOURCE: Semester Enrollment Analysis Reports, prepared by Office of the Registrar and the MIS/Information Technology of VSU, page 3.

TRANSFER STUDENTS FY 2002

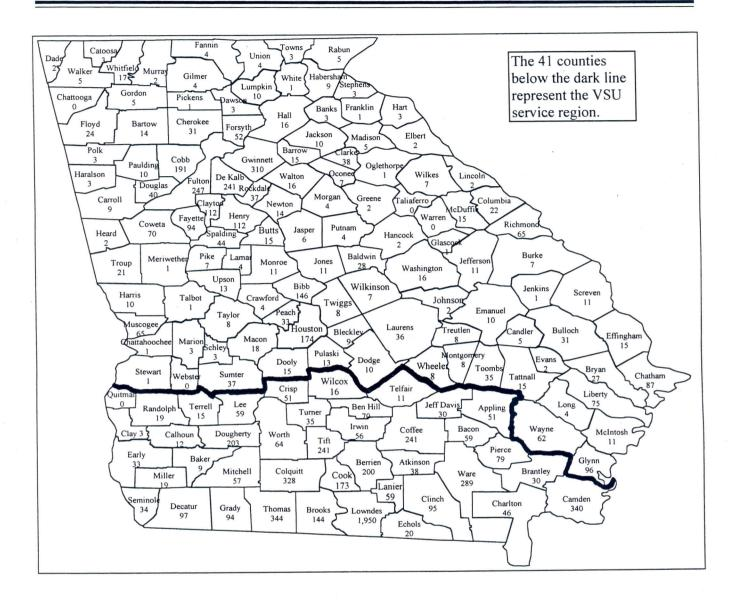
ENROLLMENT BY STATE - FALL 2002

| | | Unde | rgraduate | Student Tra | nsfer Report 2001-2002 | | | | |
|--|--|---------------------|-------------------------------------|----------------------------------|--------------------------------------|--|---|-------------------------------------|----------------------------------|
| | | # Tranferri | ng In To This From | s Institution | | | # Tranferring In To This Instit From | | |
| | # Transferring Out From This Institution To Other USG Institutions | USG Institutions | In-State Non-USG Institutions | Out-of- State Institutions | | # Transferring Out From This Institution To Other USG Institutions | USG Institutions | In-State Non-USG Institutions | Out-of- State Institutions |
| Research Universities | | | | | State Colleges | | | | |
| Georgia Institute of Technology | 295 | 631 | 91 | 293 | Dalton State College | 232 | 94 | 172 | 180 |
| Georgia State University | 680 | 1,734 | 561 | 1,416 | Macon State College | 287 | 364 | 131 | 255 |
| Medical College of Georgia | 12 | 269 | 39 | 46 | State Colleges Total | 519 | 458 | 303 | 435 |
| University of Georgia | 578 | 1,976 | 701 | 669 | | | | | |
| Research Universities Total | 1,565 | 4,610 | 1,392 | 2,424 | Two-Year Colleges | | | | |
| | | | | | Abraham Baldwin Agricultural College | 470 | 104 | 38 | 50 |
| Regional Universities | | | | | Atlanta Metropolitan College | 224 | 111 | 58 | 121 |
| Georgia Southern University | 1,048 | 824 | 142 | 366 | Bainbridge College | 169 | 28 | 17 | 23 |
| Valdosta State University | 517 | 649 | 181 | 355 | Coastal Georgia Community College | 236 | 122 | 44 | 118 |
| Regional Universities Total | 1,565 | 1,473 | 323 | 721 | Darton College | 344 | 233 | 83 | 153 |
| | | | | | East Georgia College | 387 | 88 | 32 | 22 |
| State Universities | | | | | Floyd College | 302 | 239 | 120 | 174 |
| Albany State University | 199 | 109 | 25 | 47 | Gainesville College | 463 | 212 | 171 | 187 |
| Armstrong Atlantic State University | 267 | 304 | 130 | 415 | Georgia Perimeter College | 2,122 | 1,181 | 261 | 1,948 |
| Augusta State University | 282 | 231 | 176 | 429 | Gordon College | 528 | 215 | 21 | 121 |
| Clayton College and State University | 357 | 522 | 135 | 415 | Middle Georgia College | 393 | 118 | 5 | 103 |
| Columbus State University | 187 | 178 | 100 | 401 | South Georgia College | 206 | 73 | 14 | 27 |
| Fort Valley State University | 148 | 50 | 23 | 50 | Waycross College | 175 | 45 | 13 | 26 |
| Georgia College and State University | 343 | 343 | 142 | 107 | Two-year College Total | 6,019 | 2,769 | 877 | 3,073 |
| Georgia Southwestern State University | 170 | 211 | 18 | 64 | | | | | |
| Kennesaw State University | 597 | 1,024 | 403 | 1,063 | | | | | |
| North Georgia College and State University | | 301 | 81 | 89 | System Totals | 13,400 | 13,400 | 4,389 | 10,221 |
| Savannah State University | 140 | 48 | 32 | 65 | | | | | |
| Southern Polytechnic State University | 201 | 310 | 80 | 170 | | | | | |
| State University of West Georgia | 600 | 459 | 149 | 253 | | | | | |
| State Universities Total | 3,732 | 4,090 | 1,494 | 3,568 | | | | | |



SOURCE: Transfer data from Board of Regents University System of Georgia, 2001-2002 Undergraduate Student Transfer Report. Enrollment Data from Semester Enrollment Analysis, prepared by Office of the Registrar and the MIS/Information Technology of VSU.

ENROLLMENT BY GEORGIA COUNTIES - FALL SEMESTER 2002

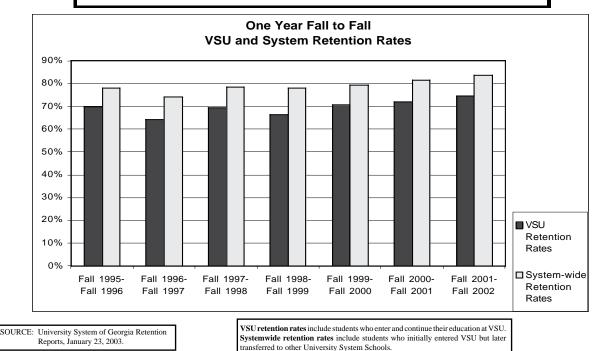


TOTAL Georgians Enrolled = 8,962

Source: Semester Enrollment Analysis, Prepared by the Office of the Registrar and the MIS/Information Technology of VSU

Retention Rates First Time Full Time Freshmen Fall 1995/1996 to Fall 2001/2002

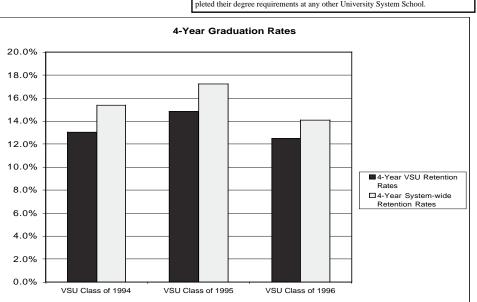
| Years | Number Enrolled At VSU | Number Enrolled At VSU | VSU Retention Rates | VSU System- wide Retention Rates |
|------------|------------------------------|------------------------------|---------------------------|--|
| | | | | |
| Fall 1995 | 1665 | 4404 | | 70.00/ |
| Fall 1996 | | 1164 | 69.9% | 78.0% |
| Fall 1996 | 1838 | | | |
| Fall 1997 | 1000 | 1181 | 64.3% | 74.3% |
| | | 1101 | 01.070 | 7 1.0 /0 |
| Fall 1997 | 1594 | | | |
| Fall 1998 | | 1106 | 69.4% | 78.7% |
| | | | | |
| Fall 1998 | 1300 | | | |
| Fall 1999 | | 861 | 66.2% | 78.0% |
| | | | | |
| Fall 1999 | 1177 | 0.24 | 70.00/ | 70 50/ |
| Fall 2000 | | 831 | 70.6% | 79.5% |
| Fall 2000 | 788 | | | |
| Fall 2000 | 100 | 567 | 72.0% | 81.6% |
| 1 0.1 2001 | | 201 | . 2.070 | 0070 |
| Fall 2001 | 1534 | | | |
| Fall 2002 | | 1147 | 74.8% | 83.7% |
| | | | | |

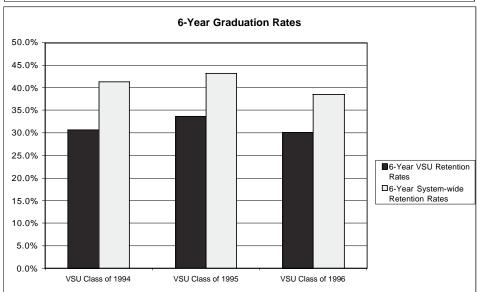


PAGE 24

| Class | First Time Full Time Freshmen | 4-Year VSU Graduation Rates | VSU 4-Year System- wide Graduation Rates | 6-Year VSU Graduation Rates | VSU 6-Year System- wide Graduation Rates |
|-------|-------------------------------------|--------------------------------------|---|--------------------------------------|---|
| 1994 | 1459 | 13.0% | 15.4% | 30.8% | 41.3% |
| 1995 | 1689 | 14.9% | 17.2% | 33.6% | 43.1% |
| 1996 | 1829 | 12.5% | 14.1% | 30.1% | 38.6% |

SOURCE: University System of Georgia Graduation Reports, March 13, 2003. VSU graduation rates include students who entered and completed their degree requirements at VSU. Systemwide graduation rates include students who initially entered VSU but completed their degree requirements at any other University System School.





STUDENT FINANCIAL AID - FISCAL YEARS 2000 THROUGH 2003

| | | FISCAL | YEARS | |
|---|--------------|--------------|----------------|--------------|
| Source of Financial Aid | FY 2000 | FY 2001 | FY 2002 | FY 2003 |
| | | | | |
| Federal Direct Loan | \$22,350,338 | \$22,169,692 | \$23,485,036 | \$26,599,174 |
| State Guaranteed | \$3,513 | \$6,416 | \$6,173 | \$2,258 |
| Private Loan | \$58,893 | \$78,551 | \$61,042 | \$166,370 |
| Subtotal | \$22,412,744 | \$22,254,659 | \$23,552,251 | \$26,767,802 |
| SCHOLARSHIPS | | | | |
| State Governor's Honors | | | | |
| | \$0 | \$107,890 | \$113,405 | \$102,843 |
| Regent's Opportunity | \$0 | \$16,660 | \$20,000 | \$18,650 |
| Institutional | \$863,090 | \$842,850 | \$992,427 | \$1,010,136 |
| Scholarship for Disadvantaged Students | \$ 0 | * ~ | #00.074 | \$ \$ |
| | \$0 | \$0 | \$22,371 | \$0 |
| HOPE Scholarship | \$5,964,891 | \$7,906,469 | \$9,620,839 | \$11,019,105 |
| Private | \$452,124 | \$653,036 | \$656,368 | \$711,087 |
| Subtotal | \$7,280,105 | \$9,526,905 | \$11,425,410 | \$12,861,821 |
| GRANTS | | | | |
| LEAP | \$0 | \$0 | \$43,263 | \$40,448 |
| Pell Grant | \$4,401,136 | \$4,561,788 | \$5,672,631 | \$6,864,210 |
| S.E.O.G. | \$296,925 | \$185,949 | \$242,891 | \$297,125 |
| Vocational Rehabilitation | \$226,801 | \$258,306 | \$331,099 | \$322,186 |
| Subtotal | \$4,924,862 | \$5,006,043 | \$6,289,884 | \$7,523,969 |
| College Work Study | \$371,879 | \$381,502 | \$398,225 | \$419,934 |
| Graduate Assistants | \$190,963 | \$307,987 | \$304,611 | \$310,834 |
| Student Assistants | \$1,511,664 | \$1,659,262 | \$1,656,007 | \$1,830,285 |
| Subtotal | \$2,074,506 | \$2,348,751 | \$2,358,843 | \$2,561,053 |
| PROFESSIONAL SCHOLARSH | IPS | | | |
| ROTC | \$0 | \$28,751 | \$42,455 | \$37,766 |
| HOPE Promise | \$75,000 | \$131,414 | \$273,150 | \$334,500 |
| HOPE Teacher | \$110,300 | \$101,000 | \$108,000 | \$230,250 |
| Subtotal | \$185,300 | \$261,165 | \$423,605 | \$602,516 |
| VA EDUCATIONAL BENEFITS | | | | |
| Subtotal | \$2,950,500 | \$2,101,000 | \$2,500,000 | \$2,875,300 |
| GRAND TOTAL | \$39,828,017 | \$41,498,523 | \$46,549,993 | \$53,192,461 |

Note: Information may not match previous years' fact books. New data has been submitted for Vocational Rehabilitation. A few scholarships have been reorganized and formulas for grand totals and subtotals have been corrected.

Source: VSU Office of Financial Aid, August 2003

e

| STATUS OF APPLICANT | FALL-98 | FALL-99 | FALL-00 | FALL-01 | FALL-02 |
|--|---------|---------|---------|---------|---------|
| Total New Undergraduate Applicants | 6474 | 5532 | 5624 | 5964 | 6522 |
| Total New Freshmen Applicants | 4903 | 4175 | 4304 | 4532 | 5041 |
| Total New Transfer Applicants | 1571 | 1357 | 1320 | 1432 | 1481 |
| Percentage of Applicants Accepted | 64% | 64% | 67% | 67% | 67% |
| Percentage of Accepted Applicants Enrolled | 49.9% | 54% | 53% | 58% | 54% |
| Total Freshmen Applicants Rejected | 607 | 454 | 494 | 871 | 640 |
| Total Transfer Applicants Rejected | 94 | 77 | 92 | 87 | 112 |
| Total Cancelled Applications | 94 | 77 | 92 | 306 | 355 |

Admissions Application Statistics - Fall Semesters 1998 - 2002

Note: New Developmental Studies Applicants are included in Total New Freshmen Applicants.

Continuing Education Programs Fiscal Years 2001-2003 Categories I and II

| Fiscal Year | Number of Programs | Number of Participants | Number of Hours | Number of CEU's |
|-------------|--------------------|------------------------|-----------------|-----------------|
| 2000-2001 | 387 | 4,745 | 29,934 | 2,993 |
| 2001-2002 | 477 | 7,113 | 51,578 | 5,158 |
| 2002-2003 | 573 | 7,078 | 54,462 | 5,446 |

Note: The Continuing Education Unit (CEU) is defined as ten contact hours of participation in a qualified continuing education program. The CEU is recognized as the national standard for measuring an individual's participation in and an institution's production of non-credit programs. Category I program activities are designed to enhance occupational skills and individual permanent records and transcripts are maintained. Category II program activities are designed primarily for personal enrichment and are social, cultural or recreational in nature. No permanent individual records or transcripts are maintained.

Source: Valdosta State University Admissions Office, 2003; and Valdosta State University Public Services Office, 2003

| Fall 2002 | 0 | FF CAM | PUS CO | URSES | | Fall 2002 | DISTA | DISTANCE LEARNING (GSAMS) | | | | |
|-------------------------------|-----------|----------|---------|-----------|---------|---------------------|---------------|---------------------------|---------|------------|---------|--|
| | | Number | Number | Number of | fNumber | | | Number | Number | Number of | Numbe | |
| | | of | of | Credit | of | | | of | of | Credit | of | |
| Degree | Location | Students | Courses | Hours | Faculty | Degree | Location | Students | Courses | Hours* | Faculty | |
| | | | | | | | | | | | | |
| Technical & | Albany | 49 | 3 | 441 | 3 | Nursing | Waycross | 2 | 3 | 18 | 3 | |
| Industrial Ed. | Kings Bay | 117 | 11 | 3,663 | 8 | (Bachelors) | Tifton | 3 | 3 | 27 | | |
| (Bachelors) | Moody | 26 | 3 | 234 | 3 | | Kings Bay | 3 | 3 | 27 | | |
| | | | | | | | | | | | | |
| Early Childhood | Waycross | 296 | 11 | 9,768 | 8 | Nursing | Waycross | 6 | 3 | 54 | 3 | |
| Education (Bachelors) | | | | | | (Masters) | Tifton | 2 | 3 | 18 | | |
| | | | | | | | | | | | | |
| Political Science (Bachelors) | Kings Bay | 49 | 8 | 1176 | 2 | Business | Waycross | 9 | 3 | 81 | 3 | |
| Criminal Justice | | 96 | 12 | 3456 | 7 | Administration | Douglas | 7 | 3 | 63 | | |
| | | | | | | (Bachelors) | Bainbridge | 12 | 3 | 108 | | |
| Public Admin. | Kings Bay | 26 | 5 | 390 | 4 | | | | | | | |
| (Masters) | Moody | 106 | 9 | 2,862 | 7 | | | | | | | |
| | | | | | | * Credit hours are | | | , , | | | |
| Vocational | Albany | 19 | 2 | 114 | 2 | each cycle course | | | | ourse, the | en | |
| Education (Masters) | Kings Bay | 31 | 2 | 186 | 12 | totaling. May inclu | de non-cycl | e stude | nts. | | | |
| | | | | | | Note: Course is se | ent to each I | ocation | at the | same tim | e - | |

OFF-CAMPUS PROGRAMS FALL 2002

- -

only 1 instructor is needed for each course.

DEGREES CONFERRED BY SEMESTER IN EXTERNAL PROGRAMS FY 2002 AND FY 2003

| Degrees | Associate of Arts | Indu | e, Technica Istrial Educa (Bachelors) | ation | Fine Arts (Bachelors) | General Studies (Bachelors) | dies (Bachelors) Work Administration | | | | tional | ITED Education (Masters) | | | |
|-----------------|----------------------|--------|---|-------|-----------------------------|-----------------------------------|--------------------------------------|-----------|----------|--------|-----------|--------------------------------|--------|-----------|-----------|
| Location | Kings Bay | Albany | Kings Bay | Moody | Kings Bay | Kings Bay | Douglas | Kings Bay | Waycross | Albany | Kings Bay | Moody | Albany | Kings Bay | Kings Bay |
| Total - FY 2002 | 4 | 7 | 12 | 6 | 5 | 2 | 1 | 0 | 2 | 10 | 0 | 41 | 5 | 0 | 0 |
| Summer 2001 | 0 | 2 | 2 | 2 | 1 | 2 | 0 | 0 | 0 | 5 | 0 | 11 | 1 | 0 | 0 |
| Fall 2001 | 1 | 5 | 4 | 2 | 3 | 0 | 1 | 0 | 2 | 0 | 0 | 15 | 4 | 0 | 0 |
| Spring 2002 | 3 | 0 | 6 | 2 | 1 | 0 | 0 | 0 | 0 | 5 | 0 | 15 | 0 | 0 | 0 |
| | | | | | | | | | | | | | | | |
| Total - FY 2003 | 69 | 13 | 34 | 5 | 25 | 6 | 0 | 3 | 1 | 0 | 3 | 32 | N/A | 2 | 2 |
| Summer 2002 | 25 | 1 | 13 | 1 | 7 | 1 | 0 | 0 | 0 | 0 | 0 | 9 | N/A | 2 | 1 |
| Fall 2002 | 23 | 5 | 10 | 1 | 16 | 4 | 0 | 2 | 1 | 0 | 0 | 8 | N/A | 0 | 0 |
| Spring 2003 | 21 | 7 | 11 | 3 | 2 | 1 | 0 | 1 | 0 | 0 | 3 | 15 | N/A | 0 | 1 |

Source: Valdosta State University Public Services Office, 2003

ACADEMIC INFORMATION

- **Credit Hour Production and Faculty Positions Earned**
- □ Number and Type of Degrees Conferred
- □ Academic Majors Offered
- **Degrees Conferred by College**
- Library Acquisitions
- **Computer Resources**
- The degree level distribution is: doctoral (1 percent), specialists (3 percent), master's (20 percent), bachelor's (71 percent), and associate (5 percent).

Valdosta

State

Jniversity

- Degrees conferred during FY 2003 totaled 1,875.
 - Doctoral
 11

 Specialists
 55

 Master's
 380

 Bachelor's
 1,334

 Associate
 95



CREDIT HOUR PRODUCTION & FACULTY POSITIONS EARNED BY COLLEGE & DEPARTMENT FISCAL YEARS 2001 THROUGH 2003

| | FY 2 | 2000-2001 | FY 2 | 2001-2002 | FY 2 | 2002-2003 |
|--------------------------------------|----------------|------------------------------|----------------|------------------------------|----------------|-----------------------------|
| | | | | | | |
| COLLEGE/ | Total | Total | Total | Total | Total | Total |
| DEPARTMENT | Credit Hour | Faculty | Credit Hour | Faculty | Credit Hour | Faculty |
| Level | Production | Positions | Production | Positions | Production | Positions |
| | (Semester) | Earned (12 hr/wk Formula) | (Semester) | Earned (12 hr/wk Formula) | (Semester) | Earned (12 hr/wk Formula |
| | (Gemester) | (12 m/wk i omidia) | (Gemester) | (12 m/wk i omidia) | (Gemester) | (12 m/wk i officia |
| ARTS | 23,797 | 41.013 | 24,345 | 41.926 | 24,755 | 42.873 |
| ART | 4,922 | 9.942 | 5,289 | 10.460 | 5,520 | 10.901 |
| Art | 3,815 | 7.660 | 3,725 | 7.338 | 3,795 | 7.483 |
| Art Education | 251 | 0.454 | 338 | 0.500 | 366 | 0.512 |
| Art History | 501 | 1.095 | 639 | 1.332 | 669 | 1.400 |
| Interior Design | 355 | 0.733 | 587 | 1.290 | 690 | 1.505 |
| COMMUNICATION ARTS | 12,644 | 20.543 | 13,450 | 21.959 | 13,190 | 21.915 |
| Communication | 6,935 | 9.658 | 7,628 | 10.560 | 7,051 | 9.725 |
| Dance | 481 | 0.901 | 634 | 1.079 | 494 | 0.931 |
| Telecommunications/Mass Media | 2,768 | 5.512 | 3,061 | 6.324 | 3,194 | 6.645 |
| Theatre Arts | 2,460 | 4.472 | 2,127 | 3.997 | 2,451 | 4.613 |
| MUSIC | 4,147 | 7.986 | 3,834 | 7.346 | 4,139 | 7.733 |
| Music Education | 524 | 0.884 | 495 | 0.788 | 726 | 1.114 |
| Music | 3,623 | 7.102 | 3,339 | 6.559 | 3,413 | 6.619 |
| PERSPECTIVES | 2,084 | 2.541 | 1,772 | 2.161 | 1,906 | 2.324 |
| ARTS & SCIENCES | 116,102 | 169.063 | 125.495 | 181.288 | 134.479 | 194.314 |
| AFRICAN AMERICAN STUDIES | 627 | 0.878 | 810 | 1.088 | 807 | 1.096 |
| BIOLOGY | 12,440 | 21.227 | 14,245 | 24.146 | 15,811 | 26.826 |
| CHEMISTRY | 4,388 | 7.855 | 4,977 | 8.778 | 5,784 | 10.197 |
| ELECTRONIC TECHNOLOGIES | 0 | 0.000 | 3 | 0.005 | 8 | 0.013 |
| ENGLISH | 0 18,957 | 23.377 | 21,707 | 26.673 | ° 22,519 | 27.607 |
| English | 17,779 | 21.597 | 20,391 | 24.681 | 21,297 | 25.745 |
| English as a 2nd language | 51 | 0.083 | 0 | 0.000 | 0 | 0.000 |
| Creative Writing | 471 | 0.673 | 183 | 0.000 | 162 | 0.239 |
| Journalism | 108 | 0.160 | 491 | 0.701 | 425 | 0.613 |
| Linguistics | 156 | 0.230 | 144 | 0.213 | 135 | 0.199 |
| Regents' Essay | 392 | 0.230 | 498 | 0.213 | 500 | 0.810 |
| GENERAL STUDIES | 6 | 0.009 | 9 | 0.014 | 72 | 0.089 |
| HISTORY | 9,426 | 11.869 | 9,372 | 11.601 | 10.066 | 12.437 |
| HONORS | 183 | 0.241 | 213 | 0.282 | 191 | 0.252 |
| MATH/COMPUTER SCIENCE | 17,360 | 24.387 | 19,436 | 27.605 | 21,402 | 30.608 |
| Computer Science | 4,569 | 8.287 | 4,508 | 8.602 | 4,666 | 9.014 |
| Mathematics | 12,791 | 16.100 | 14,928 | 19.003 | 16,736 | 21.593 |
| MODERN & CLASSICAL LANGUAGES | 6,472 | 10.965 | 7,102 | 11.694 | 7,328 | 12.234 |
| French | 866 | 1.422 | 900 | 1.477 | 1,003 | 12.234 |
| | 95 | 0.233 | 62 | 0.151 | 1,003 | 0.320 |
| Foreign Language Education German | 186 | 0.233 | 303 | 0.485 | 423 | 0.320 |
| | 138 | 0.298 | 168 | 0.485 | 144 | 0.230 |
| Japanese Latin | 741 | 1.186 | 675 | | 654 | 1.046 |
| | 41 | 0.067 | 162 | 1.080 | 303 | |
| Russian | 42 | | | 0.259 7.974 | | 0.485 |
| Spanish | 4,404 3,690 | 7.540 5.284 | 4,832 3,540 | 7.974 5.188 | 4,676 3,555 | 7.813 5.202 |
| OASIS | | | · · | | | |
| Dev. Studies-English | 196 924 | 0.318 | 132 | 0.214 1.647 | 192 | 0.311 1.789 |
| Dev. Studies-Math | | 1.498 | 1,016 | | 1,104 | |
| Dev. Studies-Reading | 84 | 0.136 | 44 | 0.071 | 28 | 0.045 |
| Regents' Reading | 750 | 1.216 | 978 | 1.585 | 837 | 1.357 |
| VSU Freshman Orientation | 1,736 | 2.117 | 1,370 | 1.671 | 1,394 | 1.700 |
| PERSPECTIVES | 4,464 | 5.444 | 4,356 | 5.312 | 3,900 | 4.756 |
| PHILOSOPHY | 3,162 | 4.354 | 2,928 | 4.033 | 3,780 | 5.056 |
| Philosophy Religious Studies | 2,601 561 | 3.540 0.813 | 2,283 645 | 3.121 0.913 | 2,865 915 | 3.825 1.231 |
| - | | | | | | |
| PHYSICS, ASTRON., & GEOSCIENCES | 9,002 | 15.563 | 9,214 | 15.639 | 10,193 | 16.938 |
| Astronomy | 1,122 | 1.833 | 1,516 | 2.446 | 1,924 | 3.107 |
| Engineering | 297 | 0.507 | 387 | 0.651 | 259 | 0.414 |
| Geography | 4,354 | 7.780 | 3,588 | 6.316 | 4,593 | 7.758 |
| Geology | 1,781 | 3.045 0.000 | 2,059 | 3.397 0.034 | 1,717 | 2.827 0.024 |
| Integrated Science | 0 | | 21 | | 15 | |
| Physics | 983 | 1.655 | 1,154 | 2.013 | 1,121 | 1.905 |
| Physical Science | 465 | 0.744 | 489 | 0.782 | 564 | 0.902 |
| POLITICAL SCIENCE | 9,634 | 14.140 | 10,713 | 15.369 | 12,116 | 17.226 |
| Legal Assistant Studies | 597 | 0.846 | 426 | 0.608 | 423 | 0.586 |
| Political Science | 7,392 | 9.232 | 8,590 | 10.571 | 9,853 | 12.097 |
| Public Administration | 1,645 | 4.062 | 1,697 | 4.190 | 1,840 | 4.543 |
| SCIENCE | 521 | 0.807 | 679 | 1.051 | 596 | 0.810 |
| SOCIOLOGY, ANTHRO., & CJ | 14,924 | 21.469 | 15,353 | 21.659 | 15,352 | 21.581 |
| Anthropology | 2,217 | 2.811 | 2,118 | 2.665 | 2,091 | 2.582 |
| Criminal Justice | 5,902 | 8.716 | 5,758 | 8.329 | 5,919 | 8.463 |
| Marriage & Family Therapy | 690 | 1.551 | 670 | 1.506 | 668 | 1.501 |
| Sociology | 6,115 | 8.392 | 6,807 | 9.159 | 6,674 | 9.035 |
| INTERNATIONAL STUDIES | 264 | 0.401 | 220 | 0.339 | 291 | 0.441 |
| WOMEN'S STUDIES | 582 | 0.793 | 618 | 0.813 | 708 | 0.944 |

CREDIT HOUR PRODUCTION & FACULTY POSITIONS EARNED BY COLLEGE & DEPARTMENT FISCAL YEARS 2001 THROUGH 2003

| SUBJESS ADMINISTRATION ACCOUNTING & FINANCE 28,59 8,199 40,910 11,009 28,740 7,569 41,480 10,716 25,537 33,392 Accounting Finance 2,121 3,283 1,374 3,056 5,143 1,028 MANACEMENT 10,272 1,558 1,0718 1,241 1,241 1,241 1,241 Distinger 2,761 6,380 4,047 6,221 4,429 5,921 Computer Mode System 1,272 1,558 0,718 1,387 1,241 5,826 1,703 MARKETINO & ECONMICS 4,305 6,252 4,680 5,336 4,329 6,528 MARKETINO & ECONMICS 4,305 6,252 4,680 0,378 1,33 1,33 1,33 1,33 1,33 1,33 1,33 1,33 1,33 1,33 1,33 1,33 1,33 1,33 1,33 1,33 1,34 1,39 1,34 1,39 1,34 1,39 1,34 1,39 1,34 1,39 1,34 1,39 1,34 1,39 </th <th></th> <th></th> <th></th> <th></th> <th></th> <th>1</th> <th>2002-2003</th> | | | | | | 1 | 2002-2003 |
|--|--------------------------------|-------------|---------------------------------------|------------|---------------------------------------|-------------|-----------------|
| DEPARTMENT Credit Hour Position Faculty Position Credit Hour Pasition Faculty Position Credit Hour Pasition Faculty Position Credit Hour Pasition Faculty Pasition Facul | COLLEGE/ | Total | Total | Total | Total | Total | Total |
| Lavel Production (Semester) Production (L1 hr/vk Formula) Production (Barmeder) Production (L2 hr/vk Formula) Production (Barmeder) Production (L2 hr/vk Formula) Pro | | | | | | | |
| Earned (Sameter) Earned (12 hr/sk Formu.) Earned (12 hr/s | | | | | , | | , |
| Samuster) (12 hr/sk Formula) (12 hr/sk Formul | 20101 | rioddolloll | | rioduolion | | 1 loudolion | |
| ACCOUNTING & FINANCE 8,199 11.005 7,569 10.716 7,15 14 7,008 Accounting 2,121 3,283 1,974 3,065 1,965 3,042 MANAGEMENT 10,827 15,568 10,716 15,419 1,221 1,4741 Business Administration 4,761 6,330 4,647 6,221 4,429 5,281 Computer Into, Syst. Management 4,262 1,723 1,164 1,287 1,286 1,737 MarkeTing 8,386 6,223 4,660 6,936 4,329 6,528 MarkeTing Or BUS, ADMIN 488 1,220 1568 0,378 459 1,132 BUSINESS & VOC. ED 6,211 6,552 6,661 5051 52,031 10,070 7,686 11,300 16,41 2,132 0,142 10,176 1,212 0,170 1,422 0,100 10,070 7,686 11,300 16,133 146,441 12,011 8,054 6,051 54,22 0,665 12,011 </td <td></td> <td>(Semester)</td> <td></td> <td>(Semester)</td> <td></td> <td>(Semester)</td> <td>(12 hr/wk Formu</td> | | (Semester) | | (Semester) | | (Semester) | (12 hr/wk Formu |
| ACCOUNTING & FINANCE 8,199 11.005 7,569 10.716 7,15 14 7,008 Accounting 2,121 3,283 1,974 3,065 1,965 3,042 MANAGEMENT 10,827 15,568 10,716 15,419 1,221 1,4741 Business Administration 4,761 6,330 4,647 6,221 4,429 5,281 Computer Into, Syst. Management 4,262 1,723 1,164 1,287 1,286 1,737 MarkeTing 8,386 6,223 4,660 6,936 4,329 6,528 MarkeTing Or BUS, ADMIN 488 1,220 1568 0,378 459 1,132 BUSINESS & VOC. ED 6,211 6,552 6,661 5051 52,031 10,070 7,686 11,300 16,41 2,132 0,142 10,176 1,212 0,170 1,422 0,100 10,070 7,686 11,300 16,133 146,441 12,011 8,054 6,051 54,22 0,665 12,011 </td <td></td> <td>_</td> <td>· · · · · · · · · · · · · · · · · · ·</td> <td></td> <td>· · · · · · · · · · · · · · · · · · ·</td> <td>_</td> <td>-</td> | | _ | · · · · · · · · · · · · · · · · · · · | | · · · · · · · · · · · · · · · · · · · | _ | - |
| Accounting Finance 6.078 8.260 5.595 7.660 5.148 7.057 MANAGEMENT 10.271 15.568 10.718 16.419 10.221 4.429 5.321 Management 4.761 6.300 4.647 6.221 4.429 5.321 Computer Info. Syst. Management 4.844 7.437 4.917 7.611 6.380 MARSTER OF BUS. ADMIN. 4.844 7.437 4.917 6.521 4.656 6.975 MARSTER OF BUS. ADMIN. VEB 51 0.126 153 0.376 142 0.444 PERSPECTIVES 56.211 9.835 6.252 4.656 6.975 4.03 6.224 MASTER OF BUS. ADMIN. VEB 51 0.126 153 0.376 122 11.42 BUSINESS A VOC: ED. 7.291 10.707 7.401 11.419 7.512 11.442 Business A Vocational Education 4.522 6.204 0 0.000 0 0.000 CADMIN Cone Education 5.521 <t< td=""><td></td><td></td><td></td><td>· ·</td><td></td><td>'</td><td></td></t<> | | | | · · | | ' | |
| Financi 2.121 3.283 1,974 3.066 1,985 3.042 MANAGEMENT 10.271 15.568 10,778 15.114 15.577 12.86 1.778 Business Administration 4.761 6.380 4.647 6.221 4.429 5.521 Computer Into, Syst. Management 4.804 7.437 4.917 7.611 6.382 1.802 Economics 4.335 6.222 4.680 5.936 4.329 5.528 Marketing 3.322 5.921 4.566 6.578 4.09 1.133 MASTER OF BUS, ADMIN. 498 1.230 556 1.271 8.0641 9.0441 PERSPECTIVES 188 0.205 556 10.211 8.054 12.103 Business X UCC, ED. 7.291 10.707 7.866 11.149 7.512 11.429 Business X UCC, ED. 7.241 10.707 7.866 10.691 9.042 0.000 Business X UCC, ED. 7.241 5.262 6. | | , | | · · | | 1 ' | |
| MANAGEMENT 10.227 15.268 10.718 15.419 12.21 14.74 Business Administration 1.262 1.752 1.546 1.527 1.286 1.783 Management 4.804 7.437 4.917 7.611 8.82 11.802 Management 4.804 7.437 4.917 7.611 8.82 11.802 Marketing 3.825 5.821 4.666 6.975 4.033 6.224 MASTER OF BUS. ADMIN WEB 51 0.126 153 0.376 142 0.444 PERSPECTIVES 56.211 95.835 7.401 11.4149 8.641 12.01 8.641 12.01 8.641 12.01 8.641 12.01 1.6414 1.641 1.132 1.042 1.042 1.041 1.132 1.0461 1.132 1.042 1.041 1.00 0.000 0 0.000 0 0.000 0 0.000 0 0.000 0 0.000 0 0.000 0 0.000< | | | | · · | | · · · | |
| Business Administration 4,761 6.380 4,647 6.221 4,429 5.921 Computer Into. Syst. Management 4,004 7,437 4,917 7,611 8,326 7,037 4,917 7,611 8,326 7,037 4,916 12,111 8,322 11,802 11,802 11,802 11,802 11,802 11,802 11,802 11,802 11,802 11,803 11,802 | | | | , i | | · · | |
| Computer into. Syst. Management 1.262 1.752 1.154 1.86 1.733 Management 4.904 7.437 4.917 7.811 4.566 7.037 Markering 3.825 5.321 4.680 6.975 4.053 6.274 MASTER OF BUS. ADMIN WBB 51 0.126 153 0.378 180 0.444 PERSPECTIVES 56 0.676 12.011 8.064 12.103 0.444 BUSINESS & VOC. ED. 7.291 10.770 7.896 12.011 8.064 7.512 11.452 BUSINESS & VOC. ED. 7.291 10.770 7.896 11.300 8.133 14.779 Business & Vocational Education 4.552 6.644 10.300 8.133 14.789 CARLY CHUB READING ED. 5.74 8.843 6.464 11.300 8.133 14.789 Early CHUB READING ED. 5.74 8.843 6.264 10.300 8.163 14.789 Randing Education 1.265 6.333 2.2346 | | | | · · | | 1 · | |
| Management 4,804 7.437 9,186 12.911 8,325 11.802 Economics 4,905 6.272 4,606 6.375 4,023 6.274 Markering 3,825 5.291 4,606 6.375 4,053 6.274 MASTER OF BUS, ADMIN WEB 16 0.126 153 0.378 180 0.444 PERSPECTIVES 56.211 95.835 55.6 0.678 142 0.173 EDUCATION 56.211 95.835 56.681 95.943 10.000 7.401 11.419 0.000 0.0000 | | | | · · | | · · · | |
| MARKETING & ECONOMICS 9,760 12.173 9,186 12.911 8,382 11.802 Economics 3,825 5.921 4,660 5.936 4,053 5.521 MARTER OF BUS, ADMINWBB 51 0.126 153 0.378 180 0.444 PERSPECTIVES 552 566 0.676 142 0.173 EDUCATION 56,211 95,835 56,681 95,943 62,063 10,4641 BUSINESS & VOC. ED. 7,291 10.770 7,401 11,419 7,512 11,442 Business & Vocational Education 4,552 6,204 465 0.591 6,42 0.000 Darkat / Mygine 2,322 3,912 0 0.000 0 0.000 CARLY CHILD READINE ED. 1,774 8,433 6,464 11.300 8,163 14,779 Educatorenip 2,292 3,912 0 0.000 0 0.000 Calcadership 8,269 1,335 1,745 3,333 1,727 | | | | · · | | | |
| Economics 4.935 6.252 4.680 5.931 4.505 6.274 MARTER OF BUS, ADMIN. 498 1.230 558 1.378 499 1.133 MASTER OF BUS, ADMIN WEB 51 0.126 153 0.378 142 0.173 EDUCATION 66.211 95.835 66.61 95.943 80.04 1.210 1.42 0.173 EDUCATION 65.211 95.835 66.61 95.943 80.04 0 0.000 <td></td> <td></td> <td></td> <td></td> <td></td> <td>· ·</td> <td></td> | | | | | | · · | |
| Marterior 3.825 5.921 4,506 6.075 4,053 6.231 MASTER OF BUS, ADMIN WEB 51 0.126 153 0.376 160 0.444 PERSPECTIVES 56 0.678 120 0.444 0.173 BUSINESS & VOC. ED. 7.291 0 0.000 7,401 11.419 7,512 11.442 Business & Vocational Education 4.552 0.205 465 0.900 0 0.000 < | | | | · · | | 1 ' | |
| MASTER OF BUS. ADMIN WEB 498 1.230 558 1.378 459 1.133 MASTER OF BUS. ADMIN WEB 168 0.205 556 0.678 142 0.173 EDUCATION 56,211 95,835 56,661 95,943 8.04 12.011 Aduit and Career Education 0 0.000 7,401 11.419 7,512 11.442 Business & Vocational Education 4,552 6.204 0 0.0000 0 0.0000 Demtal Higgine 2,202 3.912 0 0.0000 0 0.0000 CARLY CHILD R READINGED. 5,74 8.138 4.532 0.0000 0 0.0000 EARLY CHILD R READINGED. 1.475 3.148 1.038 2.564 6.306 2.233 7.242 Ed. Laadership Research 1.275 3.148 1.038 2.563 972 2.400 KINE SICLORAY EDUS EDUCATION 2.494 5.183 1.242 5.133 1.572 1.448 15.859 KINE SICLORAY ENVERI | | | | · · | | · · · | |
| MASTER OF BUS. ADMIN - WEB 51 0.126 153 0.378 180 0.444 PERSPECTIVES 168 0.205 556 0.676 142 0.173 BUSINESS & VOC. ED. 7.291 10.770 7,401 11.1419 7,512 11.442 Business & Vocational Education 4.552 6.204 0 0.000 0 0.000 Control Magene 5.202 6.204 0 0.000 0 0.000 EARLY CHILD & READING ED. 5.174 8.843 6.566 11.390 8.163 14.789 Early Child Education 1.875 3.282 3.296 5.315 3.252,46 6.369 3.301 5.661 9.333 17.478 3.001 5.567 Ed. Leadership Research 1.275 3.148 9.933 13.758 11.436 11.436 11.436 3.172 MIDLE GRADES EDUCATION 2.444 5.183 2.422 5.023 11.436 3.172 1.406 3.172 PERSPECTIVES 528 | • | | | | | | |
| PERSPECTIVES 168 0.205 556 0.678 142 0.173 EDUCATION 56,211 95,835 56,681 95,943 62,083 104,641 BUSINESS & VOC, ED, Aduit and Carner Education 0 0.000 7,401 11.419 7,512 11.442 Business & Vocational Education 5,552 6.204 0 0.000 542 0.000 Dental Hygene 3,299 5,315 4,800 7,341 5,162 9,142 Reading Education 1,875 3,299 5,315 4,000 7,341 5,162 9,142 Ed. Leadership Research 1,275 3,3148 1,038 2,563 9,72 2,400 KINESIOLOCY & FMYSICAL ED 9,530 13,145 9,933 13,758 11,436 15,859 KINESIOLOCY & FMYSICAL ED 9,530 13,145 9,933 13,758 11,146 12,856 SecONDARY EDUCATION 2,444 5,180 6,242 0,641 1,726 15,850 Fext Leadership Research <td></td> <td></td> <td></td> <td></td> <td></td> <td></td> <td></td> | | | | | | | |
| Location Location Location Location Location Location Location BUSINESS & VOC. ED. 7,291 10.770 7,885 12,2011 6,594 8,054 12,2101 Adult and Carrer Education 5,37 0,655 4,850 0,000 0 0,000 Dental Hygiene 5,37 0,655 4,850 0,000 0 0,000 EARLY CHILD & READING ED. 5,174 8,443 6,546 11,309 8,163 14,789 Early Child Education 1,875 3,289 5,315 3,592 8,869 2,636 9,72 2,400 Ed. Leadership 8,600 9,530 13,145 9,933 13,758 11,436 15,859 MIDDLE GRADES EDUCATION 2,494 5,183 2,422 5,023 1,645 3,172 PESCHOLOX & COLVAS CHINA 1,089 10,456 15,472 0,941 1,046 1,276 PSYCHOLOX & COLVAS CHINA 2,494 5,183 2,422 5,233 1,216 3,172 | | - | | | | | |
| BUSINESS & VOC. ED. 7,291 10.770 7,886 12.011 8,054 12.103 Adult and Career Education 0 0.000 7,401 11.419 7,512 11.442 Business & Vocational Education 6,552 6,204 0 0.000 542 0.661 Vocational Education 2,202 3,912 2,303 0.546 11.390 8,163 14.799 Early Chill & Education 3,299 5,315 4,200 7,341 5,162 9,142 Reading Education 1,775 3,528 2,246 4,049 3,001 5,647 Ed. Leadership 8,660 9,531 3,592 8,689 11,436 15,859 MIDDLE GRADES EDUCATION 2,494 5,183 2,422 5,023 13,758 11,436 15,859 MIDDLE GRADES EDUCATION 2,494 5,183 2,422 5,021 1,666 1,275 PSYCHOLOGY & COUNSELING 10,656 15,426 10,471 1,1030 11,100 1,303 S | PERSPECTIVES | 168 | 0.205 | 556 | 0.678 | 142 | 0.173 |
| BUSINESS & VOC. ED. 7,291 10.770 7,386 12.011 8,054 12.103 Aduit and Carrer Education Deniness & Vocational Education Vocational Education 4,552 6,204 0 0,000 542 0,651 Long and Education 2,202 3,912 0,654 11.390 8,163 14.789 Early Chill & Glucation 3,299 5,315 4,200 7,341 5,162 9,142 Reading Education 1,875 3,289 5,815 4,200 7,341 5,162 9,142 Edu Leadership 2,855 6,383 2,254 6,306 2,933 7,242 Ed. Leadership Research 1,275 3,148 9,333 13,758 11,436 15,859 MIDDLE GRADES EDUCATION 2,404 5,183 2,422 5,021 11,445 15,859 MIDDLE GRADES EDUCATION 2,444 5,183 2,422 5,021 11,436 15,859 MIDDLE GRADES EDUCATION 2,492 1,041 15,156 11,120 15,850 Sc | DUCATION | 56,211 | 95.835 | 56,681 | 95.943 | 62,083 | 104.641 |
| Adult and Career Education Business & Vocational Education 0 0.000 7.401 1.1419 7.512 11.442 Business & Vocational Education Dental Hygiene 4.552 6.204 0 0.0000 542 0.6661 Call La Reading Education 2.202 3.912 0 0.0000 542 0.6661 EARLY CHILD & READING ED. 5.74 8.843 6.546 11.390 8.163 14.789 Early CHILD & READING ED. 5.74 8.843 5.565 2.346 4.049 3.001 5.647 EDUCATION LEADERSHIP 3.660 9.531 3.592 8.689 3.905 9.642 Ed. Leadership Research 1.275 3.148 1.038 2.563 972 2.400 MIDDLE GRADES EDUCATION 2.494 5.183 2.422 5.023 1.645 3.172 PERSPECTIVES 10.866 15.426 10.471 15.656 11.120 15.859 MIDDLE GRADES EDUCATION 2.485 8.166 10.471 1.566 1.120 15.859 < | | | | | | 1 ' | |
| Business & Vocational Education Dental Hygiene A 552 6.204 0 0.000 0 0.000 Dental Hygiene 537 0.655 485 0.511 0 0.000 542 0.661 Early Chill D & READING ED. 5,174 8.843 6,546 11.300 8,163 14.789 Early Chill deucation 3.293 5.315 4.200 7.341 5,162 9.142 Reading Education 1.875 3.283 2.246 0.0409 3.001 5.647 Ed. Leadership Research 1.275 3.148 9.933 13.758 11.436 15.859 KINESIOLOGY & COUNSELING 9.530 13.145 9.933 13.758 11.436 15.859 PSYCHOLOGY & COUNSELING 10.856 15.426 10.471 15.156 11.120 15.63 1.303 SECONDARY EDUCATION 4.285 8.166 4.630 9.075 6.113 11.120 15.80 1.303 SECONDARY EDUCATION 0 0.000 0 0.000< | | | | · · | | ' | |
| Dental Hygiene 537 0.655 445 0.591 542 0.600 EARLY CHILD & READING ED. 5,174 8.843 6,546 11.390 8,163 14.789 Early Child Education 3,299 5.315 4,200 7.341 5,162 9.142 Reding Education 1,875 3,529 8.69 3,000 9.642 Ed. Leadership 2,555 6.633 2,254 6.6306 2,933 7.242 Ed. Leadership 2,555 6.633 2,254 6.6306 2,933 7.242 Kinsesiology/Physical Education 9,530 13.145 9,933 13.758 11,436 15.859 MIDDLE GRADES EDUCATION 2,494 5.183 2,422 5.023 1.646 1.276 Psychology 10,656 15.426 10.471 1.5166 11.20 15.859 SECONDARY EDUCATION 2,425 8.166 4.630 9.075 6,113 12.451 Curriculum and Instruction 10.686 15.950 10.471 <td></td> <td>-</td> <td></td> <td>· ·</td> <td></td> <td>· · ·</td> <td></td> | | - | | · · | | · · · | |
| Vocational Education 2.202 3.912 0 0.000 0 0.000 EARLY CHILD & READING ED. 5,174 8.843 5.546 11.390 8,163 14.789 Reading Education 1.875 3.528 2.346 4.049 3.001 5.647 Edu Leadership 3.860 9.531 3.522 8.869 3.005 9.642 Ed. Leadership 2.555 5.333 2.554 6.306 2.933 7.242 Ed. Leadership Research 1.275 3.148 9.933 13.758 11.436 15.859 Kinesiology/Physical Education 9.530 13.145 9.933 13.758 11.436 15.859 MIDDLE GROPS & CUCATION 2.494 5.183 2.422 5.023 1645 3.172 PSYCHOLOGY & COUNSELING 10.889 15.950 10.970 16.277 11.700 17.154 Psychology 10.656 15.426 10.471 15.156 11.120 15.580 School Counseling/Psychology 1.285 | | | | | | - | |
| EARLY CHILD & READING ED. 5,174 8.843 6,546 11.390 8,163 14.789 Early Child Education 3,299 5.315 4,200 7,341 5,162 9,142 Reading Education 1,875 3,289 5.315 4,200 7,341 5,162 9,142 Educatedenship 1,875 3,592 8,869 3,005 9,642 2,663 972 2,400 KilnesiloLogd & PHYSICAL ED 9,530 13,145 9,933 13,758 11,436 15,859 MIDDLE GRADES EDUCATION 2,494 6,183 2,422 0,931 11,436 15,859 MIDDLE GRADES EDUCATION 2,494 6,183 2,422 0,941 1,046 1,276 PSYCHOLOGY & COUNSELING 10,889 15,950 10,970 16,277 11,700 17,154 Psychology 233 0,524 499 1,121 560 1,303 SECONDARY EDUCATION 4,285 8,166 4,30 9,000 1,120 17.84 2,050 < | | | | | | | |
| Early Child Education 3.299 5.315 4.200 7.341 5.162 9.142 Reading Education 1.875 3.528 2.346 4.049 3.305 9.642 EDUCATION LEADERSHIP 2.585 6.333 2.554 6.306 2.933 7.242 Ed. Leadership 9.530 13.145 9.933 13.758 11.436 15.859 KINESIOLOGY & PHYSICAL ED. 9.530 13.145 9.933 13.758 11.436 15.859 MIDDLE GRADES EDUCATION 2.494 5.183 2.422 5.023 1.645 3.172 PERSPECTIVES 528 0.644 772 0.941 1.046 1.276 Psychology 10.859 15.950 10.970 16.277 11,700 17.154 Psychology 10.858 15.950 10.970 16.271 1,700 1.261 3.080 Curriculum and Instruction 417 1.030 411 1.015 4111 1.015 General Education 0 0.000 <td></td> <td></td> <td></td> <td>-</td> <td></td> <td>-</td> <td></td> | | | | - | | - | |
| Reading Education 1.875 3.528 2.346 4.049 3.001 5.647 EDUCATION LEADERSHIP 3.860 9.531 3.592 8.869 3.005 9.642 Ed. Leadership 2.585 6.333 2.554 6.306 2.933 7.242 Ed. Leadership Research 1.275 3.148 1.038 2.653 972 2.400 KINESIOLOVG & PHYSICALED. 9.530 13.145 9.933 13.758 11.136 15.859 MIDDLE GRADES EDUCATION 2.494 5.183 2.422 5.023 16.45 3.172 PERSPECTIVES 528 0.644 772 0.941 1.046 1.276 PSYCHOLOGY & COUNSELING 10.899 15.426 10.471 15.156 11.120 15.859 SECONDARY EDUCATION 4.285 8.166 4.630 9.075 6.113 12.451 Curriculum and Instruction 417 1.030 411 1.015 6.113 12.451 Secondary Education 0 0.0000 | | | | · · | | 1 ' | |
| EDUCATION LEADERSHIP 3,860 9.531 3,592 8.669 3,905 9.642 Ed. Leadership 2,585 6.383 2,554 6.306 2,933 7.242 KINESIOLOGY & PHYSICAL ED. 9,530 13.145 9,933 13.758 11,436 15.859 MIDDLE GRADES EDUCATION 2,494 5.183 2,422 5.023 1,645 3.172 PERSPECTIVES 528 0,644 772 0.941 1,046 1.276 PSYCHOLOGY & COUNSELING 10,856 15.426 10,471 15.156 11,120 15.850 School COURSIEING*Psychology 233 0.524 499 1.121 580 1.303 SECONDARY EDUCATION 4,285 8.166 4,630 9.075 6,113 12.451 Curriculum and Instruction 417 1.030 411 1.015 580 1.282 3.064 General Education 0 0.000 0 0 0.000 1.251 3.080 SPECIAL EDUCATION 1 | | | | | | · · · | |
| Ed. Leadership 2,585 6.383 2,554 6.306 2,933 7,242 Ed. Leadership Research 1,275 3,148 1,038 2,563 972 2,400 KINESIOLOGY & PHYSICAL ED. 9,530 13,145 9,933 13,758 11,436 15,859 MIDLL GRADES EDUCATION 2,494 5,183 2,422 5,023 1,645 3,172 PERSPECTIVES 528 0,644 772 0,941 1,046 1,276 PSYCHOLOGY & COUNSELING 10,899 15,590 10,471 15,166 11,120 15,850 School Counseling/Psychology 233 0,524 499 1,121 580 1,303 SCONDARY EDUCATION 4,285 8,166 4,630 9.075 6,113 12,451 Curriculum and Instruction 11,599 3,904 1,704 4,207 1,653 4,081 Instructional Technology 1,599 3,904 1,704 4,207 1,653 4,081 Scondary Education 1,282 <t< td=""><td></td><td></td><td></td><td>, i</td><td></td><td>· ·</td><td></td></t<> | | | | , i | | · · | |
| Ed. Ladership Research 1,275 3.148 1,038 2.563 972 2.400 KINESIOLOGY & PHYSICALED. 9,530 13.145 9,933 13.758 11.436 15.859 MIDDLE GRADES EDUCATION 2,494 5.183 2,422 5.023 1.645 3.772 PERSPECTIVES 528 0.644 772 0.941 1.046 1.276 PSYCHOLOGY & COUNSELING 10,889 15.950 10,970 16.277 11.410 17.56 School Counseling/Psychology 2.233 0.524 499 1.121 580 1.303 SECONDARY EDUCATION 4.285 8.166 4,630 9.075 6,113 12.451 Curriculum and Instruction 1.159 3.904 1.704 4.207 1.653 4.081 MiddleScondary Education 1.282 1.688 17.251 8,784 1.6602 1.6602 Curriculum and Instruction 10,044 2.0426 8,896 17.251 8,784 16.502 Secondary Education 1 | | , | | · · | | · · | |
| KINESIOLOGY & PHYSICAL ED. Kinesiology/Physical Education 9,530 13.145 9,933 13.758 11,436 15.859 MIDDLE GRDES EDUCATION 9,530 13.145 9,933 13.758 11,436 15.859 PERSPECTIVES 528 0.644 772 0.941 1.046 1.276 PSYCHOLOGY & COUNSELING 10,889 15.950 10,970 16.277 11,700 17.154 Psychology 10,656 15.426 10,970 16.277 11,700 17.154 SeconDARY EDUCATION 4,285 8.166 4,630 9.075 6,113 12.451 Curriculum and Instruction 417 1.030 411 1.015 411 1.015 General Education 0 0.0000 0 0.0000 1.6263 4.081 Middle/Secondary Education 12,822 1.688 1.343 2.492 1.734 2.505 Secondary Ed. 987 1.544 8.96 17.251 6,784 1.661 1.724 Communication Disord | · | | | · · | | · · | |
| Kinesiology/Physical Education 9,530 13.145 9,933 13.758 11,436 15.859 MIDDLE GRADES EDUCATION 2,494 5.183 2,422 5.023 1,645 3.172 PERSPECTIVES 528 0.644 772 0.941 1.046 1.276 PSYCHOLOGY & COUNSELING 10,889 15.950 10,970 16.277 11,120 15.850 School Counseling/Psychology 233 0.524 499 1.21 5.80 1.303 SECONDARY EDUCATION 4,285 8.166 4,630 9.075 6,113 12.451 Curriculum and Instruction 417 1.030 411 1.015 4111 1.015 General Education 0 0.000 0 0.000 1.261 3.089 Instructional Technology 1,282 1.688 16.38 2.492 1,734 2.505 Secondary Ed. 987 1.544 877 1.300 16.022 0.341 Middle/Secondary Ed. 987 1.544 | • | | | | | - | |
| MIDDLE GRADE'S EDUCATION 2,494 5.183 2,422 5.023 1,645 3.172 PERSPECTIVES 528 0.644 772 0.941 1,046 1.276 PSYCHOLOGY & COUNSELING 10,656 15.426 10,471 15.156 11,100 17.154 Psychology 233 0.524 499 1.211 580 1.303 SECONDARY EDUCATION 4,285 8.166 4,630 9.075 6,113 12.451 Curriculum and Instruction 417 1.030 411 1.015 4111 1.015 General Education 0 0.0000 0 0.0000 1,261 3.089 Instructional Technology 1,599 3.004 1,704 4.207 1,653 4.081 Special Education 10,444 20.426 8.896 17.251 8.784 16.502 Communication Disorders 5.946 13.117 0.322 3.35 0.589 SPECIAL EDUCATION 2.028 3.041 8.37 1.027 <td></td> <td></td> <td></td> <td>· ·</td> <td></td> <td>· ·</td> <td></td> | | | | · · | | · · | |
| PERSPECTIVES 528 0.644 772 0.941 1.046 1.276 PSYCHOLOGY & COUNSELING 10,889 15.950 10,970 16.277 11,700 17.154 Psychology 233 0.524 499 1.216 580 13.033 SECONDARY EDUCATION 4.285 8.166 4.630 9.075 6.113 12.451 Curriculum and Instruction 417 1.030 411 1.015 4111 1.015 General Education 0 0.0000 0 0.0000 1.2261 3.089 Instructional Technology 1.599 3.904 1.704 4.207 1.653 4.081 SPECIAL EDUCATION 10,044 20.426 8.896 17.251 8.784 16.502 Communication Disorders 5.946 13.117 5.041 10.809 4,112 8.602 SPECIAL EDUCATION 0.044 2.028 3.041 837 1.027 902 1.106 VURSING 3.550 8.859 1 | | | | | | · · | |
| PSYCHOLOGY & COUNSELING Psychology 10,889 15.950 10,970 16.277 11,700 17.154 Psychology 233 0.524 499 1.121 580 1.303 SECONDARY EDUCATION 4,285 8.166 4,630 9.075 6,113 12.451 Curriculum and Instruction 417 1.030 411 1.015 4111 1.015 General Education 0 0.0000 0 0.000 1.251 3.089 Instructional Technology 1,589 3.904 1.704 4.207 1.653 4.081 Middle/Secondary Education 1,282 1.688 16.532 4.081 1.064 1.734 2.505 Secondary Ed. 5,946 13.117 5,041 10.809 4,112 8.602 O 0.000 39 0.060 222 0.344 Special Education 4,098 7.308 197 0.322 335 0.569 SPEC EDU/COM DIS/ERL CHLD/READ 3,468 8.788 4,024 <td></td> <td></td> <td></td> <td>1 '</td> <td></td> <td>,</td> <td></td> | | | | 1 ' | | , | |
| Psychology School Counseling/Psychology 10,656 15,426 10,471 15,156 11,120 15,850 SECONDARY EDUCATION 4,285 8.166 499 1.121 580 1.303 SECONDARY EDUCATION 4,285 8.166 4,630 9.075 6,113 12.451 Curriculum and Instruction 0 0.0000 0 0.0000 1,251 3.089 Instruction/Secondary Education 1,282 1.688 1,638 2.492 1,734 2.505 Secondary Ed. 987 1.544 8.77 1.360 1.064 1.761 SPECIAL EDUCATION 10,044 20.426 8.896 17.251 8.784 10.664 1.761 Special Education 10,044 20.426 8.896 17.251 8.784 10.502 0.335 0.589 COmmunication Disorders 5,946 13.117 5.041 10.809 2.22 0.344 Special Education 8.350 3.350 8.859 3.350 0.589 0.66 | | | | | | ' | |
| School Counseling/Psychology 233 0.524 499 1.121 580 1.303 SECONDARY EUCATION 4.285 8.166 4.630 9.075 6,113 1.141 1.015 Curriculum and Instruction 4.17 1.0300 4111 1.015 4111 1.015 General Education 0 0.0000 1.704 4.207 1.653 4.081 Middle/Secondary Ed. 987 1.544 877 1.360 1.704 4.207 1.653 4.081 SPECIAL EDUCATION 10,044 20.426 8,896 17.251 8,784 16.502 Communication Disorders 5,946 13.117 5,041 10.809 4,112 8.602 SPECIAL EDUCATION 0 0 0.000 39 0.060 222 0.344 Special Education 5,946 13.117 5,041 10.809 4,112 8.602 COPERATIVE EDUCATION 0 0 0.000 333 0.0660 3,250 5.89 <t< td=""><td></td><td>-,</td><td></td><td>· ·</td><td></td><td>· ·</td><td></td></t<> | | -, | | · · | | · · | |
| SECONDARY EDUCATION 4,285 8.166 4,630 9.075 6,113 12.451 Curriculum and Instruction 417 1.030 411 1.015 411 1.015 General Education 0 0.0000 0 0.0000 1,251 3.089 Instructional Technology 1,599 3.904 1,704 4.207 1,653 4.081 Middle/Secondary Education 1,282 1.688 1,638 2.492 1,734 2.505 Secondary Ed. 987 1.544 877 1.360 1,064 1.761 SPECIAL EDUCATION 10,044 20.426 8.896 17.251 8.784 16.502 Communication Disorders 5.946 13.117 5.041 10.809 4,412 8.602 Interpreting 0 0.000 39 0.060 222 0.344 Special Education 3,550 8.859 1.027 902 1.106 NURSING 3,550 8.859 1.126 0.014 4,82< | | | | | | · · | |
| Curriculum and Instruction 417 1.030 411 1.015 411 1.015 General Education 0 0.000 0 0.000 1,251 3.089 Instructional Technology 1,599 3.904 1,704 4.207 1,653 4.081 Middle/Secondary Education 1,282 1.688 1,638 2.492 1,734 2.505 Secondary Ed. 987 1.544 877 1.360 1,064 1.761 SPECIAL EDUCATION 10,044 20.426 8,896 17.251 8,784 16.502 Communication Disorders 5,946 13.117 5,041 10.809 4,112 8.602 COOPERATIVE EDUCATION 4,098 7.308 3,816 6.382 4,450 7.556 SPEC EDU/COM DIS/ERL CHLD/READ 88 0.136 197 0.322 335 0.589 NURSING 3,550 8.859 4,156 10.314 4,705 11.456 NURSING 3,468 8.788 4,024 | · · · · | | | | | | |
| General Education 0 0.000 0 0.000 1,251 3.089 Instructional Technology 1,599 3.904 1,704 4.207 1,653 4.081 Middle/Secondary Education 1,282 1.688 1,638 2.492 1,734 2.505 Secondary Ed. 987 1.544 877 1.360 1,064 1.761 SPECIAL EDUCATION 10,044 20.426 8,896 17.251 8,784 16.502 Communication Disorders 5,946 13.117 5,041 10.809 4,112 8.602 Interpreting 0 0.000 39 0.060 222 0.344 Special Education 4,098 7.308 3,816 6.382 4,450 7.556 SPEC EDU/COM DIS/ERL CHLD/READ 88 0.136 197 0.322 335 0.589 QUESING 3,550 8.859 4,156 10.314 4,705 11.456 NURSING 3,468 8.788 0.071 126 | | , | | · · | | -, - | |
| Instructional Technology 1,599 3.904 1,704 4.207 1,653 4.081 Middle/Secondary Education 1,282 1.688 1,638 2.492 1,734 2.505 Secondary Ed. 987 1.544 877 1.360 1,064 1.761 SPECIAL EDUCATION 10,044 20.426 8,896 17.251 8,784 16.502 Communication Disorders 5,946 13.117 5,041 10.080 4,112 8.602 SPEC EDU/COM DIS/ERL CHLD/READ 5,946 1.366 197 0.322 0.335 0.589 COOPERATIVE EDUCATION 3,550 8.859 4,156 10.314 4,705 11.456 NURSING 3,550 8.859 4,165 10.314 4,705 11.456 NURSING 3,550 8.859 4,164 3.290 1,528 3.434 NURSING 3,550 8.859 4,164 3.290 1,528 3.434 SOCIAL WORK 2,356 5.294 1,464 | | | | | | | |
| Middle/Secondary Education 1,282 1.688 1,638 2.492 1,734 2.505 Secondary Ed. 987 1.544 877 1.360 1,064 1.761 SPECIAL EDUCATION 10.044 20.426 8,896 17.251 8,784 16.502 Communication Disorders 5,946 13.117 5,041 10.809 4,112 8.602 Special Education 4,098 7.308 3,816 6.382 4,450 7.556 SPEC EDU/COM DIS/ERL CHLD/READ 88 0.136 197 0.322 335 0.589 COOPERATIVE EDUCATION 3,550 8.859 4,156 10.314 4,705 11.456 NURSING 3,550 8.859 4,156 10.314 4,705 11.298 NURSING 3,468 8.788 6 0.014 4,527 11.298 NURSING 3,550 8.859 1,164 3.290 1,528 3.434 SOCIAL WORK 2,356 5.294 1,464 3.290 | | - | | - | | | |
| Secondary Ed. 987 1.544 877 1.360 1,064 1.761 SPECIAL EDUCATION 10,044 20.426 8,896 17.251 8,784 16.502 Communication Disorders 5,946 13.117 5,041 10.809 4,112 8.602 Interpreting 0 0.000 39 0.0600 222 0.344 Special Education 4,098 7.308 3,816 6.382 4,450 7.556 SPEC EDU/COM DIS/ERL CHLD/READ COOPERATIVE EDUCATION 88 0.136 197 0.322 335 0.589 NURSING NURSING NUTRITION 3,550 8.859 4,156 10.314 4,705 11.456 NURSING NUTRITION 3,550 8.859 4,024 10.160 4,527 11.298 SOCIAL WORK 2,356 5.294 1,464 3.290 1,528 3.434 MISCELLANEOUS 532 0.718 1,464 3.290 1,528 3.434 Aerospace Studies 308 0.447 389 </td <td></td> <td></td> <td></td> <td>· ·</td> <td></td> <td></td> <td></td> | | | | · · | | | |
| SPECIAL EDUCATION 10,044 20.426 8,896 17.251 8,784 16.502 Communication Disorders 10,044 20.426 8,896 17.251 8,784 16.502 Interpreting 0 0.000 39 0.060 222 0.344 Special Education 4,098 7.308 3,816 6.382 4,450 7.556 SPEC EDU/COM DIS/ERL CHLD/READ 2,028 3.041 837 1.027 902 1.106 NURSING 3,550 8.859 4,156 10.314 4,705 11.456 NURSING 3,550 8.859 4,156 10.314 4,527 11.298 NURSING 3,550 8.859 4,156 10.314 4,527 11.298 NURSING 3,550 8.294 0.057 6 0.014 48 0.113 PERSPECTIVES 2,356 5.294 1,464 3.290 1,528 3.434 MISCELLANEOUS 532 0.718 1,464 3.290 | • | | | | | | |
| Communication Disorders Interpreting Special Education 5,946 13.117 5,041 10.809 4,112 8.602 Special Education 0 0.000 39 0.060 222 0.344 Special Education 4,098 7.308 3,816 6.382 4,450 7.556 SPEC EDU/COM DIS/ERL CHLD/READ COOPERATIVE EDUCATION 88 0.136 197 0.322 335 0.589 NURSING 3,550 8.859 4,156 10.314 4,705 11.456 NURSING 3,468 8.788 4,024 10.160 4,527 11.298 NUTRITION 2,356 5.294 1,464 3.290 1,528 3.434 SOCIAL WORK 2,356 5.294 1,464 3.290 1,528 3.434 MISCELLANEOUS 532 0.718 1,189 1.673 1,803 2.672 Library Science 24 0.027 138 0.297 391 0.861 200 0.244 0.622 0.807 | Secondary Ed. | 987 | 1.544 | 877 | 1.360 | 1,064 | 1.761 |
| Interpreting Special Education 0 0.000 39 0.060 222 0.344 SPEC EDU/COM DIS/ERL CHLD/READ COOPERATIVE EDUCATION 88 0.136 197 0.322 335 0.589 NURSING NURSING NURSING NUTRITION 3,550 8.859 4,156 10.314 4,705 11.456 NURSING NURSING NUTRITION 3,550 8.859 4,156 10.314 4,705 11.456 SOCIAL WORK SOCIAL WORK 2,356 5.294 1,464 3.290 1,528 3.434 MISCELLANEOUS Aerospace Studies Library Science PERSPECTIVES 532 0.718 1,189 1.673 1,803 2.672 200 0.244 0.027 138 0.297 391 0.861 | | | | | | 1 ' | |
| Special Education 4,098 7.308 3,816 6.382 4,450 7.556 SPEC EDU/COM DIS/ERL CHLD/READ COOPERATIVE EDUCATION 88 0.136 197 0.322 335 0.589 NURSING NURSING 3,550 8.859 4,156 10.314 4,705 11.456 NURSING NURSING 3,468 8.788 4,024 10.160 4,527 11.298 NURSING NUTRITION PERSPECTIVES 3,468 8.788 4,024 10.160 4,527 11.298 SOCIAL WORK SOCIAL WORK 2,356 5.294 1,464 3.290 1,528 3.434 MISCELLANEOUS Aerospace Studies Library Science PERSPECTIVES 532 0.718 1,189 1.673 1,803 2.672 200 0.244 0.027 138 0.297 391 0.861 PERSPECTIVES 200 0.244 662 0.807 868 1.059 | Communication Disorders | 5,946 | 13.117 | 5,041 | 10.809 | 4,112 | 8.602 |
| SPEC EDU/COM DIS/ERL CHLD/READ COOPERATIVE EDUCATION 88 0.136 197 0.322 335 0.589 NURSING NURSING NURSING NURSING NUTRITION PERSPECTIVES 3,550 8.859 4,156 10.314 4,705 11.456 SOCIAL WORK SOCIAL WORK 2,356 5.294 1,464 3.290 1,528 3.434 MISCELLANEOUS Aerospace Studies Library Science PERSPECTIVES 532 0.718 1,189 1.673 1,803 2.672 SOCIAL WORK SOCIAL WORK 24 0.027 138 0.297 391 0.861 Aerospace Studies Library Science PERSPECTIVES 0.0244 0.244 0.807 662 0.807 868 1.059 | 1 0 | - | | | | | |
| COOPERATIVE EDUCATION 2,028 3.041 837 1.027 902 1.106 NURSING NURSING NURSING NUTRITION PERSPECTIVES 3,550 8.859 4,156 10.314 4,705 11.456 SOCIAL WORK SOCIAL WORK 2,356 5.294 1,464 3.290 1,528 3.434 MISCELLANEOUS Aerospace Studies Library Science PERSPECTIVES 532 0.718 1,189 1.673 1,803 2.672 SOCIAL WORK 24 0.027 138 0.297 391 0.861 SOCIAL WORK 2,356 5.294 1,464 3.290 1,528 3.434 MISCELLANEOUS Aerospace Studies Library Science PERSPECTIVES 532 0.718 1,189 1.673 1,803 2.672 24 0.027 138 0.297 391 0.861 0.021 0.244 0.662 0.807 868 1.059 | • | | | | | | |
| NURSING NURSING NURSING NUTRITION PERSPECTIVES 3,550 8.859 4,156 10.314 4,705 11.456 SOCIAL WORK SOCIAL WORK 3,468 8.788 4,024 10.160 4,527 11.298 SOCIAL WORK SOCIAL WORK 2,356 5.294 1,464 3.290 1,528 3.434 MISCELLANEOUS Aerospace Studies Library Science PERSPECTIVES 532 0.718 1,189 1.673 1,803 2.672 24 0.027 138 0.297 391 0.861 PERSPECTIVES 200 0.244 662 0.807 868 1.059 | SPEC EDU/COM DIS/ERL CHLD/READ | | | | 0.322 | | 0.589 |
| NURSING 3,468 8.788 4,024 10.160 4,527 11.298 NUTRITION 24 0.057 6 0.014 48 0.113 PERSPECTIVES 58 0.071 126 0.154 130 0.159 SOCIAL WORK 2,356 5.294 1,464 3.290 1,528 3.434 MISCELLANEOUS 532 0.718 1,189 1.673 1,803 2.672 Aerospace Studies 308 0.447 389 0.569 544 0.752 Library Science 24 0.027 138 0.297 391 0.861 PERSPECTIVES 0.0244 662 0.807 868 1.059 | COOPERATIVE EDUCATION | 2,028 | 3.041 | 837 | 1.027 | 902 | 1.106 |
| NURSING 3,468 8.788 4,024 10.160 4,527 11.298 NUTRITION 24 0.057 6 0.014 48 0.113 PERSPECTIVES 58 0.071 126 0.154 130 0.159 SOCIAL WORK 2,356 5.294 1,464 3.290 1,528 3.434 MISCELLANEOUS 532 0.718 1,189 1.673 1,803 2.672 Aerospace Studies 308 0.447 389 0.569 544 0.752 Library Science 24 0.027 138 0.297 391 0.861 PERSPECTIVES 0.0244 662 0.807 868 1.059 | JURSING | 3.550 | 8.859 | 4.156 | 10.314 | 4,705 | 11.456 |
| NUTRITION PERSPECTIVES 24 58 0.057 58 6 0.071 0.014 126 48 0.154 0.113 130 SOCIAL WORK SOCIAL WORK 2,356 5.294 2,356 1,464 3.290 1,528 3.434 MISCELLANEOUS Aerospace Studies Library Science PERSPECTIVES 532 0.718 1,189 1.673 1,803 2.672 Miscellane Cube 24 0.027 138 0.297 391 0.861 PERSPECTIVES 0.244 0.244 662 0.807 868 1.059 | | | | | | 1 ' | |
| PERSPECTIVES 58 0.071 126 0.154 130 0.159 SOCIAL WORK SOCIAL WORK 2,356 5.294 2,356 1,464 3.290 1,528 3.434 MISCELLANEOUS Aerospace Studies Library Science PERSPECTIVES 532 0.718 1,189 1.673 1,803 2.672 MISCELLANEOUS Aerospace Studies Library Science PERSPECTIVES 308 0.447 389 0.569 544 0.752 MISCELLANEOUS 24 0.027 138 0.297 391 0.861 MISCELIANEOUS 0.244 0.244 0.247 1662 0.807 868 1.059 | | | | | | | |
| SOCIAL WORK 2,356 5.294 1,464 3.290 1,528 3.434 MISCELLANEOUS 532 0.718 1,189 1.673 1,803 2.672 Aerospace Studies 308 0.447 389 0.569 544 0.752 Library Science 24 0.027 138 0.297 391 0.861 PERSPECTIVES 0 0 0.244 662 0.807 868 1.059 | | | | | | | |
| SOCIAL WORK 2,356 5.294 1,464 3.290 1,528 3.434 MISCELLANEOUS 532 0.718 1,189 1.673 1,803 2.672 Aerospace Studies 308 0.447 389 0.569 544 0.752 Library Science 24 0.027 138 0.297 391 0.861 PERSPECTIVES 0 0.244 662 0.807 868 1.059 | | | | | | | |
| MISCELLANEOUS 532 0.718 1,189 1.673 1,803 2.672 Aerospace Studies 308 0.447 389 0.569 544 0.752 Library Science 24 0.027 138 0.297 391 0.861 PERSPECTIVES 200 0.244 662 0.807 868 1.059 | | | | 1 ' | | | |
| Aerospace Studies 308 0.447 389 0.569 544 0.752 Library Science 24 0.027 138 0.297 391 0.861 PERSPECTIVES 200 0.244 662 0.807 868 1.059 | SUCIAL WURK | 2,356 | 5.294 | 1,464 | 3.290 | 1,528 | 3.434 |
| Library Science 24 0.027 138 0.297 391 0.861 PERSPECTIVES 200 0.244 662 0.807 868 1.059 | MISCELLANEOUS | 532 | 0.718 | 1,189 | 1.673 | 1,803 | 2.672 |
| PERSPECTIVES 200 0.244 662 0.807 868 1.059 | Aerospace Studies | | 0.447 | 389 | 0.569 | 544 | 0.752 |
| PERSPECTIVES 200 0.244 662 0.807 868 1.059 | Library Science | 24 | 0.027 | 138 | 0.297 | 391 | 0.861 |
| | • | | | | | | |
| JNIVERSITY TOTALS 231,051 361.692 242,070 375.914 255,890 397.781 | INIVERSITY TOTALS | 231,051 | 004 655 | 040.075 | 375.914 | 255,890 | 007 -01 |

NOTE: Totals may vary from previous Fact Books due to rearrangement of departments.

NOTE: Differences between Credit Hour Production and Faculty Positions Earned and Detailed Credit Hours and Faculty Positions Earned on the following table are due to rounding.

DETAILED CREDIT HOUR PRODUCTION & FACULTY POSITIONS EARNED BY COLLEGE & DEPARTMENT, FISCAL YEAR 2002 - 2003

| | | | | | | | Total Fac | ulty Positio | ons Earned | 1 |
|---|---------------|------------------------|-----------------------|---------------|-----------------|-----------------------|------------------------|------------------------|-----------------------|-----------------|
| COLLEGE/ DEPARTMENTS | Tota | al Semeste | er Credit H | our Produ | ction | (L | Jsing the | | | |
| Levels | Learning | LPD | UPD | GPD | Total | Learning | LPD | UPD | GPD | Total |
| ARTS | 0 | 13,478 | 11,108 | 169 | 24,755 | | 19.281 | 23.040 | 0.552 | 42.873 |
| ART Art | <i>0</i> 0 | <i>2,607</i> 1,989 | <i>2,880</i> 1,791 | 33 15 | 5,520 3,795 | <i>0.000</i> 0.000 | <i>4.089</i> 3.182 | 6.701 4.234 | 0.111 0.066 | 10.901 7.483 |
| Art Education | 0 | 216 | 132 | 18 | 366 | 0.000 | 0.263 | 0.204 | 0.000 | 0.512 |
| Art History | 0 | 237 | 432 | 0 | 669 | 0.000 | 0.379 | 1.021 | 0.000 | 1.400 |
| Interior Design | 0 | 165 | 525 | 0 | 690 | 0.000 | 0.264 | 1.241 | 0.000 | 1.505 |
| COMMUNICATION ARTS Communication | <i>0</i> 0 | <i>6,66</i> 2 3,621 | <i>6,528</i> 3,430 | <i>0</i> | 13,190 7,051 | <i>0.000</i> 0.000 | <i>9.281</i> 4.416 | 12.633 5.310 | 0.000 0.000 | 21.915 9.725 |
| Dance | 0 | 3,621 | 3,430 184 | 0 | 494 | 0.000 | 0.496 | 0.435 | 0.000 | 0.931 |
| Telecommunications/Mass Media | 0 | 1,185 | 2,009 | 0 | 3,194 | 0.000 | 1.896 | 4.749 | 0.000 | 6.645 |
| Theatre Arts | 0 | 1,546 | 905 | 0 | 2,451 | 0.000 | 2.474 | 2.139 | 0.000 | 4.613 |
| MUSIC | 0 | 2,303 | 1,700 | 136 | 4,139 | 0.000 | 3.586 | 3.706 | 0.441 | 7.733 |
| Music Education Music | 0 | 260 2,043 | 384 | 82 54 | 726 3,413 | 0.000 0.000 | 0.317 3.269 | 0.594 3.111 | 0.202 | 1.114 6.619 |
| PERSPECTIVES | 0 | 1,906 | 1,316 0 | 0 | 1,906 | 0.000 | 2.324 | 0.000 | 0.239 | 2.324 |
| ARTS & SCIENCES | 2,661 | 99,431 | 27,942 | 4,445 | 134,479 | 4.312 | 132.061 | 47.419 | 10.522 | 194.314 |
| AFRICAN AMERICAN STUDIES | 0 | 282 | 525 | 0 | 807 | 0.000 | 0.320 | 0.775 | 0.000 | 1.096 |
| BIOLOGY | 0 | 13,821 | 1,986 | 4 | 15,811 | 0.000 | 22.114 | 4.695 | 0.018 | 26.826 |
| | 0 | 4,558 | 1,223 | 3 0 | 5,784 | 0.000 | 7.293 | 2.891 | 0.013 | 10.197 |
| ELECTRONIC TECHNOLOGIES ENGLISH | 0 500 | 8 17,809 | 0 3,768 | 442 | 8 22,519 | 0.000 <i>0.810</i> | 0.013 <i>20.238</i> | 0.000 5.566 | 0.000 0.993 | 0.013 27.607 |
| English | 0 | 17,766 | 3,089 | 442 | 21,297 | 0.000 | 20.189 | 4.563 | 0.993 | 25.745 |
| English as a 2nd Language | 0 | 0 | 0 | 0 | 0 | 0.000 | 0.000 | 0.000 | 0.000 | 0.000 |
| Creative Writing | 0 | 0 | 162 | 0 | 162 | 0.000 | 0.000 | 0.239 | 0.000 | 0.239 |
| Journalism | 0 0 | 43 0 | 382 135 | 0 | 425 135 | 0.000 0.000 | 0.049 0.000 | 0.564 | 0.000 | 0.613 0.199 |
| Linguistics Regents' Essay | 500 | 0 | 135 | 0 | 135 | 0.000 | 0.000 | 0.199 0.000 | 0.000 | 0.199 |
| GENERAL STUDIES | 0 | 69 | 3 | 0 | 72 | 0.000 | 0.084 | 0.005 | 0.000 | 0.089 |
| HISTORY | 0 | 7,644 | 2,197 | 225 | 10,066 | 0.000 | 8.686 | 3.245 | 0.506 | 12.437 |
| HONORS | 0 | 134 | 57 | 0 | 191 | 0.000 | 0.163 | 0.088 | 0.000 | 0.252 |
| MATH/COMPUTER SCIENCE | 0 | 16,722 | 4,341 | 339 | 21,402 | 0.000 | 21.397 | 8.374 | 0.837 | 30.608 9.014 |
| Computer Science Mathematics | 0 0 | 2,639 14,083 | 2,027 2,314 | 0 339 | 4,666 16,736 | 0.000 0.000 | 4.222 17.174 | 4.792 3.582 | 0.000 0.837 | 21.593 |
| MODERN AND CLASSICAL LANGUAGES | | 6,702 | 611 | 15 | 7,328 | 0.000 | 10.723 | 1.444 | 0.066 | 12.234 |
| French | 0 | 927 | 76 | о | 1,003 | 0.000 | 1.483 | 0.180 | 0.000 | 1.663 |
| Foreign Language Education | 0 | 0 | 113 | 12 | 125 | 0.000 | 0.000 | 0.267 | 0.053 | 0.320 |
| German | 0 | 423 | 0 | 0 | 423 | 0.000 | 0.677 | 0.000 | 0.000 | 0.677 |
| Japanese Latin | 0 | 144 654 | 0 0 | 0 | 144 654 | 0.000 0.000 | 0.230 1.046 | 0.000 0.000 | 0.000 | 0.230 1.046 |
| Russian | 0 | 303 | 0 | 0 | 303 | 0.000 | 0.485 | 0.000 | 0.000 | 0.485 |
| Spanish | 0 | 4,251 | 422 | 3 | 4,676 | 0.000 | 6.802 | 0.998 | 0.013 | 7.813 |
| OASIS | 2,161 | 1,394 | 0 | 0 | 3,555 | 3.502 | 1.700 | 0.000 | 0.000 | 5.202 |
| Dev. Studies-English Dev. Studies-Math | 192 1,104 | 0 0 | 0 0 | 0 | 192 1,104 | 0.311 1.789 | 0.000 0.000 | 0.000 0.000 | 0.000 | 0.311 1.789 |
| Dev. Studies-Math Dev. Studies-Reading | 28 | 0 | 0 | 0 | 28 | 0.045 | 0.000 | 0.000 | 0.000 | 0.045 |
| Regents' Reading | 837 | o | 0 | 0 | 837 | 1.357 | 0.000 | 0.000 | 0.000 | 1.357 |
| VSU Freshman Orientation | 0 | 1,394 | 0 | 0 | 1,394 | 0.000 | 1.700 | 0.000 | 0.000 | 1.700 |
| PERSPECTIVES | 0 | 3,900 | 0 | 0 | 3,900 | 0.000 | 4.756 | 0.000 | 0.000 | 4.756 |
| PHILOSOPHY Philosophy | <i>0</i> 0 | <i>2,430</i> 1,866 | 1,347 996 | 3 3 | 3,780 2,865 | <i>0.000</i> 0.000 | 2.963 2.276 | 2.085 1.542 | 0.007 0.007 | 5.056 3.825 |
| Religious Studies | 0 | 564 | 351 | 0 | 2,805 | 0.000 | 0.688 | 0.543 | 0.000 | 1.231 |
| PHYSICS, ASTRON. & GEOSCIENCES | 0 | 9,369 | 824 | 0 | 10,193 | 0.000 | 14.990 | 1.948 | 0.000 | 16.938 |
| Astronomy | 0 | 1,887 | 37 | 0 | 1,924 | 0.000 | 3.019 | 0.087 | 0.000 | 3.107 |
| Engineering | 0 | 259 | 0 | 0 | 259 | 0.000 | 0.414 | 0.000 | 0.000 | 0.414 |
| Geography Geology | 0 0 | 4,057 1,612 | 536 105 | 0 | 4,593 1,717 | 0.000 0.000 | 6.491 2.579 | 1.267 0.248 | 0.000 | 7.758 2.827 |
| Integrated Science | 0 | 1,612 | 0 | 0 | 1,717 | 0.000 | 0.024 | 0.248 | 0.000 | 0.024 |
| Physics | 0 | 975 | 146 | 0 | 1,121 | 0.000 | 1.560 | 0.345 | 0.000 | 1.905 |
| Physical Science | 0 | 564 | 0 | 0 | 564 | 0.000 | 0.902 | 0.000 | 0.000 | 0.902 |
| POLITICAL SCIENCE | 0 | 7,875 | 2,158 | 2,083 | 12,116 | 0.000 | 8.949 | 3.188 | 5.089 | 17.226 |
| Legal Assistant Studies Political Science | 0 0 | 114 7,761 | 309 1,849 | 0 243 | 423 9,853 | 0.000 0.000 | 0.130 8.819 | 0.456 2.731 | 0.000 0.546 | 0.586 12.097 |
| Public Administration | 0 | 0 | 1,849 | 1,840 | 1,840 | 0.000 | 0.000 | 0.000 | 4.543 | 4.543 |
| SCIENCE | 0 | 0 | 596 | 0 | 596 | 0.000 | 0.000 | 0.810 | 0.000 | 0.810 |
| SOCIOLOGY, ANTHRO. & C.J. | 0 | 6,216 | 7,808 | 1,328 | 15,352 | 0.000 | 7.064 | 11.533 | 2.984 | 21.581 |
| Anthropology | 0 | 1,488 | 603 | 0 | 2,091 | 0.000 | 1.691 | 0.891 | 0.000 | 2.582 |
| Criminal Justice Marriage & Family Therapy | 0 | 1,485 0 | 4,140 0 | 294 668 | 5,919 668 | 0.000 0.000 | 1.688 0.000 | 6.115 0.000 | 0.661 1.501 | 8.463 1.501 |
| Sociology | 0 | 0 3,243 | 3,065 | 366 | 6,674 | 0.000 | 0.000 3.685 | 0.000 4.527 | 0.822 | 9.035 |
| INTERNATIONAL STUDIES | 0 | 36 | 252 | 3 | 291 | 0.000 | 0.044 | 0.390 | 0.007 | 0.441 |
| WOMEN'S STUDIES | 0 | 462 | 246 | 0 | 708 | 0.000 | 0.563 | 0.381 | 0.000 | 0.944 |
| | 0 | 9,973 | 15,925 | 639 | 26,537 | 0.000 | 12.162 | 24.652 | 1.578 | 38.392 |
| ACCOUNTING & FINANCE Accounting | <i>0</i> 0 | 2,778 2,778 | <i>4,335</i> 2,370 | <i>0</i> 0 | 7,113 5,148 | <i>0.000</i> 0.000 | 3.388 3.388 | 6.711 3.669 | <i>0.000</i> 0.000 | 10.098 7.057 |
| Finance | 0 | 2,778 | 2,370 | 0 | 5,148 1,965 | 0.000 | 0.000 | 3.669 | 0.000 | 3.042 |
| MANAGEMENT | 0 | 3,480 | 6,781 | 0 | 10,261 | 0.000 | 4.244 | 10.497 | 0.000 | 14.741 |
| Business Administration | 0 | 2,848 | 1,581 | 0 | 4,429 | 0.000 | 3.473 | 2.447 | 0.000 | 5.921 |
| Computer Info. Syst. Management | 0 | 632 | 654 | 0 | 1,286 | 0.000 | 0.771 | 1.012 | 0.000 | 1.783 |
| | 0 | 0 | 4,546 | 0 | 4,546 | 0.000 | 0.000 | 7.037 | 0.000 | 7.037 |
| MARKETING & ECONOMICS | <i>0</i> 0 | 3,573 3,573 | <i>4,809</i> 756 | <i>0</i> 0 | 8,382 4,329 | <i>0.000</i> 0.000 | <i>4.357</i> 4.357 | 7. <i>444</i> 1.170 | 0.000 | 11.802 5.528 |
| Economics Marketing | 0 | 3,573 | 756 4,053 | 0 | 4,329 4,053 | 0.000 | 4.357 | 1.170 6.274 | 0.000 | 5.528 6.274 |
| MASTERS OF BUS. ADMIN. | 0 | 0 | 4,055 | 459 | 4,053 | 0.000 | 0.000 | 0.000 | 1.133 | 1.133 |
| MASTERS OF BUS. ADMIN WEB | 0 | o | 0 | 180 | 180 | 0.000 | 0.000 | 0.000 | 0.444 | 0.444 |
| | | | | | | | | | | |

VALDOSTA STATE UNIVERSITY 2003 FACT BOOK

DETAILED CREDIT HOUR PRODUCTION & FACULTY POSITIONS EARNED BY COLLEGE & DEPARTMENT, 2002 - 2003, CONTINUED

| | | | | | | Total Faculty Positions Earned | | | | b | |
|--|----------|-----------------|-------------------|---------------|-----------------|----------------------------------|-----------------|-----------------|-----------------|--------------|--|
| COLLEGE/ | Tota | al Semeste | r Credit H | our Produc | ction | (Using the 12 hour/week Formula) | | | | | |
| DEPARTMENTS | | | | | | | | | | | |
| Levels | Learning | LPD | UPD | GPD | Total | Learning | LPD | UPD | GPD | Total | |
| EDUCATION | 0 | 19.412 | 25.230 | 17.441 | 62.083 | 0.000 | 23.308 | 38.664 | 42.670 | 104.641 | |
| BUSINESS & VOC ED. | 0 | 19,412 3,617 | -, | 17,441 894 | 62,083 8,054 | | 23.308 4.411 | 38.664 5.485 | 42.670 2.207 | 104.641 | |
| Adult and Career Education | 0 | 3,077 | 3,543 | | 8,054 7,512 | 0.000 | | | - | 11.442 | |
| Bus. & Vocational Ed. | 0 | 3,075 | 3,543 0 | 894 0 | 7,512 | 0.000 | 3.750 0.000 | 5.485 0.000 | 2.207 0.000 | 0.000 | |
| | 0 | 542 | 0 | 0 | 542 | | | | | 0.66 | |
| Dental Hygiene Program Vocational Education | 0 | 542 | 0 | 0 | 542 | 0.000 0.000 | 0.661 0.000 | 0.000 0.000 | 0.000 0.000 | 0.000 | |
| EARLY CHILD & READ, ED. | 0 | 0 | 5.826 | 2.337 | 8.163 | | 0.000 | 9.019 | 5.770 | 14.789 | |
| | 0 | 0 | - , | , | -, | | 0.000 | | 3.086 | 9.142 | |
| Early Child Education | 0 | | 3,912 | 1,250 | 5,162 | | | 6.056 | | | |
| Reading Education ED. LEADERSHIP | 0 | 0 0 | 1,914 <i>0</i> | 1,087 | 3,001 | 0.000 | 0.000 | 2.963 | 2.684 | 5.64 9.64 | |
| - | | | | 3,905 | 3,905 | 0.000 | 0.000 | 0.000 | 9.642 | | |
| Ed. Leadership | 0 | 0 | 0 | 2,933 | 2,933 | | 0.000 | 0.000 | 7.242 | 7.242 | |
| Ed. Leadership Research | 0 | 0 | 0 | 972 | 972 | 0.000 | 0.000 | 0.000 | 2.400 | 2.400 | |
| KINESIOLOGY & PHYSICAL ED. | 0 | 6,236 | 4,978 | 222 | 11,436 | 0.000 | 7.605 | 7.706 | 0.548 | 15.859 | |
| Kinesiology/Physical Ed. | 0 | 6,236 | 4,978 | 222 | 11,436 | | 7.605 | 7.706 | 0.548 | 15.859 | |
| MIDDLE GRADES ED. | 0 | 0 | 966 | 679 | 1,645 | | 0.000 | 1.495 | 1.677 | 3.172 | |
| PERSPECTIVES | 0 | 1,046 | 0 | 0 | 1,046 | | 1.276 | 0.000 | 0.000 | 1.276 | |
| PSYCHOLOGY & COUNSELING | 0 | 4,395 | 5,527 | 1,778 | 11,700 | | 4.994 | 8.164 | 3.996 | 17.154 | |
| Psychology | 0 | 4,395 | 5,527 | 1,198 | 11,120 | | 4.994 | 8.164 | 2.692 | 15.850 | |
| School Counseling/Psychology | 0 | 0 | 0 | 580 | 580 | | 0.000 | 0.000 | 1.303 | 1.303 | |
| SECONDARY EDUCATION | 0 | 1,422 | 940 | 3,751 | 6,113 | | 1.734 | 1.455 | 9.262 | 12.45 | |
| Curriculum and Instruction | 0 | 0 | 0 | 411 | 411 | 0.000 | 0.000 | 0.000 | 1.015 | 1.015 | |
| General Education | 0 | 0 | 0 | 1,251 | 1,251 | 0.000 | 0.000 | 0.000 | 3.089 | 3.089 | |
| Instructional Technology | 0 | 0 | 0 | 1,653 | 1,653 | | 0.000 | 0.000 | 4.081 | 4.08 | |
| Middle/Secondary Education | 0 | 1,422 | 0 | 312 | 1,734 | 0.000 | 1.734 | 0.000 | 0.770 | 2.50 | |
| Secondary Education | 0 | 0 | 940 | 124 | 1,064 | 0.000 | 0.000 | 1.455 | 0.306 | 1.761 | |
| SPECIAL EDUCATION | 0 | 1,812 | 3,173 | 3,799 | 8,784 | 0.000 | 2.210 | 4.912 | 9.380 | 16.502 | |
| Communication Disorders | 0 | 96 | 1,554 | 2,462 | 4,112 | 0.000 | 0.117 | 2.406 | 6.079 | 8.602 | |
| Interpreting | 0 | 0 | 222 | 0 | 222 | 0.000 | 0.000 | 0.344 | 0.000 | 0.344 | |
| Special Education | 0 | 1,716 | 1,397 | 1,337 | 4,450 | | 2.093 | 2.163 | 3.301 | 7.556 | |
| SPEC EDU/COM DIS/ERL CHLD/READ | 0 | 0 | 259 | 76 | 335 | 0.000 | 0.000 | 0.401 | 0.188 | 0.589 | |
| COOPERATIVE EDUCATION | 0 | 884 | 18 | 0 | 902 | 0.000 | 1.078 | 0.028 | 0.000 | 1.106 | |
| NURSING | 0 | 130 | 4,286 | 289 | 4705 | 0.000 | 0.159 | 10.019 | 1.279 | 11.45 | |
| NURSING | 0 | 0 | 4,238 | 289 | 4,527 | 0.000 | 0.000 | 10.019 | 1.279 | 11.298 | |
| NUTRITION | 0 | 0 | 48 | 0 | 48 | 0.000 | 0.000 | 0.113 | 0.000 | 0.113 | |
| PERSPECTIVES | 0 | 130 | 0 | 0 | 130 | 0.000 | 0.159 | 0.000 | 0.000 | 0.159 | |
| SOCIAL WORK | 0 | 0 | 0 | 1,528 | 1,528 | 0.000 | 0.000 | 0.000 | 3.434 | 3.43 | |
| SOCIAL WORK | 0 | 0 | 0 | 1,528 | 1,528 | | 0.000 | 0.000 | 3.434 3.434 | 3.43 | |
| | 0 | 0 | 0 | 1,520 | 1,520 | 0.000 | 0.000 | 0.000 | 5.434 | 5.45 | |
| MISCELLANEOUS | 0 | 1,158 | 270 | 375 | 1,803 | | 1.411 | 0.418 | 0.843 | 2.67 | |
| Aerospace Studies | 0 | 274 | 270 | 0 | 544 | 0.000 | 0.334 | 0.418 | 0.000 | 0.75 | |
| Library Science | 0 | 16 | 0 | 375 | 391 | 0.000 | 0.018 | 0.000 | 0.843 | 0.86 | |
| PERSPECTIVES | 0 | 868 | 0 | 0 | 868 | 0.000 | 1.059 | 0.000 | 0.000 | 1.059 | |
| UNIVERSITY TOTALS | 2,661 | 143,582 | 84,761 | 24,886 | 255,890 | 4.312 | 188.381 | 144.211 | 60.876 | 397.78 | |

KEY

Learning = Learning Support courses LDP = 1000 & 2000 level courses

UDP = 3000 & 4000 level courses

GDP = 5000 & 4000 level courses GDP = 5000 through 9000 level courses

FACULTY POSITIONS EARNED FORMULAS

| | 12 hour/week Formu | la: | | |
|--------------|--|---------------|--------------|---------------|
| | LDP | UDP | GDP | |
| Group 1 | 880 | 677 | 445 | |
| Group 2 | 820 | 646 | 405 | |
| Group 3 | 625 | 423 | 226 | |
| Group 4 | 617 | 0 | 0 | |
| Group 5 | 0 | 0 | 273 | |
| Group 2: Are | r, Letters, Library Scier a Studies, Business, Co athematics, Public Affai | ommunication | s, Education | n, Home Econo |
| | iculture, Architecture, E e & Applied Arts, Forei | U | | |
| Group 4: Rer | nedial/Developmental | Programs | | |
| Group 5: Mer | dicine Dentistry Veter | inary Medicin | 0 | |

The 12 hour/week formula is used to determine Faculty Positions Earned under the semester system, assuming the professors will teach an average of 12 hours per week.

NOTE: The University System operates under a formula funding system. The formula serves as a basis for requesting funding from the Legislature only and is not used to allocate money to the various institutions.

NOTE: Differences between Credit Hour Production and Faculty Positions Earned and Detailed Credit Hours and Faculty Positions Earned on the previous table are due to rounding.

SOURCE: Semester Enrollment Analysis Reports, prepared by Office of the Registrar and the MIS/Information Technology of VSU

DEGREES CONFERRED - FISCAL YEARS 1999 THROUGH 2003

| Degree/ | FY 20 | 03 TEF | RMS | | FIS | CAL YE | ARS | | 5-Year |
|---|-------|--------|------|------|------|--------|------|------|--------|
| DISCIPLINE | Sp03 | F02 | Su02 | FY03 | FY02 | FY01 | FY00 | FY99 | Total |
| AACC-Associate of Arts Core Curriculum | 20 | 23 | 16 | 59 | 43 | 39 | 28 | 29 | 198 |
| ASSOCIATE OF ARTS | 20 | 23 | 16 | 59 | 43 | | 28 | 29 | 198 |
| AAS-Associate of Applied Science | 21 | 8 | 7 | 36 | 32 | | 29 | 26 | 156 |
| INFORMATION PROCESSING | 0 | 0 | 0 | 0 | 0 | | 0 | | 1 |
| VO-TECH COLLEGE (All Majors) | 21 | 8 | 7 | 36 | 32 | | 29 | 25 | 155 |
| BA-Bachelor of Arts | 67 | 53 | 56 | 176 | 176 | | 198 | 203 | 935 |
| ART | 1 | 0 | 1 | 2 | 6 | | 5 | 2 | 16 |
| ECONOMICS | 0 | 0 | 0 | 0 | 1 | 0 | 4 | | 10 |
| ENGLISH | 9 | 5 | 6 | 20 | 22 | 19 | 23 | 21 | 105 |
| FRENCH | 0 | 0 | 0 | 0 | 1 | 1 | 1 | 2 | 5 |
| HISTORY | 10 | 15 | 8 | 33 | 33 | 25 | 30 | 22 | 143 |
| LEGAL ASSISTANT | 3 | 2 | 2 | 7 | 14 | 9 | 8 | 10 | 48 |
| MATHEMATICS | 1 | 0 | 0 | 1 | 0 | 0 | 0 | 2 | 3 |
| MUSIC | 1 | 0 | 1 | 2 | 6 | 2 | 3 | 2 | 15 |
| PHILOSOPHY | 2 | 1 | 0 | 3 | 1 | 6 | 4 | 8 | 22 |
| POLITICAL SCIENCE | 12 | 7 | 13 | 32 | 19 | 25 | 34 | 37 | 147 |
| PSYCHOLOGY | 10 | 6 | 2 | 18 | 11 | 12 | 10 | 10 | 61 |
| SOCIOLOGY | 13 | 17 | 23 | 53 | 57 | 70 | 68 | 69 | 317 |
| SPANISH | 5 | 0 | 0 | 5 | 5 | 12 | 8 | 13 | 43 |
| BAS-Bachelor of Applied Science | 6 | 5 | 4 | 15 | 13 | 20 | 12 | 13 | 73 |
| TECHNICAL STUDIES | 6 | 5 | 4 | 15 | 13 | 20 | 12 | 13 | 73 |
| BBA-Bachelor of Business Administration | 144 | 101 | 45 | 290 | 276 | 295 | 282 | 245 | 1388 |
| ACCOUNTING | 26 | 25 | 2 | 53 | 66 | 58 | 55 | 60 | 292 |
| ECONOMICS | 6 | 3 | 0 | 9 | 9 | 5 | 9 | 8 | 40 |
| FINANCE | 20 | 10 | 6 | 36 | 35 | 25 | 43 | 26 | 165 |
| MANAGEMENT | 53 | 35 | 17 | 105 | 99 | 129 | 107 | 101 | 541 |
| MARKETING | 39 | 28 | 20 | 87 | 67 | 78 | 68 | 50 | 350 |
| BFA-Bachelor of Fine Arts | 75 | 62 | 21 | 158 | 145 | 130 | 112 | 118 | 663 |
| ART | 14 | 1 | 1 | 16 | 28 | 5 | 7 | 6 | 62 |
| ART EDUCATION | 3 | 0 | 0 | 3 | 3 | 26 | 18 | 15 | 65 |
| INTERIOR DESIGN | 8 | 0 | 4 | 12 | 5 | 0 | 0 | 0 | 17 |
| MASS MEDIA | 9 | 15 | 6 | 30 | 19 | 2 | 0 | 0 | 51 |
| SPEECH AND DRAMA | 28 | 41 | 8 | 77 | 63 | 58 | 60 | 58 | 316 |
| THEATRE ARTS | 13 | 5 | 2 | 20 | 27 | 39 | 27 | 39 | 152 |
| BGS-Bachelor of General Studies | 7 | 6 | 1 | 14 | 17 | 14 | 18 | 27 | 90 |
| GENERAL STUDIES PROGRAM | 7 | 6 | 1 | 14 | 17 | 14 | 18 | 27 | 90 |
| BS-Bachelor of Science | 70 | 65 | 38 | 173 | 155 | 134 | 149 | 129 | 740 |
| ADMINISTRATIVE SERVICES | 1 | 3 | 2 | 6 | 10 | 4 | 3 | 6 | 29 |
| APPLIED MATHEMATICS | 2 | 3 | 0 | 5 | 3 | 3 | 2 | 7 | 20 |
| ASTRONOMY | 1 | 0 | 0 | 1 | 0 | 2 | 0 | 0 | 3 |
| BIOLOGY | 14 | 16 | 9 | 39 | 42 | 40 | 55 | 47 | 223 |
| CHEMISTRY | 1 | 1 | 3 | 5 | 5 | 4 | 6 | 1 | 21 |
| COMPUTER INFORMATION SYSTEMS | 7 | 17 | 1 | 25 | 23 | 10 | 4 | 10 | 72 |
| COMPUTER SCIENCE | 6 | 2 | 1 | 9 | 9 | 8 | 6 | 7 | 39 |
| ENVIRONMENTAL GEOGRAPHY | 3 | 6 | 6 | 15 | 13 | 15 | 16 | 6 | 65 |
| PHYSICS | 2 | 2 | 1 | 5 | 1 | 2 | 3 | 1 | 12 |
| PSYCHOLOGY | 18 | 15 | 15 | 48 | 38 | 32 | 39 | 29 | 186 |
| SPORTS MEDICINE | 15 | 0 | 0 | 15 | 11 | 14 | 15 | 15 | 70 |
| BM-Bachelor of Music | 12 | 9 | 4 | 25 | 17 | 19 | 22 | 15 | 98 |
| MUSIC | 0 | 0 | 0 | 0 | 0 | 11 | 17 | 9 | 37 |
| MUSIC EDUCATION | 9 | 6 | 1 | 16 | 8 | 0 | 0 | 0 | 8 |
| MUSIC PERFORMANCE | 3 | 3 | 3 | 9 | 9 | 8 | 5 | 6 | 37 |
| BACJ-Bachelor of Arts in Criminal Justice | 29 | 33 | 17 | 79 | 65 | 57 | 85 | 59 | 345 |
| CRIMINAL JUSTICE | 29 | 33 | 17 | 79 | 65 | 57 | 85 | 59 | 345 |

SOURCE: Quarterly/Semester Enrollment Analysis Reports, prepared by Office of the Registrar and the MIS/Information Technology of VSU.

| Degree/ | FY 20 | 03 TER | | | | AL YEA | | | 5-Year |
|---|----------|---------|---------|----------|----------|----------|----------|----------|------------|
| DISCIPLINE | Sp03 | F02 | Su02 | FY 03 | FY 02 I | FY 01 | TY 00 | FY 99 | Total |
| BSED-Bachelor of Science in Education | 194 | 114 | 16 | 324 | 258 | 269 | 373 | 365 | 1589 |
| BUSINESS EDUCATION | 8 | 3 | 0 | 11 | 14 | 3 | 7 | 7 | 42 |
| EARLY CHILDHOOD EDUCATION | 65 | 64 | 0 | 129 | 84 | 100 | 117 | 132 | 562 |
| EDUCATIONAL DISORDER INTERPRETING | 3 | 0 | 0 | 3 | 0 | 0 | 0 | 0 | 3 |
| MIDDLE GRADES EDUCATION | 19 | 10 | 1 | 30 | 33 | 30 | 32 | 38 | 163 |
| | 16 | 9 | 0 | 25 | 17 | 11 | 26 | 15 | 94 |
| | 17 | 11 1 | 2 0 | 30 | 39 | 42 | 56 | 32 | 199 |
| (SLP) COMMUNICATION DISORDERS SPECIAL EDUCATION | 26 25 | 1 | 3 | 27 29 | 15 18 | 36 16 | 57 27 | 66 22 | 201 112 |
| TRADE & INDUSTRIAL EDUCATION | 25 15 | 15 | 10 | 29 40 | 38 | 31 | 27 51 | 22 53 | 213 |
| BSES-Bachelor of Science in Exercise Science | 3 | 7 | 7 | 17 | 21 | 30 | 19 | 12 | 99 |
| EXERCISE SCIENCE | 3 | 7 | . 7 | 17 | 21 | 30 | 19 | 12 | 99 |
| BSN-Bachelor of Science in Nursing | 39 | 24 | 0 | 63 | 58 | 52 | 44 | 96 | 313 |
| NURSING | 39 | 24 | 0 | 63 | 58 | 52 | 44 | 96 | 313 |
| BSHF-Bachelor of Science in Health Fitness | 0 | 0 | 0 | 0 | 0 | 0 | 0 | 13 | 13 |
| HEALTH FITNESS | 0 | 0 | 0 | 0 | 0 | 0 | 0 | 13 | 13 |
| EDD-Doctorate in Education | 5 | 6 | 0 | 11 | 19 | 0 | 2 | 8 | 40 |
| ADULT & VOCATIONAL EDUCATION | 1 | 0 | 0 | 1 | 1 | 0 | 2 | 0 | 4 |
| CURRICULUM AND INSTRUCTION | 1 | 4 | 0 | 5 | 8 | 0 | 0 | 8 | 21 |
| EDUCATIONAL LEADERSHIP | 3 | 2 | 0 | 5 | 10 | 0 | 0 | 0 | 15 |
| EDS-Specialist in Education | 15 | 11 | 29 | 55 | 138 | 15 | 46 | 41 | 295 |
| BUSINESS EDUCATION | 0 | 0 2 | 0 | 0 | 1 | 1 | 0 | 1 | 3 |
| COUNSELING & GUIDANCE EDUCATIONAL LEADERSHIP | 0 2 | 2 7 | 1 22 | 3 31 | 1 30 | 1 5 | 2 10 | 3 | 10 |
| EARLY CHILDHOOD EDUCATION | 2 | 1 | 22 | 31 | 30 | 5 1 | 10 | 10 1 | 86 48 |
| INSTRUCTION TECH (CURRICULUM & INSTRUCTION) | 11 | 0 | 3 | 14 | 29 | 0 | 0 | 2 | 48 45 |
| MIDDLE GRADES EDUCATION | 0 | 0 | 0 | 0 | 18 | 0 | 1 | 2 | 22 |
| READING EDUCATION | 0 | 0 | o | 0 | 0 | 0 | 2 | 4 | 6 |
| SECONDARY EDUCATION | 0 | 1 | 1 | 2 | 17 | 3 | 10 | 4 | 36 |
| SPECIAL EDUCATION | 1 | 0 | 1 | 2 | 3 | 2 | 6 | 7 | 20 |
| SCHOOL PSYCHOLOGY | 1 | 0 | 1 | 2 | 3 | 1 | 3 | 6 | 15 |
| VOCATIONAL EDUCATION | 0 | 0 | 0 | 0 | 3 | 1 | 0 | 0 | 4 |
| MA-Master of Arts | 3 | 3 | 2 | 8 | 5 | 9 | 10 | 11 | 43 |
| ENGLISH | 3 | 2 | 2 | 7 | 3 | 5 | 2 | 5 | 22 |
| HISTORY | 0 | 1 | 0 | 1 | 2 | 4 | 8 | 6 | 21 |
| MACC-Master of Accountancy | 0 | 0 | 2 | 2 | 8 | 6 | 9 | 4 | 29 |
| ACCOUNTING | 0 | 0 | 2 | 2 | 8 | 6 | 9 | 4 | 29 |
| MAED-Master of Art Education | 1 | 1 | 1 | 3 | 2 | 1 | 0 | 2 | 8 |
| ART EDUCATION | 1 | 1 | 1 | 3 | 2 | 1 | 0 | 2 | 8 |
| MBA-Master of Business Administration | 5 | 6 | 7 | 18 | 11 | 10 | 4 | 7 | 50 |
| MASTER BUSINESS ADMINISTRATION | 5 | 6 | 7 | 18 | 11 | 10 | 4 | 7 | 50 |
| MED-Master of Education | 72 | 52 | 101 | 225 | 251 | 206 | 243 | 284 | 1209 |
| ADULT & VOCATIONAL EDUCATION | 1 | 0 | 0 | 1 | 7 | 4 | 0 | 0 | 12 |
| | 1 | 0 | 1 | 2 | 1 | 5 | 4 | 3 | 15 |
| COUNSELING & GUIDANCE (SCHOOL COUNSELING) EDUCATIONAL LEADERSHIP | 11 7 | 0 3 | 2 19 | 13 29 | 9 39 | 6 19 | 15 36 | 8 33 | 51 156 |
| | | - | | | | | | | |
| EARLY CHILDHOOD EDUCATION INSTRUCTIONAL TECHNOLOGY | 4 5 | 2 12 | 35 6 | 41 23 | 43 19 | 17 15 | 29 10 | 25 27 | 155 94 |
| MIDDLE GRADES EDUCATION | 2 | 0 | 11 | 13 | 13 | 7 | 8 | 19 | 61 |
| PHYSICAL EDUCATION | 6 | 2 | 1 | 9 | 5 | 6 | 8 | 4 | 32 |
| READING EDUCATION | 1 | 1 | 8 | 10 | 9 | 11 | 7 | 6 | 43 |
| SECONDARY EDUCATION | 2 | 0 | 4 | 6 | 16 | 11 | , 15 | 13 | 61 |
| SPECIAL EDUCATION | 17 | 3 | 2 | 22 | 18 | 31 | 22 | 19 | 112 |
| (SLP) COMMUNICATION DISORDERS | 15 | 23 | 10 | 48 | 66 | 72 | 76 | 117 | 379 |
| VOCATIONAL EDUCATION | 0 | 6 | 2 | 8 | 5 | 2 | 13 | 10 | 38 |
| MLIS-Master of Library and Information Science | 0 | 0 | 1 | 1 | 0 | 0 | 0 | 0 | 1 |
| LIBRARY AND INFORMATION SCIENCE | 0 | 0 | 1 | 1 | 0 | 0 | 0 | 0 | 1 |
| MMED-Master of Music Education | 2 | 2 | 3 | 7 | 4 | 3 | 4 | 4 | 22 |
| MUSIC EDUCATION | 2 | 2 | 3 | 7 | 4 | 3 | 4 | 4 | 22 |
| MPA-Master of Public Administration | 21 | 11 | 11 | 43 | 47 | 49 | 39 | 24 | 202 |
| PUBLIC ADMINISTRATION | 21 | 11 | 11 | 43 | 47 | 49 | 39 | 24 | 202 |
| MS-Master of Science | 13 | 8 | 15 | 36 | 57 | 36 | 29 | 29 | 187 |
| CRIMINAL JUSTICE | 3 | 3 | 2 | 8 | 18 | 16 | 10 | 0 | 52 |
| MARRIAGE AND FAMILY THERAPY | 0 | 1 | 5 | 6 | 14 | 4 | 0 | 0 | 24 |
| PSYCHOLOGY | 7 | 4 | 3 | 14 | 14 | 9 | 7 | 13 | 57 |
| SOCIOLOGY | 3 | 0 | 5 | 8 | 11 | 7 | 12 | 16 | 54 |
| | 1 | 1 | 2 | 4 | 3 | 16 | 4 | 9 | 36 |
| MSN-Master of Science in Nursing | | - | | | | | | | |
| NURSING | 1 | 1 | 2 | 4 | 3 | 16 | 4 | 9 | 36 |
| NURSING MSW-Master of Social Work | 31 | 1 | 1 | 33 | 23 | 38 | 21 | 25 | 140 |
| NURSING | | | | | | | | - | |

VALDOSTA STATE UNIVERSITY 2003 FACT BOOK

Associate of Arts College-wide

Associate of Applied Science VSU-VO Tech Cooperative Programs

Dental Hygiene

Bachelor of Applied Science

Technical Studies

Bachelor of Arts

Art Economics English French History Legal Assistant Studies Mathematics Music Philosophy Political Science Psychology Sociology/Anthropology Spanish

Bachelor of Arts in Criminal Justice Criminal Justice

Bachelor of Business Administration

Accounting Economics Finance Management Marketing

Bachelor of Fine Arts

Art Art Education Interior Design Mass Media Speech Communication Theatre Arts

Bachelor of Music Music Education Music Performance

Bachelor of General Studies General Studies

Academic Majors Offered

Bachelor of Science

Administrative Services Applied Mathematics Astronomy Biology Chemistry Computer Information Systems Computer Science Environmental Geography Physics Psychology Sports Medicine/Athletic Training

Bachelor of Science in Education

Business Education Communication Disorders Early Childhood Education French Education Health and Physical Education Middle Grades Education Secondary Education Spanish Education Special Education/Mild Disabilities Special Education/Mental Retardation Special Education/Mental Retardation Special Education/Deaf & Hard of Hearing American Sign Language/Interpreting Special Education/Interrelated Technical, Trade, and Industrial Education

Bachelor of Science in Exercise Science Exercise Science

Bachelor of Science in Nursing Nursing

Master of Art Education Art Education

Master of Business Administration Business Administration

Master of Music Education Music Education

Master of Science in Nursing Nursing

Master of Public Administration Public Administration

Master of Science

Criminal Justice Clinical Psychology Industrial Psychology Marriage and Family Therapy Sociology

Master of Education

Building & System Level Leadership Business Education Career Education Communication Disorders Early Childhood Education Health and Physical Education Instructional Technology Middle Grades Education Reading Education Secondary Education School Counseling Special Education, Mild Disabilities Special Education, Mental Retardation

Master of Social Work Social Work

Master of Arts

English History

Master of Library and Information Science Library and Information Science

Specialist in Education

Building & System Level Leadership Career Education Early Childhood Education Instructional Technology Middle Grades Education Reading Education School Counseling School Psychology Secondary Education Special Education

Doctor of Education

Adult and Vocational Education Curriculum and Instruction Educational Leadership

Degrees Conferred by Colleges Fiscal Years 1999 through 2003

| Undergraduate Students | | | | | | | | Graduate Students | | | | | |
|---------------------------------|-------|-------|-------|-------|-------|-----------------|--|-------------------|-------|------|------|------|-----------------|
| COLLEGE | FY03 | FY02 | FY01 | FY00 | FY99 | 5-Year Total | | FY03 | FY02 | FY01 | FY00 | FY99 | 5-Year Total |
| Arts | 187 | 174 | 152 | 142 | 137 | 792 | | | 0 C | 0 | 0 | 0 | 0 |
| Arts & Sciences | 509 | 457 | 446 | 483 | 451 | 2,346 | | 73 | | 85 | 71 | 51 | 375 |
| Business Administration | 290 | 276 | 295 | 282 | 245 | 1,388 | | 20 |) 19 | 16 | 13 | 11 | 79 |
| Education | 380 | 311 | 329 | 420 | 421 | 1,861 | | 315 | 5 428 | 234 | 302 | 352 | 1,631 |
| Nursing | 63 | 58 | 52 | 44 | 96 | 313 | | | 4 3 | 16 | 4 | 9 | 36 |
| Social Work | 0 | 0 | 0 | 0 | 0 | 0 | | 33 | 3 23 | 38 | 21 | 25 | 140 |
| Library and Information Science | 0 | 0 | 0 | 0 | 0 | 0 | | | 1 0 | 0 | 0 | 0 | 1 |
| TOTAL | 1,429 | 1,276 | 1,274 | 1,371 | 1,350 | 6,700 | | 446 | 568 | 389 | 411 | 448 | 2,262 |

Source: 2003-2004 VSU Undergraduate Bulletin, pages 93-94; Quarterly/Semester Enrollment Analysis Reports, prepared by Office of the Registrar and the MIS/Information Technology of VSU.

UNIVERSITY-WIDE MAJOR/COURSE DESIGNATION ABBREVIATIONS

| ACCT | Accounting |
|------|---|
| ACED | Adult and Career Education |
| | African American Studies |
| ANTH | Anthropology |
| ARFD | Art Education |
| ARID | Interior Design |
| ARST | Special Topics in Art |
| ART | Art Studio and Art Appreciation |
| ARTH | Art History |
| AS | Aerospace Studies |
| ASTR | Astronomy |
| BIOL | Biology |
| BUSA | Business Administration |
| | Chemistry |
| CIED | Curriculum and Instruction |
| CISM | Computer Information Systems Management |
| CIT | Computer Information Systems Wanagement |
| | Communication Disorders |
| | Communication Arts |
| | Cooperative Education |
| | Criminal Justice |
| | Creative Writing |
| CS | Computer Science |
| DANC | |
| | Early Childhood Education |
| ECON | Economics |
| EDUC | Education |
| ENGL | English |
| ENGR | Engineering |
| ENSL | English for International Students |
| FIN | Finance |
| FLED | Foreign Language Education |
| FREN | French |
| GENS | General Studies |
| | Geography |
| GEOL | Geology |
| GRMN | German |
| HIST | History |
| HONS | Honors |
| INTL | International/Intercultural Studies |
| ITED | Instructional Technology |
| JAPN | Japanese |
| JOUR | Journalism |
| KSPE | Kinesiology and Physical Education |
| | |

| TATINT | T stin |
|--------|---|
| LATN | Latin Educational Londombin |
| LEAD | Educational Leadership |
| LEAS | Legal Assistant Studies |
| LIBS | Library Science |
| LING | Linguistics |
| MATH | Mathematics |
| MBA | Master of Business Administration |
| MCL | Modern and Classical Languages |
| MDIA | Mass Media |
| MFTH | Marriage & Family Therapy |
| MGED | Middle Grades Education |
| MGNT | Management |
| MKTG | Marketing |
| MLIS | Master of Library and Information Science |
| MSED | Middle and Secondary Education |
| MUE | Music Education |
| MUSC | Music |
| NURS | Nursing |
| NUTR | Nutrition |
| PADM | Public Administration |
| PERS | Perspective Courses |
| PHIL | Philosophy |
| PHSC | Physical Science |
| PHYS | Physics |
| POLS | Political Science |
| PSYC | Psychology and Counseling |
| READ | Reading Education |
| REL | Religious Studies |
| RGTE | Regents' Testing Program - Essay |
| RGTR | Regents' Testing Program - Reading |
| RSCH | Research |
| RUSS | Russian |
| SCHC | School Counseling |
| SCI | Science |
| SEEC | Secondary Education and Early Childhood |
| SEED | Secondary Education |
| SOCI | Sociology |
| SOWK | |
| SPAN | Spanish |
| SPEC | Special Education |
| THEA | Theatre |
| VSU | Freshman Orientation |
| | |

WMST Women's Studies

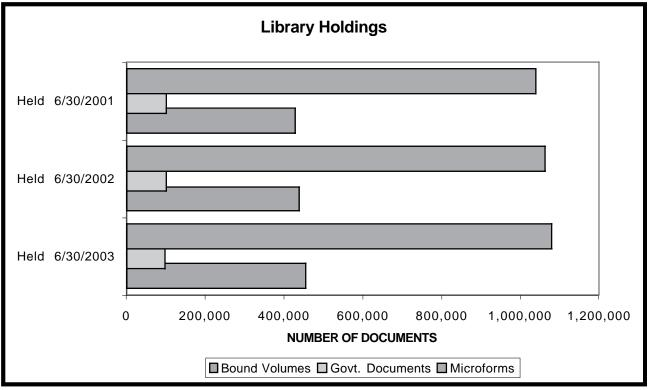
SOURCE: VSU Undergraduate Bulletin, 2003-2004, page 95

LIBRARY ACQUISITIONS - FISCAL YEARS 2001 THROUGH 2003

Description: Odum Library, completed in 1972, is the center of academic life for the campus. Having 87,230 square feet, it houses approximately 453,757 bound volumes. The new addition to the library will add another 96,794 square feet later in the Fall of 2003. The library also contains nearly 3,000 current periodicals and newspapers, and a microform collection of over one million units. The library is a selective depository of U.S. Government publications and maps, has a special collection in the field of Southern History, and houses the archives of Contemporary South Georgia History.

| LIBRARY ADDITIONS & HOLDINGS | Bookstock No. of Volumes | Govt. Documents, Collections | Microforms, All Types | Periodical, Serial Titles Received | Library Collection Acquisitions (FY) |
|------------------------------------|-----------------------------|---------------------------------|--------------------------|--|---|
| Added 2000-2001 | 7,098 | 4,570 | 25,712 | | |
| Held 6/30/2001 | 429,157 | 101,815 | 1,040,368 | | |
| As of 6/30/2001 | | | | 2,869 | \$1,011,912 |
| Added 2001-2002 | 11,206 | 738 | 20,827 | | |
| Held 6/30/2002 | 440,363 | 102,553 | 1,061,195 | | |
| As of 6/30/2002 | | | | 2,846 | \$1,013,905 |
| Added 2002-2003 | 13,394 | -3,284 | 17,151 | | |
| Held 6/30/2003 | 453,757 | 99,269 | 1,078,346 | | |
| As of 6/30/2003 | | | | 2,833 | \$1,033,674 |

Note: Due to the deletion of certain items at Odum Library, some numbers are less than those found in previous Fact Books. Government document additions are included in bookstock. As the present documents collection is catalogued, the count is deleted from the documents collection and added to the bookstock.



SOURCE: Odum Library, August 2003

ODUM LIBRARY COLLECTIONS

| Odum Libr | ary Collections, Fisc | Odum Library Collections, Fiscal Year 2003 | | | | | | | | |
|---|-----------------------|--|-----------|--|--|--|--|--|--|--|
| Material | Measurement | Added | Total | | | | | | | |
| Books, including bound | Volumes | 13,394 | 453,757 | | | | | | | |
| periodicals and catalogued government documents | Titles | 7,638 | 307,613 | | | | | | | |
| Government Documents | Units | -3,284 | 99,269 | | | | | | | |
| Serials (periodicals,news- | Total Subscriptions | -13 | 2,833 | | | | | | | |
| papers and magazines) | Titles | -13 | 2,821 | | | | | | | |
| Microforms | Units | 7,994 | 1,069,189 | | | | | | | |
| | Titles | 2,214 | 461,714 | | | | | | | |
| Manuscripts & Archives | Linear Feet | 46 | 771 | | | | | | | |
| Cartographic Materials | Units | 514 | 5,017 | | | | | | | |
| Graphic Materials | Units | 15 | 26,012 | | | | | | | |
| Sound Recordings | Units | 295 | 14,977 | | | | | | | |
| | Titles | 218 | 9,416 | | | | | | | |
| Film and Video | Units | 464 | 6,065 | | | | | | | |
| Materials | Titles | 318 | 4,765 | | | | | | | |
| Computer Files | Units | 43 | 2,694 | | | | | | | |
| | Titles | 13 | 1,285 | | | | | | | |
| Other Library Materials | Units | 68 | 12,664 | | | | | | | |

COMPUTER FACILITIES

The university operates a variety of sophisticated, state-of-the art computing and data networking facilities to support its academic, research and administrative activities. The facilities include several powerful UNIX-based central servers, 2,800 microcomputers, 65 high-end workstations and 40-45 distributed file servers running Novell NetWare or Microsoft NT, all of which are interconnected via a high speed data network.

VSU was recognized nationally in October 2001 by Yahoo! Internet Life magazine as one of the 'Top 100 Most Wired' campuses in the United States and is known in the University System of Georgia as a technology leader. Located in the Computer Center in Nevins Hall, 2 Hewlett-Packard 9000 large-scale business servers, models K460 and N4000, support all of the student information system as well as several other applications. VSU keeps updated with the state-wide implementation of the SCT Banner Student Information and Financial Aid Systems, which greatly enhances student support operations such as admissions. registration, advising and financial aid processing. Student registration and general access to data can be easily accomplished via the Web, the Campus Pipeline portal, and touch-tone telephone via the EPOS Integrated Voice Response System. The Business and Financial Software System from PeopleSoft Corporation, installed centrally by the Board of Regents, has been managed by VSU since June 1999 and placed in full production in November 2001. All systems utilize the Oracle RDBMS database product.

Housed in the Systems Support Center in Ashley Hall, a load balanced series of Sun E220R and E280R servers provide electronic mail services for the students, faculty and staff. A Sun 450 server supports the Campus Pipeline web portal product for the campus. Sun E420R and E450 servers provide live and archived video streaming for the campus, to include interface with VSU-TV. A Sun Server E420R supports VSU's popular and heavily utilized World Wide Web site and its thousands of pages. Another Sun Server E420R provides the WebCT online course server. A Sun Ultra Sparc 10 provides web-accessible mailing list services using the open source Mailman product. A pair of Sun Netra X1 systems provide DNS and DHCP services for the valdosta.edu domain. A Compaq Proliant ML350 NT5 server supports Microsoft FrontPage web page development for faculty and students. At the time of this writing 3 Sun V880 servers, 2 Sun E280R servers, and a 3510 storage array are being configured to replace existing equipment and to support the services listed above.

An extensive fiber-optic based data network, with its central hub of bridges and routers located in Pine Hall, provides Ethernet/Fast Ethernet (10/100 Mbps) and Gigabit Ethernet communications between all servers and microcomputers. The 20 miles of fiber and 62 miles of copper wire connect the main campus buildings, as well as three on North Campus, the VSU Regional Center for Continuing Education 1.0 mile away, Plant Operations 1.5 miles away and 12 buildings adjacent to the main campus. Internet access is provided via a Packet-Over-Sonet circuit (currently 25Mbps) to the state-wide PeachNet network. In addition to the 'hardwired' network described, VSU has also implemented an impressive wireless data network. Over 100 wireless access points have been installed in 20 buildings around the campus to create an 'umbrella' of coverage unrivaled by any school in the University System. All resident students have wireless capability; seven academic buildings and Odum Library are supported, as well as three student 'hang-outs' locations. To increase utilization 10 roll-around carts with 20 wireless laptops each have been provided to various academic departments for student checkout to use in classes. Microcomputers are provided to every faculty member and all staff in administrative offices. A total of 1,400 microcomputers are available to students in 48 labs and classrooms, with 10-50 machines each, located throughout the campus. Special purpose labs provide CAD, molecular modeling, graphics, and music software to support programs such as Pre-Engineering, Interior Design, Chemistry, and Music, Two labs are installed at Kings Bay Naval Base to support VSU operations at that location. All machines have the campus standard software installed: Microsoft Windows and Office Professional, communications products (Internet Explorer, Outlook, Netscape, Eudora, and others) and virus protection software. Various microcomputer servers, Sun and Silicon Graphics high-end workstations, local networks and other facilities are located in the colleges and administrative offices to provide additional support to students, faculty, and staff.

VSU's Odum Library operates two student computer labs with 20 PC's each, has 50 more PC's in student-friendly locations throughout the building and has 35 Galileo workstations. The library implemented a new web catalog from the Endeavor Company in January 2001, called GIL (Galileo Interconnected Libraries), which is now used by all University System schools. GIL provides not only a web interfaced catalog, but also the Georgia State Union Catalog (formerly PALS), making it possible to place electronic requests for books held by other USG libraries.


Specific information on the above can be obtained at the Information Technology division offices located in Ashley Hall, Second Floor, South or at its HELP-Desk in Ashley Hall, Rm. 114.

SOURCE: Information Technology Department, 2003

FACULTY INFORMATION

- Faculty Profile By Rank
- □ Faculty Profile By Gender and Race
- □ Faculty Profile By Tenure Status
- □ Full-Time Employees By Occupational Classification

- The rank distribution of the Valdosta State faculty is professor (twenty-six percent), associate professor (twenty-six percent), assistant professor (thirty-five percent), and instructor (twelve percent).
- Fifty-two percent of the faculty are tenured while another thirty percent are on track to become tenured.
- Females constitute forty-five percent of the faculty; ten percent of faculty members are self-declared minorities.



FACULTY PROFILE BY RANK

| Fiscal | Profe | ssor | Asso Profe | | | stant essor | Instr | uctor | Lect Otl | urer/ her | TOTAL |
|-----------|----------|------|---------------|-----|-----|----------------|-------|-------|-------------|--------------|-------|
| Years | <u>N</u> | % | <u>N</u> | % | N | % | N | % | N | % | |
| 2000-2001 | 85 | 25% | 103 | 30% | 124 | 36% | 31 | 9% | 0 | 0% | 343 |
| 2001-2002 | 89 | 27% | 106 | 33% | 115 | 35% | 8 | 2% | 6 | 2% | 324 |
| 2002-2003 | 99 | 26% | 99 | 26% | 133 | 35% | 46 | 12% | 0 | 0% | 377 |

FACULTY PROFILE BY GENDER AND RACE

| Fiscal | Ma | ale | Fen | nale | Bla | ack | W | nite | All C | Other | TOTAL |
|-----------|-----|-----|-----|------|-----|-----|-----|------|-------|-------|-------|
| Years | N | % | N | % | Ν | % | Ν | % | N | % | |
| | | | | | | | | | | | |
| 2000-2001 | 198 | 58% | 145 | 42% | 19 | 6% | 302 | 88% | 22 | 6% | 343 |
| 2001-2002 | 190 | 58% | 135 | 42% | 16 | 5% | 292 | 90% | 17 | 5% | 325 |
| 2002-2003 | 207 | 55% | 170 | 45% | 19 | 5% | 340 | 90% | 18 | 5% | 377 |

FACULTY PROFILE BY TENURE STATUS

| Fiscal Tenured | | Non-tenured On Track | | Non-tenure Track TOTAL | | TOTAL | |
|----------------|----------|----------------------|----------|---------------------------|----|-------|-----|
| Years | <u>N</u> | % | <u>N</u> | % | N | % | |
| 2000-2001 | 191 | 52% | 128 | 35% | 51 | 14% | 370 |
| 2001-2002 | 195 | 60% | 107 | 33% | 23 | 7% | 325 |
| 2002-2003 | 196 | 52% | 114 | 30% | 67 | 18% | 377 |

Note: Percentages may not total 100 due to rounding errors.

Source: FY 2003 - AAUP Faculty Survey. FY 2001 and FY 2002 - rank, gender, and race data comes from an internal faculty database, November 2000; tenure data comes from the Office of the Vice President of Academic Affair data base, May 2001. All data includes full-time teaching faculty on academic year contract only. Previous Fact Book's data included persons with administrative duties as well.

| | | | Exe | cutive | Profes | sional | Secr | etarial/ |
|-----------|----------|----------|-------|---------|--------|----------|----------|----------|
| Fiscal | Fac | ulty | Adm/N | lanager | Non-F | aculty | Clerical | |
| Years | N | % | Ν | % | Ν | % | Ν | % |
| 2000-2001 | 485 | 37% | 173 | 13% | 124 | 9% | 211 | 16% |
| 2001-2002 | 522 | 39% | 168 | 13% | 126 | 10% | 190 | 14% |
| 2002-2003 | 521 | 39% | 172 | 13% | 127 | 10% | 198 | 15% |
| | | | | | | | | |
| | Tech | nical/ | Sk | illed | | Service/ | | TOTAL |
| Fiscal | Paraprof | essional | Cr | afts | Ма | intenanc | e | FOR |
| Years | Ν | % | Ν | % | Ν | 9 | 6 | FY |
| 2000-2001 | 63 | 5% | 61 | 5% | 192 | 15 | 5% | 1309 |
| 2001-2002 | 62 | 5% | 62 | 5% | 196 | 15 | 5% | 1326 |
| 2002-2003 | 62 | 5% | 62 | 5% | 193 | 14 | 1% | 1335 |

FULL-TIME EMPLOYEES BY OCCUPATIONAL CLASSIFICATION

DEFINITIONS:

<u>Faculty</u> - The faculty for this page are those persons whose primary assignments are instruction, research, or public service and who hold academic rank. This includes department chairpersons if their principal activity is instructional; includes persons on nine-month and twelve-month contracts.

Executive/Administrative/Managerial - Persons whose assignments require primary responsibility in management of the institution; includes department chairpersons if their principal activity is administrative.

Professional Non-Faculty - Persons with specialized professional training who cannot be classified in any of the other classifications (i.e., librarians, lawyers, physicians).

Secretarial/Clerical - Persons such as secretaries, bookkeepers, sales clerks, and data entry clerks.

<u>Technical/Paraprofessional</u> - Persons with technical skills acquired through experience or a technical degree (i.e., computer programmers, draftspersons). <u>Skilled Crafts</u> - Persons with special manual skills (i.e., mechanics, electricians, machinists, carpenters).


<u>Service/Maintenance</u> - Persons with limited skills (i.e., food service and cleaning workers, drivers, laborers, and groundskeepers). Number of persons employed in this classification has declined in recent years since a number of institutions are now contracting with an outside agency for these services.

FINANCIAL INFORMATION

- **Distribution of Revenue By Source**
- Educational & General Budget Expenditures
- **Distribution of Expenditures By Function**
- Educational & General Expenditures
 Per Equivalent Full-Time Student
- □ Student Activities Revenue
- □ Student Activities Expenditures
- Actual unaudited expenditures for FY 2003 totalled \$69,757,303.

| Instruction | \$39,889,842 |
|------------------------------------|--------------|
| Research | \$0 |
| Academic Support | \$6,944,442 |
| Student Services | \$4,372,153 |
| Institutional Support | \$12,247,781 |
| Operation and Maintenance of Plant | \$6,303,085 |

• The state appropriation per equivalent full-time student for FY 2003 was \$9,018.



DISTRIBUTION OF EDUCATIONAL AND GENERAL REVENUE BY SOURCE FISCAL YEARS 2001 THROUGH 2003

| SOURCE OF FUNDS | ACTUAL FY 2001 Audited Numbers | ACTUAL FY 2002 Audited Numbers | ACTUAL FY 2003 Unaudited Numbers |
|--|-----------------------------------|-----------------------------------|-------------------------------------|
| | | | |
| Internal Revenue | | | |
| Student Tuition & Fees | \$21,395,239 | \$19,109,350 | \$21,355,300 |
| Gifts, Grants & Contracts | \$453 | \$1,148 | \$1,476 |
| Indirect Cost Recoveries | \$78,093 | \$147,574 | \$170,713 |
| Sales & Service of Educ. Depts. | \$15,707 | \$57,311 | \$244,611 |
| Other Sources | \$1,026,560 | \$677,638 | \$677,076 |
| Total Internal Revenue | \$22,516,052 | \$19,993,021 | \$22,449,176 |
| Special Initiative | \$674,982 | \$345,305 | \$538,082 |
| Lottery & Other State | | | |
| Appropriations | \$44,985,247 | \$46,817,922 | \$46,431,534 |
| Total General Operations* | \$68,176,281 | \$67,156,248 | \$69,418,792 |
| Departmental Sales & Services | \$551,558 | \$532,145 | \$331,190 |
| Sponsored Operations | \$38,117,704 | \$0 | \$0 |
| Total Educational and General Revenue | \$106,845,543 | \$67,688,393 | \$69,749,982 |

* Total amount from General Operations does not include Special Initiative Funding.

| EXPENDITURES ACTUAL Audited Numbers FY 2000-2001 | TOTAL | PERSONAL SERVICES | TRAVEL | OPERATING SUPPLIES & EXPENSES | EQUIPMENT |
|---|---------------|----------------------|--------------------------|-------------------------------------|------------------|
| Instruction | \$37,029,377 | \$33,650,156 | \$274,471 | \$2,417,982 | \$686,768 |
| Research | \$0 | \$0 | \$0 | \$0 | \$0 |
| Academic Support | \$7,916,515 | \$4,624,353 | \$276,690 | \$1,082,656 | \$1,932,816 |
| Student Services | \$4,040,967 | \$3,109,085 | \$75,564 | \$342,375 | \$513,943 |
| Institutional Support | \$14,147,606 | \$7,877,618 | \$87,655 | \$4,896,403 | \$1,285,930 |
| Operation & Maint. of Plant | \$5,832,808 | \$3,363,661 | \$4,066 | \$2,345,334 | \$119,747 |
| Scholarships & Fellowships | \$38,558,204 | \$0 | \$0 | \$38,552,491 | \$5,713 |
| Totals | \$107,525,477 | \$52,624,873 | \$718,446 | \$49,637,241 | \$4,544,917 |
| ACTUAL Audited Numbers FY 2001-2002 | Act 000 770 | * 05 705 014 | A 404 T 40 | 6 4 000 447 | 0 400 700 |
| Instruction | \$37,902,779 | \$35,765,814 | \$194,719 | \$1,808,447 | \$133,799 |
| Research | \$0 | \$0 | \$0 | \$0 | \$0 |
| Academic Support | \$6,460,373 | \$4,253,185 | \$203,585 | \$945,613 | \$1,057,990 |
| Student Services | \$3,866,813 | \$3,031,111 | \$69,442 | \$708,926 | \$57,334 |
| Institutional Support | \$12,828,987 | \$8,269,553 | \$69,771 | \$4,208,483 | \$281,180 |
| Operation & Maint. of Plant | \$5,994,428 | \$3,514,950 | \$3,439 | \$2,455,311 | \$20,728 |
| Scholarships & Fellowships | - | - | - | - | - |
| Totals | \$67,053,380 | \$54,834,613 | \$540,956 | \$10,126,780 | \$1,551,031 |
| ACTUAL UNAUDITED NUMBERS FY 2002-2003 | | | | | |
| Instruction | \$39,889,842 | \$37,611,490 | \$209,967 | \$1,964,560 | \$103,825 |
| Research | \$0 | \$0 | \$0 | \$0 | \$0 |
| Academic Support | \$6,944,442 | \$4,281,064 | \$187,372 | \$1,082,482 | \$1,393,524 |
| Student Services | \$4,372,153 | \$3,309,149 | \$71,026 | \$963,200 | \$28,778 |
| Institutional Support | \$12,247,781 | \$8,698,267 | \$57,767 | \$3,226,957 | \$264,790 |
| Operation & Maint. of Plant | \$6,303,085 | \$3,595,342 | \$3,200 | \$2,659,193 | \$45,350 |
| Scholarships & Fellowships | \$0 | \$0 | \$0 | \$0 | \$0 |
| Totals | \$69,757,303 | \$57,495,312 | \$529,332 | \$9,896,392 | \$1,836,267 |

Note: The University's 2002 and 2003 financial reporting is presented as adjusted for compliance with Governmental Accounting Standards Board Statements 34 and 35. These statements significantly affect the reporting of tuition waivers and outside scholarships. Please understand that no GASB adjustments have been made to 2001 figures presented herein.

SOURCE: VSU Business and Finance Office, August 2003

DISTRIBUTION OF EDUCATIONAL AND GENERAL EXPENDITURES BY FUNCTION FISCAL YEARS 2000/2001 THROUGH 2002/2003

| NCTION | FY 2000/2001 Audited Numbers | FY 2001/2002 Audited Numbers | FY 2002/2003 Unaudited Number |
|------------------------------------|---------------------------------|---------------------------------|----------------------------------|
| Instruction | | | |
| College of Arts | \$4,768,900 | \$5,062,732 | \$5,290,15 |
| College of Arts & Sciences | \$13,823,481 | \$14,227,035 | \$14,970,26 |
| College of Business Administration | \$3,869,002 | \$3,972,768 | \$4,063,27 |
| College of Education | \$11,031,156 | \$10,482,400 | \$11,072,54 |
| College of Nursing | \$1,266,666 | \$1,245,727 | \$1,217,69 |
| Developmental Studies | \$728,814 | \$692,411 | \$612,49 |
| Other Instruction | \$1,541,358 | \$2,219,706 | \$2,663,41 |
| Total Instruction | \$37,029,377 | \$37,902,779 | \$39,889,84 |
| Research | \$0 | \$0 | \$ |
| Academic Support | \$7,916,515 | \$6,460,373 | \$6,944,44 |
| Student Services | \$4,040,967 | \$3,866,813 | \$4,372,15 |
| Institutional Support | \$14,147,606 | \$12,828,987 | \$12,247,78 |
| Operation & Maint. of Plant | \$5,832,808 | \$5,994,428 | \$6,303,08 |
| Scholarships & Fellowships | \$38,558,204 | - | - |
| | | | |
| Total Expenditures | | | |

* Some totals may not add correctly due to the possibility of rounding errors.

TOTAL EDUCATIONAL AND GENERAL EXPENDITURES PER EQUIVALENT FULL-TIME STUDENT (EFT) FISCAL YEARS 1991/1992 THROUGH 2002/2003

| Fiscal Year | Educational & General Expenditures | Fall Quarter Equivalent Full-Time Enrollment (EFT) | Total Educational & General Expenditure Per Equivalent Full-Time Student |
|----------------------|--|--|---|
| 1991-1992 | \$37,353,523 | 6,366 | \$5,868 |
| 1992-1993 | \$42,296,207 | 6,753 | \$6,263 |
| 1993-1994 | \$42,763,640 | 7,478 | \$5,719 |
| 1994-1995 | \$47,599,077 | 7954 | \$5,984 |
| 1995-1996 | \$90,111,044 | 8348 | \$10,940 |
| 1996-1997 | \$96,618,753 | 8562 | \$10,857 |
| 1997-1998 | \$104,416,767 | 8584 | \$12,164 |
| 1998-1999 | \$106,795,410 | 7439 | \$14,356 |
| 1999-2000 | \$107,242,316 | 6931 | \$15,473 |
| 2000-2001 | \$107,525,477 | 6892 | \$15,601 |
| 2001-2002 | \$67,053,380 | 7233 | \$9,270 |
| 2002-2003 * | \$69,757,303 | 7735 | \$9,018 |
| * Based on Unaudited | Actual figures | | |

Note: The large increase in expenditures experienced in 1995 through 2001 was due to participation in the Direct Lending Program. In 2002, the Board of Regents reclassified non-institutional scholarships to other funds in accordance with GASB statements 34 and 35.

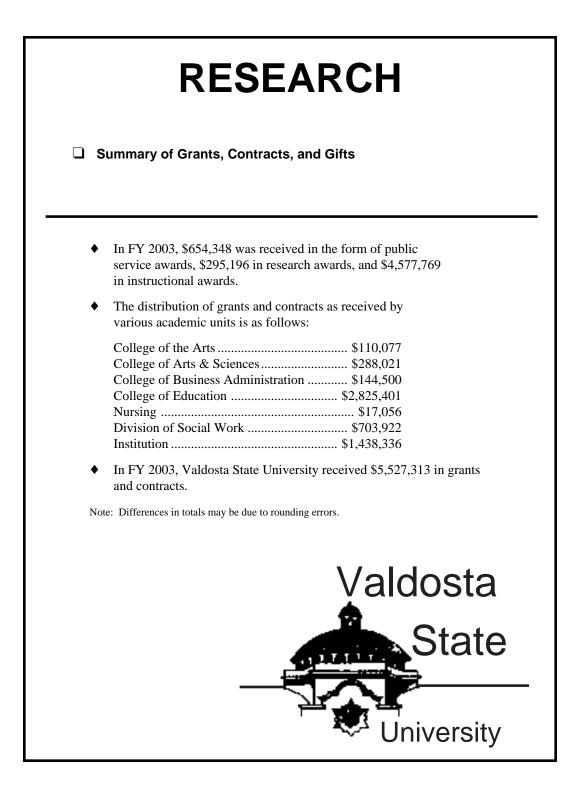
| Source of Funds | FY 2000-2001 (Audited) | FY 2001-2002 (Audited) | FY 2002-2003 (Unaudited) |
|-----------------------|---------------------------|---------------------------|-----------------------------|
| Student Activity Fees | \$1,365,197 | \$1,491,343 | \$1,800,945 |
| , Other Sources | \$428,821 | \$295,175 | \$275,506 |
| Total Revenue | \$1,794,018 | \$1,786,518 | \$2,076,451 |

Student Activities Revenue By Source

Student Activities Expenditures By Function

| Function | FY 2000-2001 (Audited) | FY 2001-2002 (Audited) | FY 2002-2003 (Unaudited) |
|------------------------|---------------------------|---------------------------|-----------------------------|
| Athletics-Intramural | \$123,780 | \$93,524 | \$165,099 |
| Social & Entertainment | \$382,682 | \$361,515 | \$257,069 |
| Student Government | \$23,979 | \$23,319 | \$32,838 |
| Student Publications | \$153,444 | \$121,233 | \$125,847 |
| Other Programs | \$501,392 | \$499,660 | \$1,293,078* |
| Total Expenditures | \$1,185,277 | \$1,099,251 | \$1,873,931 |

*Large increase due to the change in accounting method for the Student Recreation Center.



SUMMARY OF GRANTS, CONTRACTS, AND GIFTS FOR FY 2003

| FY 2003 GRANTS AND CONTRACTS ANNUAL REPORT | | | | | | | | |
|--|--|--------|---------|------------------|------------------|---------|--|--|
| INVESTIGATOR | PROPOSAL TITLE | SOURCE | CONTENT | College | DEPARTMENT | FUNDED | | |
| Loughry #337 | Behavioral Ecology of Nine-Banded Armadillos Center for Field Research (Earthwatch) This study will examine the reproduction of nine-banded armadillo population structure and behavior | N | R | Arts & Sciences | Biology | 8,580 | | |
| Sommers #338 | The Last Harvest: A Tribute to the Life and Work of Farmworkers Georgia Humanities Council To fund a series of five (5) public programs on the farmworker experience during Hispanic Heritage Month organized around a traveling exhibit from the Florida Humanities Council on workers culture of Central Florida farmworkers | N | S | Arts | Folklife | 2,000 | | |
| Giddings #339 | IV-E Child Welfare Grant, BSW, MSW, In-Service GA Department of Human Resources Provide Title IV-E training to Division of Family and Children Services employees who are enrolled in the Division of Social Work at VSU | s | I | Social Work | Social Work | 226,450 | | |
| Walsh #340 | South Georgia History Project U.S. Department of Education Collaborative effort between VSU and the Coastal Plains Regional Education Service Agency to improve the teaching of American History in thirty-three school systems in South Georgia | F | I | Education | MGSED | 806,715 | | |
| Giddings #341 | PHG - Promoting Safe & Stable Families - Year 5 GA Department of Human Resources Project Healthy Grandparents (PHG) is a home-based intervention model with a focus on empowering families. The goals of this program are to ensure the safety, permanency, and child and family well-being of grandparent-headed households. | S | S | Social Work | Social Work | 75,000 | | |
| Wang #342 | Emergent Organizational Structures in Multi-Agent Scalable Enterprises-Year 2 NSF/University of Massachusetts-Amherst Conduct research on stochastic models of emergent enterprise systems | F | R | Arts & Sciences | Math/CS | 23,885 | | |
| Giddings #343 | Alzheimer's Adult Day Care Program FY03 Southeaat Georgia Regional Development Center This program extends the support of the Alzheimer's Day Care Services. | s | S | Social Work | Social Work | 54,947 | | |
| Manning #344 | U.S. and Hungary Partnership Hungarian Ministry of Education Supports the mobility of researchers between the U.S. and Hungary. | 0 | R | Arts & Sciences | Chemistry | 3,700 | | |
| Davis #345 | VSU Archives Reprocessing Project Georgia History Records Advisory Board (GHRAB) A project to create content-level finding aids for some of the collections of highest priority in the VSU Archives, specifically, the papers of presidents Powell through Martin, with other university collections included as time permits. | N | R | Library | Library Archives | 3,000 | | |
| Sommers #346 | Regional Touring Fee Support Program NEA/SAF Challenge America Initiative To fund two local performances by Los Bandits, a duo of traditional musicians and former migrant workers from Kalamazoo, Michigan. They will present a program that examines the migrant worker experience through humor and music | F | s | Arts | Folklife | 1,000 | | |
| Levy #347 | Transition to Teaching U.S. Department of Education Cooperative effort between VSU, USG BOR, 7 USG institutions and 27 high need local education areas to provide teacher recruitment and training. | F | I | Academic Affairs | Academic Affairs | 588,235 | | |
| Blake #348 | Post-Secondary Readiness Enrichment Program (PREP) FY03 GA BOR Post-Secondary Readiness Enrichment Program Renewal/Continuation | s | I | EOP | EOP | 90,000 | | |
| Sommers #349 | Changing Sounds of South Georgia (radio series and fieldwork) National Endowment for the Arts To do fieldwork, location sound recording, and production for a radio series focusing on the traditional arts of diverse cultural communities in South Georgia | F | S | Arts | Folklife | 13,000 | | |
| McGahee #350 | ETTC - Assistive Technology - 2003 GA Department of Education/BOR ETTC Assistive Technology continuation of an ongoing subcontract with Georgia Tech. for FY03. | s | I | Education | ЕТТС | 55,060 | | |
| Reed #351 | Teacher Preparation Allocations (FY03) GA BOR To support Partner Schools and Educational Leadership | s | I | Education | Dean | 255,000 | | |
| Blackmore #352 | Termite Sentricon In-Ground Station Testing Dow Agro Sciences Tests on Termite Sentricon In-Ground stations to determine if the addition of BM-007 to the bottom of a Sentricon in-ground station at the time of baiting decreases Baitube device abandonment and increases matrix consumption. | 1 | R | Arts & Sciences | Biology | 6,000 | | |
| Gunter #353 | Project WINning TEAM GA Department of Education/BOR This project provides instruction and consultation in special education to effectively meet the needs of and include at-risk students | s | I | Education | SPED/CD | 169,092 | | |
| McGahee #354 | Wide Networking Field Experience (WNFEP) Continuation GA DOE/BOR State Data and Research Center Amendment for the ETTC at VSU to continue participation in the Wide Networking Field Experience Project | s | I | Education | ETTC | 32,058 | | |
| Giddings #355 | Targeted Case Management/Children-at-Risk Program (Year 2) Lowndes/Valdosta Commission for Children & Youth Provide services for Targeted Case Management/Children-at-Risk Program under a a prescribed program for Valdosta/Lowndes County children | s | s | Social Work | Social Work | 42,915 | | |
| Savoie #356 | Fifteenth Annual ATAS Foundation Faculty Seminar Academy of Television Arts & Sciences (ATAS) Stipend to attend the Fifteenth Annual ATAS Foundation Faculty Seminar, November 5-10, 2002, in Los Angeles, CA | N | I | Arts | Comm Arts | 1,000 | | |
| Barnas #357 | South Georgia Journalism Seminars Radio & Television News Directors Foundation, Inc. Fund a series of seminars during fall 2002 academic term. These seminars, in conjunction with local media and news sources, will help collegiate and high school students better prepare for futures in journalism field. | N | I | Arts | Comm Arts | 2,200 | | |
| Barnas #358 | Valdosta High School Football Promotion Valdosta Touchdown Club Valdosta Touchdown Club's primary purpose is to promote the football program at Valdosta High School and VSU will provide video services to perform certain functions during the football season | L | S | Arts | Comm Arts | 2,427 | | |
| Blackmore #359 | West Nile Virus Lowndes County Board of Health Contractor will continue to sample mosquito populations in the city of Valdosta and selected locations in Lowndes County, identify to the level of genus and species those mosquitoes collected, process mosquito collections and ship to the Center for Disease Control | L | R | Arts & Sciences | Biology | 18,875 | | |
| Sommers #360 | South Georgia Folklife Project National Endowment for the Arts Fund the South Georgia Folklife Project and a professional folklorist position at VSU in partnership with the Georgia Council for the Arts Folklife program. The grant will support technical assistance, documentation, and interpretation of folk arts | F | R | Arts | Folklife | 40,000 | | |

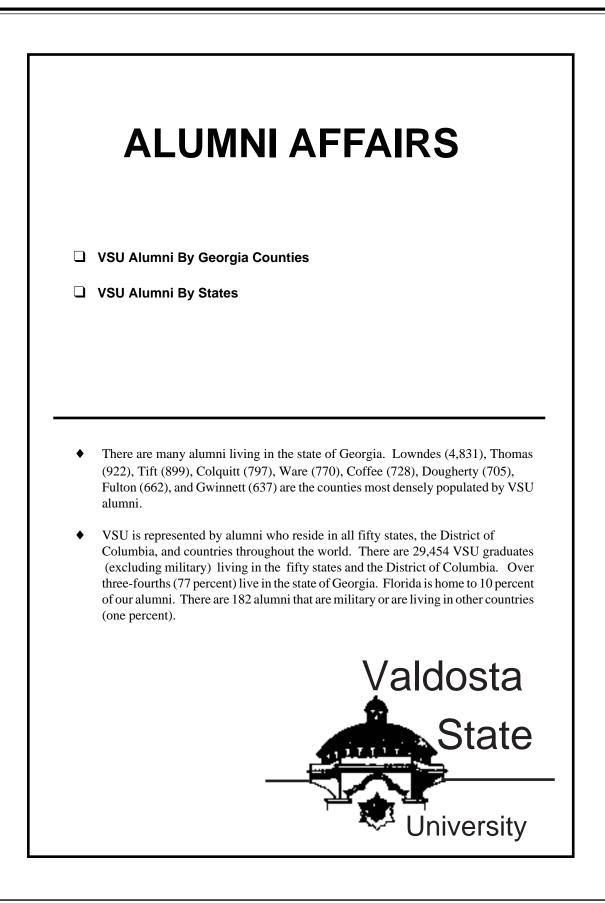
SUMMARY OF GRANTS, CONTRACTS, AND GIFTS FOR FY 2003

| PRINCIPAL Investigator | PROPOSAL TITLE | SOURCE | CONTENT | College | DEPARTMENT | FUNDED |
|---------------------------|--|--------|---------|-----------------|-----------------|---------|
| Reed | Scoring and Reporting Scores: | S | R | Education | Dean | 10,000 |
| #361 | Instructional Paraprofessional Assessments Georgia Professional Standards Commission VSU will provide overall project coordination for and completion of scoring and reporting scores for instructional paraprofessional assessments. | | | | | |
| Manning #362 | Nanctechnology Across the Undergraduate Curriculum National Science Foundation (NSF) Provide hands-on nanotechnology experiences for undergraduate students | F | R | Arts & Sciences | Chemistry | 100,000 |
| Kogan #363 | Family Preservation Children's Advocacy Center (CAC) of Lowndes County Sub-contract between CAC and VSU under a grant received by CAC entitled "Family Preservation" from the Promoting Safe and Stable Families (PSSF) Program. | s | s | Arts & Sciences | Soc/Anthro/CJ | 5,000 |
| Reichenbach #364 | Advanced Education Nursing Traineeship Department of Health and Human Services, Health Resources and Services Administration Nurse Traineeship Funds for FY04. | F | I | Nursing | Nursing | 17,056 |
| McClellan #365 | Web-Based Russian Language Instruction GA BOR Consultant will design and create necessary components for a web-based course for introductory Russian Language Instruction (RUSS 101) | s | I | Arts & Sciences | Mod/Class Lang | 4,250 |
| Roberts #366 | Teacher Apprenticeship Program GA Department of Education Support the Teacher Apprenticeship Program in Valdosta City, Lowndes, Brooks, Lanier, Echols, Berrien and Cook Counties | s | 1 | Education | Dean-Education | 38,785 |
| Stanley #367 | Time to Read Literacy Program Time Warner/Turner Broadcasting Literacy Program (42 college students were trained and worked with students at West Gordon Elementary and at Valdosta Middle School in reading). | 1 | 1 | Education | MGSED | 32,500 |
| Walsh #368 | Educational Materials for Teachers Southern Center for International Studies Sixty (60) sets of teaching materials valued at \$900.00 each. | И | 1 | Education | MGSED | 54,000 |
| Gunter/Lee #369 | ADDENDUM to previous Babies Can't Wait Award GA DHR Babies Can't Wait Addendum to the previously funded Babies Can't Wait Award | s | S | Education | SPED/CD | 39,679 |
| Peguesse #370 | South Georgia Writing Project FY03 National Writing Project Renewal of South GA Writing Project (9th year of project) | F | 1 | Arts & Sciences | English | 28,000 |
| Stanley #371 | Standards-Based Teacher Education Project (STEP) - Year 4 GA BOR P-16 Council The STEP Project continues to develop content and performance standards in Mathematics, Science, Language Arts, Social Sciences, and Reading | s | 1 | Education | MG/SED | 8,000 |
| #372 | The Partner School Project (Year 4) GA BOR P-16 Council Enhance teacher preparation by: 1) expanding involvement in partner schools; 2) providing on-going professional development systems; 3) creating support for elementary students in reading and mathematics | S | 1 | Education | ECRE | 30,000 |
| Dodd #373 | Sign Language Project Georgia Department of Labor Assist the Department of Labor in administering Georgia Quality Assurance (QA) Requirements to applicants requesting certification in Sign Language | s | I | Education | SPED/CD | 12,300 |
| Carnevale #374 | Web Design Consortium Judicial Council of Georgia Develop web sites for local judges | s | s | Arts & Sciences | Math/CS | 4,475 |
| Barnett #375 | Federal and State Technology Partnership Program (FAST) U.S. Small Business Administration/BOR/UGA Strengthen the technological competitiveness of small business concerns in the United States within each state. | s | s | Business Admin | SBDC | 9,500 |
| Parker #376 | Learning Through Inquiry Science and Technology (LIST) Teacher Quality (Eisenhower grant) Assist teachers in Echols County School System and S.L. Mason Elementary School in acquiring science knowledge and skills through inquiry pedagogy and technology integration | s | I | Education | ECRE | 38,344 |
| Barnett #377 | Collaborative Training Project (Year 2) GA DOE/GA Learning Resources System Project designed to address the need for collaborative training for both pre-service and schools. | s | I | Education | SPED/CD | 10,000 |
| Hedgepeth #378 | A Natural History of Zoo Animals Eisenhower/Teacher Quality Enhancement Project designed as a workshop with continued contact to improve the science knowledge of local elementary and middle school science teachers regarding zoo animals and the important issues involved in their collection, maintenance and care. | s | I | Education | MGSED | 21,948 |
| Stanley #379 | Language Arts Strategies to Meet the Needs of Diverse Learners Eisenhower/Teacher Quality Enhancement Language Arts and Reading teachers will be immersed in a week-long (summer) reading and writing workshop. | s | s | Education | MGSED | 35,710 |
| Reid #380 | Sonia Kovalevsky High School Mathematics Days Association for Women in Math Female high school students will be brought on campus for a mathematics day. The events of the day will include workshops, career role models, a mathematics competition, and mentoring. | N | I | Arts & Sciences | MATH/CS | 1,000 |
| Allen #381 | Child Care Study Valdosta-Lowndes Chamber of Commerce Conduct a study regarding the needs for child care within Valdosta and Lowndes County. | L | R | PUB SERV | PUB SERV | 14,000 |
| Gunter #382 | State Improvement Grant for Children with Disabilities - Year 4 GA Department of Education Grant to assist children with disabilities | s | I | Education | SPED/CD | 2,500 |
| Gunter #383 | State Improvement Grant for Children with Disabilities - Year 5 GA Department of Education Year 5 of a grant to assist children with disabilities | s | 1 | Education | SPED/CD | 2,500 |
| Lee #384 | Babies Can't Wait - Year 9 GA Department of Human Resources BCW Training and technical assistance across the 19 health districts are provided for the GA Babies Can't Wait Program | s | s | Education | SPED/CD | 184,745 |
| Barnett #385 | Small Business Development Center - CY03 UGA (Subagreement) / U.S. Small Business Administration Maintain VSU Small Business Development Center - CY03 | s | s | Business Admin | SBDC | 135,000 |
| Slear #386 | Resource Room and Freshman Connections grants Southeastern Association of Housing Officers (SEAHO) Funds for Residence Resource Room and Freshman Connections | N | I | Student Affairs | Housing | 750 |
| McGahee #387 | Work-Based Learning Contract GA Department of Education Explore ways to improve the delivery of work-based learning opportunities for secondary students. | s | R | Education | A & C Education | 12,900 |

SUMMARY OF GRANTS, CONTRACTS, AND GIFTS FOR FY 2003

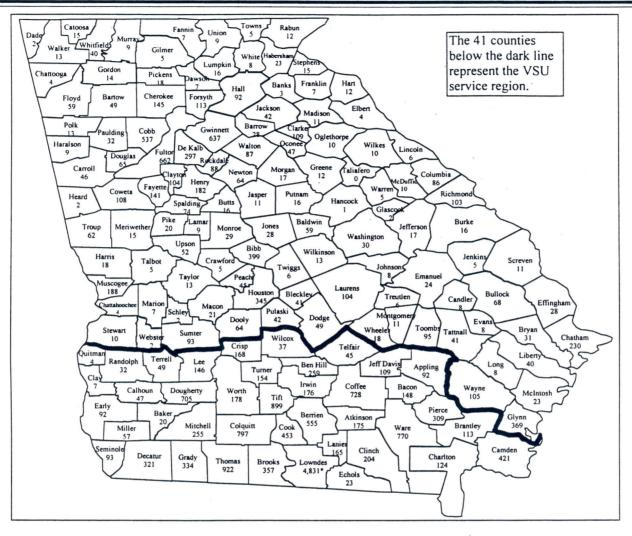
| PRINCIPAL INVESTIGATOR | PROPOSAL TITLE | SOURCE | CONTENT | COLLEGE | DEPARTMENT | FUNDED |
|---------------------------|--|--------|---------|-----------------|--------------------|-----------|
| Pascarella #388 | Floral Preferences in the Southeastern Blueberry Bee Georgia Native Plant Society | И | R | Arts & Sciences | Biology | 330 |
| Sommers #389 | A study of the importance of alternative floral hosts in rural and urban areas in GA. "Faces in the Piney Woods: Traditions of Turpentining in South Georgia" Georgia Council for the Arts To fund a student internship to conduct field documentation on the occupational | И | R | Arts | Folklife | 6,000 |
| Wheeler #390 | folklife of turpentining in South Georgia. Jekyll Island State Musical Theatre of GA State of Georgia / Lowndes County | s | s | Arts | Comm Arts | 10,000 |
| Campbell #391 | Sound and lighting equipment for the Jekyll Island State Music Theatre of GA. Building Capacity and Providing Support for School Decision Makers in Rural Settings U.S. Department of Education Develop a model Web-supported assessment system and on-demand tutorial modules | F | ı | Education | SPED/CD | 199,950 |
| Davis | for collaborative training for regular and special education personnel, including paraprofessionals. A Reading, Writing, and Regional Issues Project Using the Works of Janice Daugharty | N | s | Library | Archives | 3,000 |
| #392 | Georgia Humanities Council Collaboration between VSU Archives, English Department, Continuing Education, South GA Regional Library, five (5) public schools, and Southwest GA University to explore writing and regional identity through the writings of Janice Daugharty. | | | | | |
| Kinney #393 | Pew Project Subcontract Award from Georgia State University Pew and Exxon-Mobile Faculty development programs in English, History, and Biology. | N | 1 | Arts & Sciences | English | 36,000 |
| Siegrist #394 | Veteran School Board Member Annual Training GA Department of Education Sessions will provide school board members a continuing look at the school improvement process that is underway in their schools. Completion of the training meets the requirements of O.C.G.A. 20-230 for veteran school board members. | s | I | Education | Ed Leadership | 3,150 |
| Judd #395 | Merlot Award Merlot/GA-BOR Multimedia Educationational Resource for Learning and Online Teaching | И | 1 | Education | ECRE | 6,000 |
| Carter #396 | Weed Survey U.S. Department of Agriculture/UGA A Survey of Federal Noxious Weed Orobanche Minor in South Georgia | s | R | Arts & Sciences | Biology | 2,500 |
| Sommers #397 | Traditional Arts Growth (TAG) Technical Assistance Project National Endowment for the Arts (NEA) Project seeks technical assistance support for a professional archivist consultant to assist with organizing the field materials of the South Georgia Folklife Project (1995-present) as a working collection | F | I | Arts | Folklife | 1,500 |
| Carter #398 | Ground Cover Survey GA Department of Natural resources Ground Cover Survey of Grand Bay Longleaf Pine Planting | s | R | Arts & Sciences | Biology | 3,200 |
| LaPlant #399 | Valdosta-Lowndes Neighborhood Survey Valdosta-Lowndes County Land Bank Authority The Government Excellence Team of the Public Administration Program at VSU will conduct a neighborhood survey for the Valdosta-Lowndes County Land Bank Authority | L | R | Arts & Sciences | POSC | 2,600 |
| Giddings #400 | Supervision Grant for DFCS Employees GA Department of Human Resources To provide professional supervision for DFCS employees who are seeking to become Licensed Clinical Social Workers in the State of Georgia. | s | 1 | Social Work | Social Work | 119,610 |
| Heath #401 | Fulbright Scholar to Peru U.S. Department of State Fulbright Senior Specialists grant for Education at the Universidad Femenina del Sagrado Corazon-UNIFE in Peru. | F | 1 | Education | ECRE | 5,000 |
| Giddings #402 | IV-E Child Welfare Grant (20 students) GA Department of Human Resources Project to increase the number of MSW graduates who seek and obtain employment with DFCS | s | 1 | Social Work | Social Work | 185,000 |
| Reed #403 | VSU Early Childhood BSEd Program at ABAC, SGC, and WC University System of Georgia / BOR VSU joins with three of our region's two-year colleges ABAC, SGC, and WC to deliver BSEd in Early Childhood Education, particularly to non-traditional students | s | 1 | Education | Dean-Education | 206,800 |
| Blackmore #404 | Termite Sentricon In-Ground Station Testing Dow AgroSciences A continuation of tests on Termite Sentricon In-Ground Stations to determine if the addition of BM-007 to the bottom of a Sentricon in-ground station at the time of bailing decreases Bailtube device abandonment and increase matrix consumption. | 1 | R | Arts & Sciences | Biology | 5,000 |
| McGahee #405 | New Teacher Institute GA Vocational Staff Development Consortium New Teacher Institute for T & I Healthcare Science Technology Education Teachers | N | 1 | Education | A & C Education | 36,000 |
| Blake #406 | Regional Economic Development Partnership PREP Program, South Georgia Consortium REDP (South GA Consortium) - PREP Assist with the program goals for PREP Program Right Track. | s | 1 | EOP | EOP | 9,240 |
| Allen #407 | Bainbridge College PREP Video Project REDP - PREP Develop a PREP Video for use by Bainbridge College. | s | s | Public Services | Public Services | 5,000 |
| Savoie #408 | Valdosta Channel 96 City of Valdosta Funds for the initial equipment and supply purchases necessary to establish Valdosta Channel 96, a governmental access channel in Valdosta. | L | s | Arts | Comm Arts | 30,950 |
| Bergstrom #409 | Activity, Movements, and Patterns of Abundance of a Roost of Black Vultures and Turkey Vultures U.S. Army Medical Research Acquisition Activity (USAMRAA) Study of Black Vultures and Turkey Vultures in the Vicinity of Grand Bay, Lowndes County, Georgia | F | R | Arts & Sciences | Biology | 29,126 |
| Blackmore #410 | Efficacy Testing of Bonide Mosquito Beater Bonide Products, Inc. A study to measure the effectiveness of Bonide Mosquito Beater under field conditions | I | R | Arts & Sciences | Biology | 5,000 |
| Hertzog #411 | The Georgia Systemic Teacher Education Program (GSTEP) U.S. Department of Education/UGA Year 3 of a project to improve teacher training from entrance in program through induction as a fully certified teacher | s | 1 | Education | ECRE | 516,665 |
| Whiting #412 | Muscadine Research GA Muscadine Association Research on Muscadine grapes | м | R | Arts & Sciences | Biology | 500 |
| Kellner #413 | Governor's Honors Program Georgia Board of Education Annual program for Georgia's selected high school students. | s | ı | Business & Fin | Auxillary Services | 725,111 |
| | TOTAL FUNDED FY03 | | | | | 5,527,313 |

| | SOURCE OF GRANT | | CONTENT OF GRANT |
|---|-----------------|---------------|-------------------|
| | F = FEDERAL | I = INDUSTRY | I = INSTRUCTIONAL |
| | S = STATE | N = NONPROFIT | R = RESEARCH |
| Source: Office of Grants and Contracts, August 2003 | L = LOCAL | O = OTHER | S = SERVICE |



ALUMNI BY GEORGIA COUNTIES, 2003

ALUMNI BY STATES, 2003








VALDOSTA STATE UNIVERSITY 2003 FACT BOOK

STUDENT SERVICES

- Description of Student Services
- **General Student Interest Organizations**
- □ National Honorary Fraternities and Societies
- Residence Hall Occupancy Rates
- **Career Placement Statistics**
- VSU has a variety of clubs and student organizations including fifteen different national honorary fraternities and societies, twenty-one social councils.
- All of the Residence halls possess occupancy rates of ninety-three percent or higher for Fall Semester 2002.
- The VSU Career Services Office sponsors Career Days, where several school systems, hospitals, government agencies, and businesses recruit students on campus.



Clubs and Organizations

There is a diversity of clubs and student organizations at Valdosta State University, including nine national sororities, ten national fraternities, various service organizations, honor societies, departmental clubs, and religious organizations. All students are members of the Student Government Association (SGA). The purpose of this organization is to work for the best interests of the students; cooperate with the VSU administration, faculty, and staff in all matters of common interest to the University; approve and coordinate campus student organizations, and provide a means of communication between the students and all areas of their university. Representatives are elected in annual campus elections and meet weekly.

Career Services

The Office of Career Services is available to assist VSU students in choosing their major programs of study, their career objectives, and in obtaining satisfactory employment upon graduation. Individual career counseling is available for students who wish to explore how their abilities, values, and interests match particular career fields. Various career-oriented workshops are offered each semester.

Cooperative Education

Valdosta State University offers all students the opportunity to gain work experience directly related to their academic majors, gain valuable experience in their chosen fields, and earn money for their educational expenses. Students will develop professional work habits and will have an opportunity to make valuable career contacts.

Counseling Center

The Counseling Center offers a variety of services to all students, prospective students, staff and faculty at Valdosta State University, free of charge. Professionally trained counselors are available to assist with any personal, social, or educational concerns. The Center provides individual and group consultation in addition to offering outreach programs to various target groups on campus, in the residence halls, and in the community.

Financial Aid

The primary purpose of the student aid program is to make higher education a reality for persons who would be unable to attend without financial assistance. This assistance may include grants, loans, work programs, and scholarships. The Financial Aid Office also houses the Veterans Affairs Office, which has been set up to assist all veterans at VSU with their education.

Foreign Student Advisor

Valdosta State University employs a full-time foreign student advisor who provides support services to the international student community at VSU.

Health Services

The University Health Service provides health care for students in a six-bed infirmary under the supervision of a university physician, a physician's assistant, and registered nurses. The objective of the student health service is to maintain a state of optimum health among the student body and to educate each student to proper attitudes and habits regarding personal and community health.

Intercollegiate Athletics

Valdosta State University's men's and women's programs compete in the Gulf South Conference, which is composed of seventeen institutions in Georgia, Alabama, Mississippi, Tennessee, Florida, and Arkansas. The Gulf South Conference is part of Division II of the NCAA.

Campus Recreation

The Department of Campus Recreation provides students, faculty, staff, and members of the community the opportunity to enjoy lifelong activities while enhancing their overall well-being by offering a variety of intramural sports, outdoor activities, sport club activities, and fitness and wellness activities. The new student recreation center provides the VSU community with modern recreational options and equipment.

The Intramural Sports Program provides students, faculty, and staff with the opportunity to participate in well organized programs of recreational sports and special event activities. Intramural activities include: basketball, flag football, softball, volleyball, tennis, raquetball, ultimate frisbee, and soccer. The Intramural Sports Program offers the students, faculty, and staff at VSU over 30 different activities to participate in during the academic year.

Student Publications

Valdosta State University provides opportunities for experience in journalism through *The Spectator*, the campus newspaper; *The Odradek*, the literary arts magazine; and other student publications.

Equal Opportunity Programs, Multicultural Affairs, and Special Services

Students who feel they have been discriminated against on the basis of their sex, race, religion, color, national origin or handicap, should contact the Office of Equal Opportunity Programs and Multicultural Affairs.

The Special Services Program serves students that have documented disabilities. These students voluntarily register with the program and must meet Board of Regents' criteria. The types of disabilities include but are not limited to learning disabled, visually impaired, hearing impaired, mobility impaired, attention deficit disorder, and other health impairments.

Some services include classroom and testing accommodations, textbooks in alternate formats, tutoring, instruction in learning strategies, access to adaptive technology, and referral to other services. This program attempts to make reasonable accomodations which enable students to pursue their educational goals. All services are provided free of charge.

Testing

Valdosta State University is designated as a national test center for the administration of standardized tests. The Office of Testing assists all students with their testing needs.

SOURCE: 2003-2004 -VSU Undergraduate Bulletin, pages 13, 37-43, 49, 67; and www.gulfsouthconference.org.

GENERAL STUDENT INTEREST ORGANIZATIONS - 2003

Registered Student Organizations

Departmental & Professional Societies

Art Student League Association for Computing Machinery **Blazer Student Boosters** Blazin' Brigade Marching Band Cheerleaders Concert Band **Debate Team Exercise Science Majors** Georgia Association of Nursing Students Golden Key International Honor Society Graduate Social Work Organization Jazz Ensemble Mass Choir Mathematical Association of America National Art Education Association National Broadcasting Society National Student Speech-Language-Hearing Association Psychology Club Student Athletic Trainers Association Student Council for Exceptional Children Student Organization of Library and Information Science Tau Beta Sigma

Religious and Spiritual Societies

Baptist Student Union Campus Outreach Catholic Newman Center Christian Student Center Fellowship of Christian Athletes Latter Day Saints Student Association Presbyterian Student Center Trinity

Service & Education

Air Force ROTC Alpha Phi Omega Arnold Air Society Habitat for Humanity KARMA Peer Educators Students in Free Enterprise United Nation's Children Fund VSU Student Reading Council

Recreation & Sports

Blazer Pride Blazer Wrestling Valdosta State Men's Club Soccer Valdosta State Women's Club Soccer

Special Interest Groups

Amnesty International Angels Social Club Black Student League **College Democrats College Republicans** Dove Incorporated Gay/Straight Alliance Harambee Latin American Student Association Natural High Phi Mu Alpha Sinfonia Plato's Cave Premiere Fashion Models **Residence Hall Association** Resident Assistant Council Royal Understanding Beautiful Intelligent Elite Sisters, Inc. Signing Professionals Enhance and Advance Communication Society for Human Resource Management Student Advocacy Association Students Against Violating the Earth Third Wave

Student Governing Boards

Campus Activities Board Odradek Literary Magazine Society of International Students Spectator Newspaper Student Communications Board Student Government Association Student Government Judicial Council Student Parking Appeals Board WVVS - FM Radio

SOURCE: Valdosta State University Student Life Office, November 2003

National Honorary Fraternities and Societies

Organization

Alpha Chi Alpha Delta Mu Alpha Lambda Delta Alpha Phi Sigma Alpha Psi Omega Honors Students Association Kappa Theta Epsilon Lambda Pi Eta Related Discipline Honor Society Social Work Freshmen Criminal Justice Drama Honor Society Co-op Communications

<u>Organization</u>

Omicron Delta Kappa Phi Alpha Delta Pi Gamma Mu Sigma Alpha Chi Sigma Alpha Iota Sigma Prime Sigma Tau Delta Related Discipline Leadership Pre-Law Political Science English Music Biology English

SOURCE: Valdosta State University Student Life Office, November 2003

Greek Social Councils

- College PanHellenic Council Alpha Delta Pi Alpha Gamma Delta Chi Omega Kappa Delta Phi Mu Zeta Tau Alpha
- National Pan-Hellenic Council Alpha Kappa Alpha Alpha Phi Alpha Delta Sigma Theta Iota Phi Theta Kappa Alpha Psi Omega Psi Phi Phi Beta Sigma Sigma Gamma Rho Zeta Phi Beta

Interfraternity Council Delta Chi Kappa Sigma Pi Kappa Phi Sigma Alpha Epsilon Sigma Nu Tau Kappa Epsilon

SOURCE: Valdosta State University Student Life Office, November 2003

Residence Hall Occupancy Rate Fall Semesters 2000, 2001, & 2002

| Building | <u>Capacity 2002</u> | Occupancy Rate Fall 2002 | Occupancy Rate <u>Fall 2001</u> | Occupancy Rate <u>Fall 2000</u> |
|----------------|----------------------|-----------------------------|------------------------------------|------------------------------------|
| Brown Hall | 200 | 93% | 99% | 102% |
| Converse Hall | 97 | 99% | 90% | 89% |
| Georgia Hall | 209 | 95% | 102% | 103% |
| Hopper Hall | 195 | 95% | 99% | 102% |
| Langdale Hall | 344 | 131% | 120% | 130% |
| Lowndes Hall | 199 | 93% | 99% | 105% |
| Patterson Hall | 287 | 108% | 110% | 113% |
| Reade Hall | 105 | 97% | 99% | 106% |
| Total | 1,636 | 101% | 105% | 109% |

SOURCE: Director of Housing and Residence Life, July 2003

CAREER SERVICES

| Career Placement Activities | | Student Participation | Employer Participation |
|-----------------------------|--|-----------------------|------------------------|
| 1. | Placement files created | | |
| 2. | Percentage of placement files belonging to seniors | | |
| 3. | Conduction of interviews on-campus | | |
| 4. | Attendance at Education Career Day | | |
| 5. | Attendance at Business and Government Joint Career Day | | |

Companies Recruiting at Valdosta State University in 2001-2002

School Systems: Andrew College Atkinson County Atlanta Public Baldwin County Barrow County Bartow County Berrien County Bibb County Bleckley County Brantley County Brevard (FL) County Brooks County Butts County Camden County Carroll County Carrollton City Cartersville County Charlton County Cherokee County Clarke County Clayton County Coastal Plain Head Start Cobb County Coffee County Colquitt County Columbia County Cook County Coweta County Crisp County Cumberland (NC) County Dalton County Dawson County Decatur City Decatur County DeKalb County Dooly County Dougherty County Douglas County Dublin City Duval (FL) County Echols County Effingham County Evans County Favette County Florida State University - College of Law Forsyth County Fulton County Gadsden (FL) County Glynn County Griffin-Spalding County Gwinnett County Hall County Hamilton County Hampton (VA) County Harris County Henry County Houston County Indian River (FL) County Irwin County Jasper County Jeff Davis County Jefferson County John Marshall Law School Lamar County Lanier County Headstart Lanier County Lee County Lee (FL) County Liberty County Lowndes County Macon County Marietta City McDuffie County McIntosh County Mercer University - School of Law

Mitchell County Mobile (AL) County Muscogee County Newport News (VA) County Newton County Okeechobee (FL) County Paulding County Pelham City Pierce County Pike County Polk School District Professional Association of Georgia Educators Pulaski County Putnam County Randolph County Richmond County Rockdale County Savannah-Chatham County Smiling Faces Daycare Sumter County Telfair County Thomas County Thomasville City Tift County Trinity Christian School Troup County Turner County Valdosta City Valdosta State University Valdosta Technical College Valwood School Vidalia City Virginia Beach (VA) City Volusia (FL) County Walton County Ware County Ware Magnet School Wavne County Westside School Williamsburg-James (VA) City Windsor Academy Worth County Health Care/Social Service Agencies: Boy Scouts of America Brian Center Nursing Home Coastal Academy Psychoeducational Program Dorminy Medical Center Gambro Healthcare Georgia Correctional Healthcare - MCG

Georgia Pines Community Service Board Global Rehabilitation Services Habitat for Humanity Harrell Learning Center Dr. Perry Hight Integra Rehabilitation, Inc. Med-O-Lark Camp Okefenokee Area Council Phoenix House Foundation Safe Horizon Satilla Community Service Board South Georgia Medical Center Government Agencies: Air Force ROTC City of Albany City of Valdosta - Parks & Recreation Cobb County Department of Public Safety FL Auditor General Florida Highway Patrol Gainesville Police Department Georgia Department of Audits - Education Georgia Department of Corrections Georgia Environmental Protection Division-DNR Governor's Intern Program Hands On Atlanta Internal Revenue Service

Jacksonville Chamber of Commerce Lowndes County DFCS Montgomery Police Department Peace Corps Social Security Administration St. Petersburg Police Department Tallahassee Police Department U.S. Air Force Health Professions U.S. Air Force Recruiting Squadron U.S. Army U.S. Navy Officer Programs U.S. Secret Service United States Office of Inspector General United States Marine Corps Businesses: ABC Bancorp Adidas ADT Security Services Advanced Business Systems Alexander & Vann, LLP ALFA Allison Associates Allstate Insurance Company Alluvion Staffing Inc. American Express Company, Inc. American Express Financial Advisors American General Financial Amoco Fabrics Apex Supply Company Applied Industrial Technologies Becker Conviser Belk Stores Beneficial Corporation/Household Branch Banking and Trust Company Cady Bag Industries CBS Atlanta Chubb Group of Insurance Clements, Purvis, & Stewart Coca-Cola Colorwise, Inc. Comcast Cable Communications Cone Financial Group Consolidated Electrical Distributors Convergys Creative Design Dahar Chemical Company Delta Airlines Inc. Designtype Dixon Milbrands, Inc. Draffin & Tucker, CPA Durango Paper Company Edward Jones Investments Farm Bureau Insurance Company Fastenal Company Ferguson Enterprises, Inc. Gaylord Entertainment GEICO Georgia Pacific Corp. Gerald Herring & Co. H.H. Burnet & Company, PC Hawks Heidelberg USA Hiring Partners Holland, Shipes, Vann, CPA's Howard Industries, Inc. Image Link IMN Internal Data Resources Invesearch Jekyll Island Club Hotel John Wieland Homes Ketchum Kids/Lady Footlocker, Footlocker Lanigan & Associates, P.C. Law Offices of Attorney Services Letica Corporation

Lewis & Raulerson, Inc. Maax Southeast Mactavish Furniture Marcraft, Inc. Marketing Endeavors Marshalls Mary Kay Cosmetics Mattress Expo Mauldin & Jenkins McCall, Finney & Phillips, PC Meldisco/Footstar - KMart Shoes Merck & Co., Inc. Microsoft Corporation Morton Building Sales Nabisco NAPA Distribution Network Communications Nike Norrell Northwestern Mutual Financial Network Onsite Companies, Inc. OSMOSE PAB Bankshares, Inc. Paces Personnel, Inc. Pam Jenkins, CPA Paramount Staffing PCC Airfoils Pfizer, Inc. Phoenix Loss Prevention Piedmont Investment Plaid Enterprises Prime Staffing Primerica Financial Publicolor Purafil, Inc Raleigh Financial Institution Regions Bank Right Choice Staffing Services Ryan & Company S.P. Richards Company Savannah Morning News Sealind & Associates Corp. Sherwin Williams Company Sony Southern Nuclear Plant Southern States Cooperative SouthTrust Bank Sprint PCS Starmark International, Inc. State Farm Insurance Steak-N- Shake SunTrust Bank Superior Insurance Group Target Distribution Company The Alisias Group The I.T. Connection. Inc The Marketing Group The News & Observer The Zimmerman Agency Thrashers Tiftarea Shopper Transportation Group TruGreen ChemLawn Turner Field UGA Field Services United Parcel Service Vector Marketing Corp. Wachovia Corporation Waffle House Walgreens Wal-Mart Distribution Center Wells Fargo Financial Wild Adventures Theme Park WIBF-TV WRDW-TV WTXL WXIA-TV

SOURCE: Valdosta State University Office of Career Services, 2002.

| Title | | |
|------------|--|--|
| Department | | |

Directions: Please complete the evaluation form and return it to the Office of Institutional Research and Policy Analysis. Rate each Fact Sheet (page) for its usefulness for your work and whether you feel the information should be included in future Fact Books. Place a check in the appropriate box. Include in

| Books. Place a check in the appropriate box. | Useful | | | Include in Future Fact Books | | |
|--|--------|---------------|-----|---------------------------------|----|-------------|
| | Very | Some- what | Not | Yes | No | Not Sure |
| General Information | | | | | | |
| History of Valdosta State University | 🗖 | | | | | |
| Accreditations and Memberships | 🗖 | | | | | |
| Campus Description | 🗖 | | | | | |
| Campus Map | 🗖 | | | | | |
| University System Institutions | | | | | | |
| Board of Regents | | | | | | |
| Organization Chart for Office of President | | | | | | |
| Organization Chart for Office of Vice President for Academic Affairs | | | | | | |
| Organization Chart for Office of Vice President for Student Affairs | | | | | | |
| Organization Chart for Office of Vice President for Business & Finance | | | | | | |
| Valdosta State University Facilities | | | | | ū | |
| Student Information | | | | | | |
| Profile of Student Body | 🗅 | | | | | |
| Distribution of Students | | | | | | |
| School Enrollment By Semester | | | ū | | | |
| Full-time & Part-time Enrollment by School | | | | | | |
| Full-time & Part-time Enrollment by Class | | | | | | |
| | | | | | | |
| Scholastic Aptitude Test Scores | | | | | | |
| Grade Point Averages | | | | _ | _ | _ |
| Headcount & Equivalent Full-time Enrollment | | | | | | |
| Transfer Students | | | | | | |
| Enrollment by State of Residence | | | | | | |
| Enrollment by Georgia Counties | 🖵 | | | | | |
| One Year Retention Rates, Full-time First-time Entering Students | | _ | _ | _ | _ | _ |
| Fall Term to Fall Term | | | | | | |
| Graduation Rates | | | | | | |
| Student Financial Aid | | | | | | |
| Admissions Application Statistics | | | | | | |
| Continuing Education Programs | 🗖 | | | | | |
| Off-Campus Programs | 🗖 | | | | | |
| Degrees Conferred | 🗖 | | | | | |
| Academic Information | | | | | | |
| Credit Hour Production & Faculty Positions Earned | | | | | | |
| | | | | | | |
| By School & Department Detailed Credit Hour Production & Faculty Positions Earned | 🖵 | | | | | |
| | | | | | | |
| By School & Department | | | | | | |
| Degrees Conferred | | | | | | |
| Academic Majors Offered | | | | | | |
| Degrees Conferred By School | | | | | | |
| Library Acquisitions | | | | | | |
| Library Collections | | | | | | |
| Computer Facilities | 🖸 | | | | | |

| | Useful | | | Include in Future Fact Books | | |
|---|--------|---------------|-----|---------------------------------|----|-------------|
| | Very | Some- what | Not | Yes | No | Not Sure |
| Faculty Information | | | | | | |
| Faculty Profile by Rank | 🗅 | | | | | |
| Faculty Profile by Gender and Race | | | | | | |
| Faculty Profile by Tenure Status | 🗅 | | | | | |
| Full-time Employees by Occupational Class | 🗅 | | | | | |
| Financial Information | | | | | | |
| Distribution of Educational & General Revenue By Source | 🗖 | | | | | |
| Educational & General Budget Expenditures | | | | | | |
| Distribution of Educational and General Expenditures | | | | | | |
| By Function | 🗖 | | | | | |
| Total Educational & General Expenditures Per EFT | 🗖 | | | | | |
| Student Activities Revenue By Source | 🗖 | | | | | |
| Student Activities Expenditures by Function | 🗅 | | | | | |
| Research | | | | | | |
| Summary of Grants, Contracts, and Gifts | 🗅 | | | | | |
| Alumni Affairs | | | | | | |
| VSU Alumni By Georgia Counties | 🗖 | | | | | |
| VSU Alumni By States | | | | | | |
| Student Services | | | | | | |
| Description of Services | 🗅 | | | | | |
| General Student Interest Organizations | 🗖 | | | | | |
| National Honorary Fraternities and Societies | 🗖 | | | | | |
| Residence Hall Occupancy Rates | 🗅 | | | | | |
| Career Services | 🗅 | | | | | |
| | | | | | | |

What other Fact Book information would be useful for your work or planning needs?

Other Comments?

Date Completed Evaluation Form: Month:_____ Year:_____